ANNUAL REPORT

under N.C.T.S. Regulation no. 5/2018 for the financial year 2023

Date of the report: 29.04.2024

Denomination IAR S.A.

Registered Office: No. 34, Herman OBERTH Street, Ghimbav city, Brasov county

Telephone/ fax number: 0268-475107; 0268-476981

Sole Registration Code with the Trade Registry: 1132930 Serial number in the Trade Registry: J08/IV/21.01.1991.

Regulated market where the issued securities are traded: The Bucharest Stock Exchange, the

Equities Sector - Standard Class actions

Subscribed and paid capital: 47,197,132. 50 RON

The main characteristics of the securities issued by the company: 18,878,853 nominal shares,

dematerialized, having a nominal value of 2.50 lei each.

1. ANALYSIS OF IAR S.A.'S ACTIVITY

1.1.a. The core activity of the company

The main activity carried out by the company is the one set out in Class 3030 - "Manufacturing of aircraft and spaceships", which belongs to Group 303 - "Manufacturing of aircraft and spaceships", division 30 - "Manufacturing of other means of transport"

The object of activity (both the primary and the secondary), stipulated in the Constitutive Act of IAR S.A., consists of activities defined and codified in accordance with the Classification of Activities of the National Economy - NACE, as updated by Order No. 337 /20.04.2007, issued by the President of the National Institute of Statistics.

- **1.1.b.** IAR S.A. was founded on 28.01.1991 by the reorganization of the Aeronautics Manufacturing Enterprise Ghimbay, the legal basis for constitution being the G.D. 1200/1990.
- **1.1.c.** Mergers or significant reorganization during the financial year 2023 not applicable.
- **1.1.d.** Purchases or disposals of assets

In 2023, IAR S.A.did not alienate share capital.

During the year under review, the company made a series of upgradings of its production facilities, purchases of machine-tools, production accessories, small equipment and IT products, amounting 10,126,000 lei. This value contains payments made for the upgrade works of the procution facilities, purchase of machine-tools and equipment.

Such acquisitions are set out in section 2.1.

1.1.e. The economic and financial results registered by the company at the end of 2023 show that IAR S.A. registered profit incurred both by its operational activity (labour) and by its overall activity, the company continuing to be a profitable company.

1.1.1. Items of general evaluation

At the end of 2023, the major financial indicators registered by IAR S.A. are as follows:

FINANCIAL INDICATOR	IEB FORECASTS 2023 (lei)	ACHIEVED 2023 (lei)
1. Net turnover	365,967,000	427,484,707
2. Sold output	295,143,000	371,975,817
3. Total revenues, of which:	391,667,000	450,700,599
- operating revenue	387,667,000	440,803,825
- financial revenue	4,000,000	9,896,774
4. Total expenses, of which:	375,667,000	415,583,066
- operating expenses	370,567,000	411,299,710
- financial expenses	5,100,000	4,283,356
of which: interests	3,500,000	566,897
5. Gross profit	16,000,000	35,117,533
6. Net profit	13,440,000	24,069,830

About the quality management system (QMS) implemented in IAR S.A., we state the following:

- the quality management system implemented at IAR S.A., is certified by AEROQ Bucharest both in accordance with SR EN 9001 (certificate no. 007 originally issued in 1997 and renewed every 3 years with yearly surveillance audits, the latest re-certification given on 14.05.2021 expiring on the 13.05.2024) and according to SR EN 9100 (certificate no. 004A- originally issued in 2008 and renewed every three years with annual surveillance, the last recertification on 14.05.2021, expiring on 13.05.2024).
- IAR S.A. is authorized by the Romanian Civil Aeronautical Authority, both as an organization of production under EASA PART 21G (Certificate RO.21G.0006, originally issued in 2009, with unlimited validity and annual surveillance, current issue 30.08, 2021) and as a maintenance organization under the EASA PART 145 (Certificate RO.145.009 / 2009 originally issued in 2009, with unlimited validity and annual surveillance, current issue 21.10.2020)
- The company is certified by Airbus Helicopters Romania SA as a supplier for the military products namely for maintenance works on the airframes of Puma and Alouette III helicopters, PUMA helicopter equipment maintenance, manufacturing of spare parts for Puma and Alouette III helicopters, laboratory testing, metrology, and for manufacturing of spare parts and subassemblies for Airbus Helicopters, former Eurocopter SAS (initially Certified in 2010 and renewed annually).
- IAR SA is certified by the military body within the Ministry of National Defense of Romania-OMCAS in accordance with the requirements of NATO-AQAP2110 for the design of aircraft, systems and equipment for aviation, upgrade of aeronautical products, aircraft production, spare parts for aircraft, checks, testing, maintenance and repair of aeronautical products (Certificate no. 11 originally issued in 2012, renewed on 19.08.2022, valid until 18.08.2024).
- IAR SA IAR S.A. is certified by the National Military Aeronautical Authority as a design organisation in accordance with RMAR PART 21J (Certificate RO.AAMN.21J.00003, issued on 07.04.2023 at edition no.1, with unlimited validity and annual surveillance).

1.1.2. Technical level assessment of IAR S.A.

1.1.2.1. The main products manufactured and services provided

The products and services offer of the company may be structured as it follows:

- **IAR 330L Puma helicopters** (SNIAS AEROSPACE license, currently Airbus Helicopter): preowned and related services (manufacturing of spare parts, maintenance, repairs, upgrades, training pilots and technicians, technical assistance);
- IAR 330L Puma SOCAT, SOCAT NATO and NAVAL- Search and Rescue helicopters: 330 L Puma helicopter upgrade with an advanced system of avionics and weaponry SOCAT, SOCAT NATO and NAVAL Search and Rescue;
- **330 PUMA SM helicopters:** upgrade of the 330 Puma helicopter with Makila 1A1 engines, 4-axis autopilot, new avionics integrated system, monitoring system of the operating parameters of the engine, etc.
- IAR 316 B Alouette III helicopters (SNIAS AEROSPACE license, currently Airbus Helicopters): second hand and related services (manufacturing of spare parts, maintenance, repairs, overhauls, upgrades, training pilots and technicians, technical assistance, etc)

The dynamics of the products' offer is a consequence of the following actions:

- progress in recent years, of the following upgrade programs:
 - IAR 330L Puma helicopter upgrade with SOCAT, NATO and NAVAL systems;
 - SA/IAR 330 Puma helicopter upgrade to the SA 330 SM version;
 - IAR 330 L Puma Search&Rescue version upgrade.

1.1.2.2. Sales Markets

a. Current markets

The national market (Romania)

The main local customers of the company's products are:

- The Components of the National System of Defence, Public Order and National Security: the Ministry of National Defense, the Romanian Intelligence Service, the Ministry of Interior
- Airbus Helicopter Romania S.A. (former Eurocopter Romania S.A.)

For the above-mentioned, IAR S.A. runs maintenance, repair and overhaul services for 316B Alouette III and IAR IAR 330 Puma helicopter fleets held by local beneficiaries, as well as upgrade services, according to requirements of their beneficiaries.

IAR SA cooperates with the joint venture company Airbus Helicopters Romania S.A.(former Eurocopter Romania S.A.), by providing maintenance and repair services for helicopter parts, as well as providing spare parts for the SA 316B Alouette III and SA 330 Puma helicopters for own use.

For the Components of the National System of Defense, Public Order and National Security, framework agreements and contracts for the provision of services, signed in previous years, were developed and finalized in 2023, contracts which had as their object:

- the supply of major aggregates, equipment and spare parts in order to ensure logistical support during the life cycle of the military helicopters type IAR 330 Puma and for the military training and school helicopters type IAR316B Alouette;
- provides repair and maintenance services for IAR330 Puma and IAR316B Alouette equipment and helicopters, as well as technical assistance works at the headquarters of the beneficiary military units.

In 2023, framework agreements and contracts were negotiated and signed, for the following years, with the following objects:

- repair services of medium and high complexity to some equipment/units/mechanical assemblies/components specific to the IAR-330 Puma L/M/S and IAR-316 B Alouette helicopters, medium complexity repairs performed under the technical assistance regime at the beneficiaries' headquarters;
- supply of spare parts, tools, devices, verifiers and ground machines as well as equipment necessary to ensure integrated logistical support during the life cycle of the IAR-330 Puma L/M/S and IAR-316 B Alouette helicopters.

Sales by product type on the local market	Percentage of total sales on the local mark			
	y. 2020	y. 2021	y. 2022	y. 2023
IAR 330 PUMA helicopters upgrade+ Overhaul, IAR				
316B helicopters Overhaul, IAR 330 and 316B Helic.	45.49%	43.91%	57.3%	51.81%
Major repair works				
Spare parts and services for helicopters	48.82%	53.59%	40.92%	45.69%
Aircraft - related miscellaneous	2.87%	0.64%	0.83%	0.08%
Non-aircraft - related miscellaneous	2.82%	1.86%	1.22%	2.42%

International market

The main external customers / markets for the company's products are:

- Pakistani Army/ Aviation (by AEROTEH SA) PAKISTAN
- Lebanese Air Force LEBANON
- AIRBUS HELICOPTERS FRANCE/GERMANY (by AIRBUS HELICOPTER ROMANIA S.A.)

For the above-mentioned, IAR S.A. runs maintenance, repairs and overhauls, spare parts supply and services for 316B Alouette III and IAR IAR 330 Puma helicopter fleets held by external beneficiaries.

In 2021, IAR SA concluded an important collaboration agreement with DGP Pakistan Army Aviaton for the capital repair of 330 PUMA SM helicopters at IAR SA and the respective support through spare parts, equipment repairs, services of 330 PUMA helicopters operated by the Pakistani partner. In 2023 the capital repair of two 330 PUMA SM helicopters was completed and delivered. Deliveries of spare parts, repairs and services contracted with the Pakistani partner were also carried out.

IAR SA provides maintenance and repair of helicopters components services, spare parts for the SA 316B Alouette III and SA 330 Puma helicopters for AIRBUS HELICOPTERS.

Sales by product type on the external market	Percentage of total sales on the external market					
	y. 2020	y. 2021	y. 2022	y. 2023		
upgraded helicopters	0.00%	0.00%	0.00%	56.78%		
spare parts and services for the helicopters	100.00%	100.00%	100.00%	43.22%		
airplanes – spare parts and repair services	0.00%	0.00%	0.00%	0.00%		

The pro-rata of each product/service of all sales in the historical period:

Sales by type of product	Percentage of total sales			
	y. 2020	y. 2021	y. 2022	y. 2023
IAR 330 PUMA and IAR 316B helicopters				
upgrade+ Overhaul, IAR 330 PUMA and IAR 316B	43.45%	43.91%	46.25%	52.86%
helicopters revisions.				
IAR 330 and 316B Helic.major repair works, spare	52.07%	53.59%	52.09%	45.16%
parts and services for helicopters	32.07%	33.39%	32.09%	43.10%
Aircraft-related miscellaneous	2.73%	0.64%	0.65%	0.07%
Non-aircraft –related miscellaneous	1.75%	1.86%	1.00%	1.91%

b. Potential markets

Potential local market

IAR SA aims to ensure service maintenance, repair and overhaul services for 316B Alouette III and IAR 330 Puma helicopter fleets held by local beneficiaries, as well as upgrade services, according to requirements of these beneficiaries.

IAR SA aims to continue in the future its cooperation with the joint venture company Airbus Helicopters Romania S.A.(former Eurocopter Romania S.A.), by providing maintenance and repair services for helicopter parts, as well as providing spare parts for the SA 316B Alouette III and SA 330 Puma helicopters.

IAR SA is also concerned with the involvement in meeting the currently existing off-set obligations and that will result following the initiation of strategic programs to equip the public institutions in Romania in the following directions:

- a) manufacturing of aircraft structures activities
- b) manufacturing activities for aircraft electrical wiring and electric panels for aircraft
- c) other aviation-profiled activities.

Potential external market

IAR SA aims to increase the volume of orders and services to support 330PUMA helicopter fleets held by various external beneficiaries.

1.1.2.3. New products in question, which will need a substantial amount of assets affected to in the financial year 2024:- not applicable

1.1.3. Evaluation of technical and material supply activity

Given that the manufacturing/repair of aircraft fully complies with both requirements on materials and on equipment used, and with the requirements under which suppliers must have specific authorization,

technical and material supply was made mainly from import, from certified suppliers.

IAR S.A. chose established, world-renowned companies as **external suppliers**, such as Airbus Helicopters, Elbit Systems, Rokwell Collins, Safran, Thales, Northrop Grumann, etc. . The products purchased from them give the guarantee of quality, reliability and safety in operation.

The main **local suppliers** are, on the one hand, those working in the field of aeronautics (Turbomecanica SA, Aeroteh SA and Aerofina SA in Bucharest, Aerostar SA Bacau, Airbus Helicopter Romania SA) and, on the other hand, suppliers of raw materials which meet the quality standards required by manufacturing licenses used by IAR S.A..

Long-lasting cooperation with local providers confer the security of contractual relationships concluded by IAR S.A. with them.

Prices are established through direct negotiations with the suppliers.

The company ensures its utilities, under contract, from Electrica S.A. Brasov Branch - electricity, Distrigaz S.A. Brasov Branch - methane gas, R.A. Olt Water Directorate Rm Valcea, S.G.A. Brasov - water.

1.1.4. Evaluation of the sales activity

1.1.4.1. The evolution of sales on the local and external markets. Perspectives

Capitalization of the company's products in 2023 was achieved both on the local market (78.77% of total sales), as well as on the external market (21.23% of total sales).

a. Export activity

Export sales actions were conducted on the following distinct relationships: Pakistani MoD, Lebanon MOD. The value of exports under the orders and contracts of 2023 amounted to 84,516.96 thousand lei. Comparing the period 2020-2023, in terms of types of product recovery, shows that no changes occurred in the exports' structure:

% of achieved annual export	upgraded helicopters	spare parts and services for helicopters	airplanes - spare parts and repairs
y. 2020	0%	100%	0%
y. 2021	0%	100%	0%
y. 2022	0%	100%	0%
y. 2023	56.78%	43.22%	0%

b. Sales on the local market

Locally there were developed and implemented in 2023 orders and contracts amounting to 313,760.20 thousand lei (VAT excluded). This value represents helicopters upgrade, product, repairs / overhauls of helicopters, spare parts, services, technical assistance and materials as follows:

- 1. the National Security System components: 275,045.78 thousand lei (VAT excluded),
- 2. various local customers: 38,714.42 thousand lei (VAT excluded).

c. Opportunities. The prospect of sales on medium and long term

- the local market

- 1 IAR SA interest in providing maintenance, repairs and overhauls for the helicopter fleets of IAR 316 Alouette III and IAR 330 L PUMA owned by internal beneficiaries, as well as works of upgrade, according to the requirements of the beneficiaries.
- 2 Continuing the collaboration with Airbus Helicopters Romania SA, by providing maintenance and repair of helicopter components, as well as the works on the spare parts manufactured by IAR SA for the helicopters SA316 B Alouette III and SA330 Puma.
- 3 Involvement of IAR SA in covering the existing offset obligations and those that will arise as a result of the initiation of the strategic programs for the endowment of public institutions in Romania, as follows:
 - **a.** manufacturing activities of aircraft frames
 - **b.** Activities of manufacturing electrical wiring and panels for aircraft
 - c. other aviation-oriented activities

- 4 Involvement of IAR SA in the future helicopter acquisition programs of the institutions within the National Defense System: The involvement of IAR SA in the multi-role helicopter program will be made in accordance with the provisions of the Definitive Cooperation Agreement signed between Airbus Helicopters and IAR SA, having as object the industrial and commercial cooperation regarding the execution of H215/H215M Helicopter Customization Works, and turning it into IAR-H215M, subassembly manufacturing and maintenance works (MRO) throughout the lifecycle of this helicopter, as well as the manufacturing of other components for the Airbus Helicopters manufacturing and distribution chain.
 - IAR SA will be the first contractor in relationship with the Romanian MOD to purchase this type of helicopter, and will be authorized by Airbus Helicopters as the IAR-H215M Helicopter Customization Center.
 - On the same model, a cooperation agreement is signed for the customization of the H145M multirole helicopter for the Ministry of Defense.
 - Negotiations to conclude the contract for the supply of two H215M helicopters to MOD were completed at the end of 2023.
- **5.** IAR SA is interested in entering a partnerships for the industrialization of any helicopter models needed by the National Defense System Forces, as well as for ensuring the maintenance, repair and overhaul of these types of helicopters, throughout their life cycle.

- the external market

- 1 IAR SA involvement in overhaul and upgrade works for 330 PUMA SM helicopter fleets operated by external beneficiaries, including ongoing support with spare parts, services and equipment repairs.
- 2 IAR S.A. plans to take over the off-set obligations relating to public procurement contracts concluded by the Romanian government bodies with foreign companies.

1.1.4.2. The competitive situation in the business environement of the IAR S.A.Company

The main competitors of the IAR S.A.Company's products are the following:

Crt	Product or group	Competitor		
no.	of products	on the local market	on the external market	
1	PUMA helicopter	Airbus Helicopters with H215, Ukraine and Russia (Aviakon and Kazan Helicopters) with Mi-8, Mi-17	Airbus Helicopters – H215/H225, Sikorsky USA – S92, UH 60L, NH Industries (European corporation) – NH 90, Kazan Russia – MI 17, MI117	
2	IAR316B helicopter (currently, IAR S.A. no longer offers newly manufactured IAR316B helicopters)	Airbus Helicopters SAS-AS 350/355, EC120, EC135/635, EC 155, Bell Helico-pter Textron – Bell427, Bell 429i, Bell430, Bell412, Bell206, Bell407, Agusta Italy – A109 Power, A119 Koala, Robinson USA – R44, R22, MDHelicopters Belgium – MD500/600	Airbus Helicopters SAS – AS 350/355, EC120, EC135/635, EC 155, Bell Helicopter Textron – Bell427, Bell 429i, Bell430, Bell412, Bell206, Bell407, Agusta Italia – A109 Power, A119 Koala, Robinson USA – R44, R22, MDHelicopters Belgium – MD500/600	

1.1.4.3 The dependence of the company on a single customer or on a group of customers

The local beneficiaries of IAR S.A.'s products and services are components of the National Defence System, Public Order and National Security (M.O.D., M.O.I. and R.I.S.).

In order to observe the conditions for maintaining the airworthiness of the helicopter fleets owned by these local customers, it is necessary to periodically perform maintenance/repair/overhaul works and services, so that the budget allocations for these institutions have a strong impact on IAR S.A..

1.1.5. Evaluation of the company's employees/ personnel aspects

1.1.5.a The number and level of training of the company's employees. The unionisation degree

In the organization structure of IAR S.A. the following can be identified:

a) the departments directly subordinated to the General Manager of IAR S.A., including the Quality Department;

- b) the Development-Production Division, which includes the design, software / calculation / certification departments and training departments/production follow-up, engineering, production facilities;
- c) the Economic and Commercial Division, which includes the economic and commercial departments.

On the 31st of December 2023, the company had the following personnel structure which does not differ substantially from the years 2021 and 2022:

- chief executive officers	2
- heads of departments	18
- upper education	105
- specialized secondary education	26
- foremen	10
- technical quality inspectors	13
- workers	194
-support workers	10
- understudies workers	3

The average age of the personnel employed in IAR S.A. at the end of 2023 was 48.78 years at company level, considering that the average age with men was of 49.01 and with women of 47.83. On the 31st of December 2023, men represented 77.17% of the total personnel, the difference being represented by women.

Of the total employees of the company, 58% are members of the Free Independent Union "ICA".

1.1.5.b Relationship between the manager and employees. Conflicting elements.

The foundation of labor relations within IAR S.A is the Collective Labor Agreement applicable at company level. Both the Management and the Executive Boards of IAR S.A. consistently showed an attitude of cooperation and understanding towards the employees of the company and, therefore, the representatives of F.I.U. "ICA". During 2023, in IAR S.A., no labor disputes or conflicting elements were recorded.

1.1.6. Evaluation of the impact of IAR S.A.'s core business on the environment in 2023

IAR SA's activity is regulated in terms of environmental protection by means of the Integrated Environmental Authorization no. BV1 of 18/07/2014 issued by the Environmental Protection Agency Brasov, revised on 24.05.2019, valid until 18.07.2024, which also includes the Water Management Authorization no. 66 of 09.06.2021 issued by the Water Management System Brasov, valid until 09.06.2026.

In these regulatory acts are set the conditions and operating parameters for existing activities, ensuring that the unit complies with the provisions concerning integrated pollution prevention and control.

Environmental protection activities during 2023 were conducted in accordance with the specific requirements of environmental legislation and requirements of three environmental permits held by IAR SA.

It should be noted that IAR S.A. has taken all necessary steps to obtain the environmental permits required by the town planning certificates related to the retrofit / upgrade / relocation works performed on the fixed assets Final Painting Workshop, Firefighting Space and Garage.

During 2023 the company monitored the quality of environmental factors: water, air, soil, in collaboration with accredited companies and laboratories: ECOSIMPLEX NOVA Bucharest for air emissions, ECOBREF Brasov for audits and specialized environmental documentation, SGA Brasov for waste water analysis, REMAT Brasov, COMPREST and SC ECO ELA IMPORT EXPORT SRL for the collection and disposal of waste resulting from the company's activity. During 2023, the minimum value of 2mg/l for ammoniacal nitrogen in treated water (effluent) was exceeded. As a result of this fact, the work for connection to the sewerage network of the Apa Brasov Company was started, and is currently underway, for which the Construction Permit is to be issued and the works completed, including the implementation of a water quality monitoring system.

During checks on the line of environmental protection and environmental law compliance made by the Environment Guard - Brasov County Commission, the Romanian Waters National Administration - Division Olt Basin and the Water Management System Brasov, it has been found that IAR SA meet their environmental obligations.

1.1.7. Evaluation of the research and development activities – the company does not carry out research and development activities, thus having no necessity in applying specific policies in this field.

IAR S.A. has a design organisation, certified in accordance with RMAR 21 J. by the National Military Aviation Authority. The design workshops provide support for production and maintenance activities and carry out helicopter modernization projects according to contractual requirements.

During 2023, IAR SA's design organization completed design activities for a new system to expand operational capabilities for IAR 330 L Puma NAVAL helicopters. The system has gone through the internal approval, certification with the National Military Aeronautical Authority and qualification procedures with the customer.

The IAR design organisation continued design activities for new product variants as required by the Air Force and the Naval Forces. The design work for these products was started at the end of 2022 and will continue during 2024-2025 with the execution design and certification/qualification activities.

The IAR design organisation continued the activities to define a new customised helicopter according to the requirements of the Naval Forces, activities that have been materialised by finalising the technical specification and contracting the product. The design work for will run for a period of 5 years and will be completed with product certification and qualification in the first half of 2029.

Independently of the activities carried out by the design organization, following the steps taken by Societatea IAR SA in 2021-2022, the "IAR TECHNOLOGY AND SCIENTIFIC PARK" project was crystallized, intended to provide innovation services, support for technological transfer and the testing of innovative technologies in the field of aviation, developed both by IAR SA, as well as by universities and innovative companies from the Regional Development Agency, Central Region and at national level. The park will provide support for the transfer of developed technologies to companies or consortia of companies that will put into production or implement the innovations and technologies on a large scale.

The project obtained with European funding has an initial eligible budget of 29,254,149.02 RON, respectively 6,000,727.99 EURO, of which 24,583,318.50 RON, respectively 5,042,628.56 EURO without VAT.

In 2023, IAR SA acquired the design services for the "IAR Science and Technology Park", financed by the Technical Assistance Operational Programme 2014-2020, Priority Axis 1 - Strengthening the capacity of beneficiaries to prepare and implement projects financed by the ERDF and dissemination of information on these funds, Specific Objective 1. 1- Strengthening the capacity of beneficiaries of projects funded by the ERDF to prepare and implement mature projects, grant contract 1.1.140/SMIS 141193 entitled "Support at the level of the Centre Region for the preparation of projects funded from the 2021-2027 programming in the field of smart specialisation, concluded between MIPE - AM POAT" and the Agency for Regional Development Centru, as beneficiary of the grant, as well as from the own resources of IAR SA Brasov.

The RDA Centru provided through the POAT programme the amount of 736,049 lei, excluding VAT, and IAR SA Brasov provided from its own funds the amount of 64,951 lei, excluding VAT, the total cost of the investment from European funds and its own resources being 801,000 lei, excluding VAT. According to the project, the amount required for the completion of the IAR Science and Technology Park is 38,196,723 lei excluding VAT (7,674,802 euro excluding VAT). In 2024, IAR will apply for calls from the RDA Centre or other AM bodies (ministries), in order to access the funds needed to implement the works, with funding rates as favourable as possible to our company, in accordance with the legal requirements.

1.1.8. Evaluation of the company's activity on risk management

By nature of the activities carried out, the company is exposed to various risks, which include: currency risk, interest rate risk, liquidity risk, credit risk.

<u>The currency risk</u>: The Company is exposed to fluctuations in the exchange rate for the cash, receivables and liabilities entered in other currencies, mainly USD and Euro.

The company, depending on its possibilities, at a certain time, using different currencies, buys the respective currencies that it needs to complete the necessary import payments from different suppliers. The risk of exchange rate changes did not have a significant impact in 2023, despite a sharp deterioration of the exchange rates RON / euro and RON / USD, thanks to an active management and monitoring of the situation. The Company did not use derivative financial instruments for protection against currency fluctuations.

<u>The interest rate risk</u>: The operating cash flows of the company are not affected by movements of the interest rate on the banking market, since currently the company uses a credit line that provides the issuance of bank guarantee letters necessary for commercial contracts and financing of production, where appropriate.

<u>The liquidity risk (cash-flow)</u>: The companys management has applied and applies a prudent liquidity risk management, pursuing continuously the maintainance of sufficient cash in order to be able to meet all due payments.

The finance facility provided by the company's credit line reduces the liquidity risk.

<u>The credit risk:</u> The company carries out commercial relations only with certified third parties, which justifies the financing on credit. The company's policy is that all customers wishing to conduct business relationships under credit conditions should be subject to verification procedures. Moreover, debt balances are permanently monitored, resulting in a negligible exposure of the company to the risk of non-receivable debts.

The management of the company, depending on the current situation on the market, made arrangements for continuation of work in terms of profitability. It has been pursuing and is further pursuing the minimization of the potential negative effects associated with the risk factors presented on the financial performance of the company.

The Company conducts business relationships only with recognised third parties.

As shown in the Internal Regulation of the Board of Directors of IAR SA, the company has established an effective framework for risk identifying, monitoring and management.

A risk management system, which is described in chapter 3 - The corporate governance statement is implemented in the company.

The Company is not subject to any patrimonial legal claims.

1.1.9. Elements of perspective on the company's activity

1.1.9.a Presentation and analysis of trends, items, events or uncertainty factors that affect or could affect the company's liquidity compared to the same period last year

IAR S.A. intends to provide maintenance, repairs and overhauls for the helicopter fleets IAR 316B Alouette III and IAR 330 PUMA owned by internal beneficiaries, as well as upgrade works according to the requirements of the beneficiaries, having concluded a series of framework agreements with the components of the national defense, public order and national security system for the period 2023-2026.

Running these agreements, in the following years the company IAR is able to load their production capacities and those of its authorized subcontractors: Turbomecanica SA Bucharest, Aerostar SA Bacau, Aerotech SA Bucharest and Aerofina SA Bucharest.

As arises from the action program which puts into practice the development strategy of the national security industry in the aeronautic field:

- IAR S.A. will be involved in the national program for the purchase of helicopters by the institutions of the National Defence System /other budgetary institutions a program for the next 10-20 years,
- The company has concluded a contract for the production of two H215 helicopters, in collaboration with AIRBUS and foreign partners, which will equip the Romanian Naval Forces and plans to develop production on this trend.
- IAR S.A.will take the necessary measures to become a national center for helicopters maintenance as per the Law 232 / 2016.

All measures contained in this program will influence positively, significantly, the dynamics of IAR S.A.on medium and long term.

In parallel, IAR S.A. is looking for orders from other aviation companies, including participation in covering their offset obligations.

However, should IAR SA become involved in the series manufacturing program of some subassemblies and electrical wiring for medium and heavy helicopters that are to be manufactured this company with established partners, the policies, strategies, activities and operations of the company will be significantly influenced.

In the future, IAR S.A. will continue to provide facilities and services for all economic agents within the Aeronautical Technology Park Brasov.

Also, IAR S.A. may initiate/participate in other programs within the Aeronautic Technology Park, in connection with starting the construction project of the International Airport Ghimbay - Brasov, such as the development of airport facilities, providing heliport services, involvement in programs for maintenance/upgrading of airplanes, assets rental.

The aim is to develop the infrastructure, to upgrade the company and to ensure the professional training of staff at levels that ensure excellence in the field of activity.

The evolution of the **current liquidity** and **immediate liquidity** indicators over the last 4 years is as follows:

Indicator	Analysed period					
	31.12.2020 31.12.2021 31.12.2022 31.12.2023					
Current liquidity indicator	3.39	2.42	1.56	1.99		
Immediate liquidity indicator	0.61	0.72	0.84	0.83		

1.1.9.b The presentation and analysis of the effects of capital expenditures, current or anticipated, on the financial statements of IAR SA compared to the same period last year – not applicable

1.1.9.c The presentation and analysis of the events, transactions, economic changes that significantly affect revenues from the core activity

Products and services that the company capitalizes both locally and for export are meant mainly for budgetary users who, basically, are part of the national systems of safety and security forces.

For this reason, the number of agreements depends heavily on the beneficiaries' needs, especially on the budgetary allocations related thereto.

Increasing the budget allocation for the Ministry of National Defence in 2024 to 2.3% of GDP could also have positive repercussions on IAR S.A., by increasing the volume of activity and, implicitly, the company's turnover/net revenue.

In addition, implementing the development strategy of the security industry will significantly affect revenues from the core activity of the company.

The conclusion of PUMA SM maintenance contracts will lead to a significant increase in export volume in the coming years.

If IAR SA becomes involved in the series manufacturing program of the helicopters that are to be purchased by Romania, the policies, strategies, activities and operations of the company will be significantly influenced.

Factors that can play a significant role in the evolution of income are also the evolution of utility and material costs and the level of inflation.

2. TANGIBLE ASSETS OF THE COMPANY IAR S.A.

2.1 The location and characteristics of the main production capacities owned by IAR S.A.

Currently, IAR S.A.'s assets are initially placed into 8 buildings, distinctively highlighted in the patrimonial registers of the company.

The stated objectives of the company regarding its products and services offered to its main customers (see the presentation at Chapter 1.1.2) lead to the achievment of extensive works of modernization of the production facilities and of their machinery / machine-tools/ equipment / test benches / verification devices, etc.

To this it is added that much of the equipment and installations currently owned by the company have an advanced degree of physical and moral wear, requiring them to be replaced with new, cutting-edge ones.

In order to accomplish these actions, the management of the company identified an investment requirement for 2023 worth 20 million lei, amount that will be affected by the value, unknown at this moment, of the investments that should be made in order to ensure the minimum conditions imposed by any future helicopter programs in which the company could be involved.

For the year 2023, the management of the company has identified a need for investments worth 20,000 million lei, financed from its own sources, embodied in:

- 1) rehabilitation/modernization works carried out on existing tangible assets:
- connecting domestic and technological water pumping station to the Braşov Water Company,
- modernizing the heat treatment of steels
- restoration of fencing (fence, lighting, surveillance)
- asphalting of the IAR premises and parking lot
- emergency lighting and fire detection system in Objective 101
- rehabilitation of Objective 2, the company's administrative building
- warehouse for ensuring the logistic flow in objective 101
- 2) purchases of equipment, production accessories, small equipment, AMCs, the most important of which are: thread rolling machine, Watkin type contour milling machine, stripping gangways, carbon fibre injection machine, electrical cable splicing machine, wiring assembly and testing equipment, fixed power supply, mobile external power supply, etc.
- 3) IT product purchases made/started/continued from 2022:
- implementation and development of an ERP enterprise resource planning system,
- action to modernize hard and soft components: multifunctional, servers, firewall, "IP telephony" solution.

The production capacities of IAR SA will undergo upgrades over the next few years through the investments to be made by ensuring the technical and technological conditions necessary both for the good development of productive activities and for the development of productive activities.

The unused assets after the reorganization of activities that occurred over time, which are not relevant to the current and medium term development of the company, are in conservation, and they will be valorised by rental or sale, as per the approvals given by competent management bodies.

2.2The degree of wear of IAR S.A.'s properties is as follows:

- the buildings and objectives in which the company currently operates have a wear rate between 10% and 35% depending on the year of their putting into service and on the upgrade works they underwent.
- fixed assets, inventory items and technological equipment used have a wear rate of between 25% and 50%, reaching in certain cases a higher level as well;
- the wear rate is between 30% and 60% on the production buildings and other objectives in the construction category (buildings, roads and platforms) currently in conservation;
- external networks of heating, water/sewage, have a wear rate between 0% (the water and gas network) and 25% (the others).

2.3 Issues of ownership of tangible assets owned by IAR S.A. - not applicable

3. The corporate governance statement

3.1. The statement of compliance with the Corporate Governance Code of BSE

The Statement of compliance of IAR SA in 2023 to the provisions of the Code of Corporate Governance of BSE is presented below:

The provisions of the Code of Corporate Governance	Complies	Does not, or only partially complies	Reason of the non-compliance
A1 - All companies must have an internal regulation of the Board which includes terms of reference/responsibilities of the Board and the key functions of the management of the company, which applies, inter alia, the General Principles from Section A.	Х		
A2 - The provisions for managing conflicts of interest shall be included in the Board's Regulation. However, the Board members must notify the Board on any conflicts of interest that have arisen or may arise and refrain from participating in discussions (including by no show, unless that no show would prevent the formation of the quorum) and from the vote for adopting a decision on the matter which is the reason of the conflict of interest.	X		
A3 - The Board of Directors or the Supervisory Board must be composed of at least five members.	X		
A4 - The majority of the Board of Directors' members must have no executive function. At least one member of the Board of Directors or of the Supervisory Board must be independent in the case of companies in the Standard Category. For the companies in the Premium Category, no less than two non-executive members of the Board of Directors or of the Supervisory Board must be independent. Each independent member of the Board of Directors or of the Supervisory Board, as appropriate, must submit a declaration at the time of his nomination for election or re-election and when there is any change in his status, indicating the elements on which it is considered that it is independent in terms of its character and judgment and based on the following criteria: A.4.1. he/she is not a General Manager/chief executive of the company or of a company controlled by it and has not held such a function in the last five (5) years; A.4.2. he/she is not an employee of the company or of a company controlled by it and has not held such a position in the last five (5) years; A.4.3. he/she does not receive and did not receive additional remuneration or other benefits from the company or companies controlled by it, in addition to those appertaining to a non-executive manager; A.4.4. he/she is or was not an employee or has or had during the previous year a contractual relationship with a significant shareholder of the company, a shareholder who controls more than 10% of the voting rights, or with a company controlled by him/her; A.4.5. he/she does not have and did not have in the previous year a business or a professional relationship	X		

		T	
directly or as a customer, partner, shareholder, member			
of the Board/Manager, general manager/chief executive			
or employee of a company if, by its significant			
character, this relationship may affect its objectivity;			
A.4.6. he/she is not and has not been in the last three years the			
internal or external auditor or associate partner or employee of the			
current external financial auditor or of the internal auditor of the			
company or of a company controlled by him/her;			
A.4.7. he/she is not a general manager/chief executive of			
another company where another general manager/chief			
executive of the company is a non-executive manager;			
A.4.8. he/she hasn't been the company's non-executive			
manager for more than twelve years;			
A.4.9. he/she does not have family connections with a person in			
the cases referred to in paragraphs A.4.1. and A.4.4.			
A 5 - Other commitments and permanent professional	X		
obligations relating to a member of the Board, including			
executive and non-executive positions in the Board of			
some companies and non-profit institutions, must be			
disclosed to shareholders and potential investors before			
his/her nomination and during his/her mandate.			
A 6 Any member of the Board must provide information on	X		
any relation to a shareholder who holds directly or indirectly	71		
shares representing more than 5% of all voting rights. This			
obligation extends to any relationship which may affect the			
member's position on issues decided by Board.			
-			
A 7 - The company must appoint a secretary of the	X		
Board responsible for supporting the work of the Board.			
A 8 - The corporate governance statement will inform you if	X		
there was an evaluation of the Board under the President or the			
nomination committee and, if so, it will summarize the key			
measures and changes resulting from it. The company must			
have a policy / guide on the assessment of the Board including			
the purpose, criteria and frequency of the evaluation process.			
A 9 - The corporate governance statement must contain	X		
information regarding the number of Board meetings			
and committees over the past year, the participation of			
managers (in person and in absentia) and a report of the			
Board and committees on their activities.			
A 10 - The corporate governance statement must include	X		
information on the exact number of independent members			
of the Board of Directors or of the Supervisory Board.			
A 11 - The Premium Category companies Board should		X	Not applicable.
establish a nomination committee consisting of non-		Λ	Tiot applicable.
executive members, who will lead the nominations			
· ·			
procedure of new members of the Board and make			
recommendations to the Board. Most members of the			
nomination committee must be independent.			
B 1 - The Board must establish an Audit Committee in	X		
which at least one member must be an independent			
non-executive manager. Most members, including the			
chairman, must have shown to have adequate			
· · · · · · · · · · · · · · · · · · ·			·

qualifications relevant to the functions and		
responsibilities of the committee. At least one		
member of the Audit Committee must have		
accounting or auditing experience proven and		
appropriate. For companies in the Premium Category,		
the Audit Committee must be composed of at least		
three members and the majority of the Audit		
Committee members must be independent.		
B 2 - The chairman of the Audit Committee must be an	X	
independent non-executive member.	A	
B 3 - Among its responsibilities, the Audit	Х	
Committee must conduct an annual evaluation of the	Λ	
internal control system.		
B 4 - The assessment must consider the effectiveness	X	
and scope of the internal audit function, the adequacy of		
the reports on the risk and internal control management		
submitted by the Audit Committee of the Board, the		
timeliness and effectiveness by which the executive		
management resolves the deficiencies or weaknesses		
identified during the domestic inspection and		
presentation of relevant reports to the Board.		
B 5 - The Audit Committee must assess conflicts of	X	
interest in connection with the transactions of the		
company and its subsidiaries with the related parties.		
B 6 - The Audit Committee must assess the effectiveness of	X	
the internal control and of the risk management system.		
B 7 - The Audit Committee must monitor the	X	
application of legal standards and generally accepted		
internal audit standards. The Audit Committee must		
receive and assess reports of the internal audit team.		
B 8 - Whenever the Code mentions reports or analyzes	X	
initiated by the Audit Committee, these must be		
followed by periodic reports (at least annually) or adhoc		
that must be submitted later to the Board		
B 9 - No shareholder may be given preferential treatment in	X	
relation to other shareholders and their affiliates.	**	
B 10 - The Board must adopt a policy to ensure that any	X	<u> </u>
transaction of the company with any of the companies with	Δ.	
which it has close relations whose value is equal to or greater		
than 5% of the net assets of the company (according to the		
latest financial report) is approved by the Board following a		
binding opinion of the audit committee of the Board and		
disclosed correctly to shareholders and potential investors, to		
the extent that these transactions fall within the category of		
events which are subject to reporting requirements.	_	
B 11 - Internal audits must be conducted by a separate	X	
structural division (internal auditing) of the company or		
by hiring an independent third party entity.		
B 12 - In order to ensure the fulfillment of the main	X	
functions of the internal audit department, it should report		
functionally to the Board through the audit committee. For		
administrative purposes and within the obligations of		

		I	
the management to monitor and reduce risks, it must			
report directly to the general manager.			
C 1 - The company must publish on its website the	X		
remuneration policy and include a statement in the annual			
report on the implementation of the remuneration policy			
during the annual period under analysis. The remuneration			
policy must be formulated so as to allow shareholders to			
÷			
understand the principles and arguments underlying the			
remuneration of the Board, the General Manager and the			
Executive Board in the dualistic system. It should describe the			
running of the process and the decision making process			
regarding remuneration, detailing components of the			
remuneration of the executive management (such as salary,			
annual bonus, long-term incentives linked to shareholder			
value, benefits in kind, pension and others) and describe			
purpose, principles and assumptions underlying each			
component (including the general performance criteria related			
to all forms of variable remuneration). In addition, the			
remuneration policy should specify the length of the Executive			
Manager's contract, the period of notice stipulated in the			
contract, and any compensation for unjust dismissal.			
The report on remuneration must present the			
±			
implementation of the remuneration policy for the			
individuals identified in the remuneration policy during			
the annual period under analysis. Any significant change			
occurred in the remuneration policy must be timely			
published on the website of the company.			
D 1 - The company must set up an Investor Relations	X		
service - indicating to the public the individual / individuals			
in charge or the organization unit. In addition to the			
information required by the law, the company must			
include on its website a section dedicated to Investor			
Relations, both in Romanian and in English, with all			
relevant information of interest to investors, including:	X		
D 1.1 - The main corporate regulations: the constitutive			
act, the procedures for shareholders assemblies;	X		
D 1.2 - The professional resumes of the company's	A		
management members, other professional commitments			
<u> </u>	37		
of the Board members, including executive and non-	X		
executive positions in the boards of directors of			
companies or non-profit institutions;			
D 1.3 - The current reports and periodic reports (quarterly,	X		
half-yearly and yearly) - at least those specified in paragraph			
D.8 - including current reports with detailed information on			
non-compliance with this Code;			
D 1.4 - Information on shareholders assemblies: the			
agenda and the information materials that support the			
nominations for election to the Board, together with	X		
their professional resumes; the shareholders questions			
about items on the agenda and responses of the			
company, including decisions taken;			
D 1.5 - Information on corporate events such as			
The state of the s		1	l

		ı	I
payment of dividends and other distributions to			
shareholders, or other events that lead to the acquisition	X		
or the limitation of rights of a shareholder, including the			
deadlines and principles for such operations. The			
information will be published within a period which	X		
allows investors to take investment decisions;	71		
· ·			
D 1.6 - The name and contact details of the person who			
can provide, upon request, relevant information;	X		
D 1.7 - The company presentation (eg. the presentations			
for investors, the quarterly results presentations etc.), the			
financial statements (quarterly, half-yearly, yearly),			
audit reports and annual reports.			
•			
D 2 - The company will have an annual dividend	X		
distribution policy or other benefits for shareholders,			
proposed by the General Manager or by the Executive			
Board and adopted by the Board, as a set of guidelines			
that the company intends to follow on the distribution of			
net profits. The annual dividend distribution policy to			
shareholders will be published on the website of the			
_			
Company. D.2. The company will edent a policy recording femorate			
D 3 - The company will adopt a policy regarding forecasts,	X		
whether they are made public or not. The forecasts refer to			
quantified findings studies aimed at determining the			
overall impact of a number of factors relating to a future			
period (so called hypotheses): by its nature, this project			
has a high level of uncertainty, actual results may differ			
significantly from forecasts initially presented. The			
policy on expectations will determine the frequency and			
content of the period covered by the forecast. If			
published, the forecasts can only be included in the			
annual, half-yearly or quarterly reports. The policy on			
forecasts will be published on the website of the			
company.			
D 4 - The general assemblies of shareholders' rules	X		
should not limit the participation of shareholders in			
general meetings and the exercise of their rights. The			
changes in the rules come into force at the earliest,			
starting with the next GSM.			
D 5 - The external auditors will attend the general meeting of	X		
shareholders when their reports are presented in such meetings.			
D 6 - The board will present to the annual general meeting of	X		
shareholders a brief assessment of internal control systems			
and management of significant risks and opinions on issues			
subject to the decision of the general meeting.			
D 7 - Any specialist, consultant, expert or financial	X		
analyst may attend the shareholders' meeting based on a			
prior invitation from the Board. Accredited journalists			
may also participate in the general meeting of			
shareholders, unless the Chairman of the Board shall			
decide the contrary.			
D 8 - The quarterly and half-yearly financial reports will	X		
include information both in Romanian and in English on	Λ		
merade information both in Komanian and in English on		<u> </u>	

the key factors that influence changes in the level of sales, the operational profit, the net profit and other financial indicators relevant both from one quarter to		
another, and from a year to another.		
D9 - A company will organize at least two meetings/conference calls with analysts and investors every year. The information presented on these occasions will be published in the investor relations section on the website of the company at the time of meetings/conference calls.	х	
D 10 - If a company supports various forms of artistic and cultural expression, sporting, educational or scientific activities and considers their impact on the innovative nature and competitiveness of the company are part of the mission and its development strategy, it will publish the policy on its work in this area.		Not applicable

3.2. Information on the membership, responsibilities and activities of the Board and of the committees

3.2.1. The Board of Directors of IAR S.A. consists of 5 members.

a. Membership, qualifications and experience

Crt.	Name and Surname	Position in the IAR	Qualification	The period of the
no.		SA Company	Qualification	mandate for 2023
1	Ruxandra-Rodica ANGHEL	Chairwoman of the Board	engineer	28.12.2022-01.07.2023
2	Horațiu-Cătălin BARBU	Chairman of the Board	engineer	02.07.2023-04.04.2024
3	Haralambie VOICILAȘ	Administrator	lawer	28.12.2022-28.02.2023
4	Cristian MĂRIȘTEANU	Administrator	engineer	28.12.2022-04.04.2024
5	Mihai Aurel DONŢU	Administrator	economist	28.12.2022-04.04.2024
6	Liviu COCOŞ	Administrator	engineer	28.12.2022-04.04.2024
			juridical	02.07.2023-10.07.2023
7 Lucian-Ioan RUS	Lucian-Ioan RUS	Administrator	studies	și
			Studies	03.11.2023-04.04.2024

None of the above nominees: has any agreement, understanding or connection with others, under which he/she has been appointed as manager of IAR S.A.; he/she did not enter into any transaction with IAR S.A.; he/she did not participate in the share capital of IAR S.A..

b. The professional experience of IAR S.A. Board members

1. Starting with 2011, Ms. Ruxandra-Rodica ANGHEl, temporary non-executive member of the Board of Directors of IAR SA until the date of 01.07.2023, held the following management positions:

PERIOD	COMPANY/ POSITION
12.2017-06.2021 & 02.2022-02.2023	IAR SA - Interim non-executive member of the Board of Directors
2013 – 06.2023	Ministry of Economy, Entrepreneurship and Tourism - Director of the
	Defense Industry Department
2011 - 2012	SC Vel Service SA Bucharest - Technical Director

Ms. Ruxandra-Rodica Anghel has the following training and professional experience:

- long-term studies: graduate of the Polytechnics Institute Bucharest / Faculty of Metalurgy licence 1988
- short-term studies:
 - \circ post-graduate course in public institutions management, Academy of Economy Studies, Bucharest 2007-2008

- O post-graduate course in sustainable professional training and development in the field of critical infrastructure protection management, Academy of Land Forces Nicolae Bălcescu Sibiu, 2007
- O numerous short-term studies in the field of management and communication
- <u>experience</u>: as of 1998 Ms. Rodica Ruxandra Anghel has held various top-management positions.
- 2. Since 2006 Mr. Horaţiu Cătălin BARBU, interim non-executive and independent administrator of IAR SA chairman of the board since 02.07.2023, has held the following management / leadership positions:

PERIOD COMPANY / POSITION OCCUPIED 10.2021 – 02.2022 & 07.2023-04.2024 IAR SA-Interim non-executive member of the Board of Directors 2006 - 2014 Defence Ministry-Head of Resources and Informational Flow Office

Mr. Horatiu Cătălin BARBU has the following training and professional experience:

- Long-term studies:
 - O Polytechnic University of Bucharest, Faculty of Electrical Engineering 1996-1998 (license)
 - "Leontin Sălăjan" Brasov military school for active artillery and anti-aircraft missile officers 1984-1987
- Various short-term studies / trainings / certifications
- **3.** Since 2016 Mr. Mihai Aurel DONTU, interim non-executive and independent administrator of IAR SA, has held the following management / leadership positions:

PERIOD	COMPANY / POSITION OCCUPIED
02.2020-06.2021 și 10.2021-04.2024	IAR SA – Interim non-executive member of the Board of Directors
2016 – 2023	SC DONAD TURISM SRL –GENERAL DIRECTOR
2023 – 2024	SC CONSOFT TURISM SRL –GENERAL DIRECTOR

Mr. Mihai Aurel DONTU has the following training and professional experience:

- <u>Long-term studies</u>: The Academy of Economic Studies, Accounting Management Faculty –1992-1996
- Short-term studies:
 - O In-depth studies: Local Public Administration in the European Integration Process, Lucian Blaga University in Sibiu 2006-2007
- Various short-term studies / trainings / certifications
- **4.** Since 2017 Mr. Liviu COCOŞ, interim non-executive and independent administrator of IAR SA, has held the following management / leadership positions:

PERIOD	COMPANY / POSITION OCCUPIED
10.2021 - 04.2024	IAR SA – Interim non-executive member of the Board of Directors
10.2017 - 01.2021	SC LACOLI PRODIMPEX SRL – TOURISM MANAGER
10.2019 – present day	SC OVIVET DISTRIBUTIE SRL - DIRECTOR (until May 2022) and
	ADMINISTRATOR (between June 2022 and the present day)
10.2020 – present day	SC CL SOUND CONSTRUCT SRL - DIRECTOR (until May 2022) and
	ADMINISTRATOR (between June 2022 and the present day)
04.2021 - 05.2022	SC METROM INDUSTRIAL PARC SA – ADMINISTRATOR
05.2022 – present day	SC METROM INDUSTRIAL PARC SA – GENERAL DIRECTOR
14 T11 COCCOCI 1	

Mr. Liviu COCOS has the following training and professional experience:

- Long-term studies:
 - O Bioterra University of Bucharest, Faculty of Agrotourism Engineering and Management 1993-1998
 - O Bioterra University of Bucharest 2005-2007 Master of Management and Legislation
- Various short-term studies / trainings / certifications
- **5.** Since 2017 Mr. Cristian MĂRIȘTEANU, interim non-executive administrator of IAR SA, has held the following management / leadership positions:

PERIOD	COMPANY / POSITION OCCUPIED		
12.2022 - 04.2024	IAR SA – Interim non-executive member of the Board of Directors		

08.2023-present day	Ministry of Environment, Water and Forests - General Director - Directorate
	General National Recovery and Resilience Plan
05.2023 - 08.2023	Ministry of Investment and European Projects – Director-Programming Directorate,
	Directorate-General for Recovery and Resilience Mechanism Management
08.2021 - 05.2023	Ministry of Energy -Director-Directorate of European Funds, Directorate General
	for State Aid and European Funds
11.2019 - 07.2021	Ministry of European Funds – General Director - Directorate General European
	Programmes Large Infrastructure
10.2017 – 11.2019	Ministry of European Funds – Deputy Director

Mr. Cristian MĂRIȘTEANU has the following professional training:

- Long-term studies:
 - O Christian University Dimitrie Cantemir Bucharest Faculty of Political Sciences 1998-2002
 - O Spiru Haret Bucharest, Finance-Banks Faculty 2009-2012
 - O Spiru Haret Bucharest, Finance-Banks Faculty master 2013-2015
 - O Bucharest University Post university studies 2002-2003

6. Mr. Haralambie VOICILAŞ, independent and non-executive member of the Board of IAR SA, until the date of 28.03.2023, has the following professional experience:

PERIOD	COMPANY / POSITION OCCUPIED		
12.2022 - 02.2023	IAR SA – Interim non-executive member of the Board of Directors		
1984 – 1988	Bucharest District Court 2 - Judge		
1990 - 2018	Bucharest Bar Lawyer - Lawyer		
1992 – 1998	University Atheneum, Law Faculty - Lecturer		

Mr. Haralambie VOICILAS graduated the Law Faculty Bucharest and post-university studies at the same faculty.

7. As of 2006, **Mr. Lucian Ioan RUS, interim non-executive member of Societății IAR SA,** has held the following management positions:

Toffowing management positions.	
PERIOD	COMPANY / POSITION OCCUPIED
07.2023 – present day	Ministry of Economy, Entrepreneurship and Tourism – Deputy Minister
02-10.07.2023 și 11.2023-04.2024	Societatea IAR SA – Interim administrator
09.2023 – present day	CUPRU MIN SA - Interim administrator
2006 - 2008	SC AMBIENT HD CORVIN SRL – Administrator
2008 – 2009	AMBIENT SA SIBIU – Director of Subsidiary
2009 – 2012	AMBIENT SA SIBIU – Projects Director
2011 – present day	SC Lusian Gardea SRL Deva – Administrator
2012 – 2015	National Company of Gold, Copper and Iron MINVEST SA Deva –
	Commercial Director
2016 – 2021	SC Raisa Prod SRL Deva – Commercial Director
2021 – present day	ADI Aqua Prest SRL – Executiv Director

Mr. Lucian Ioan RUS has the following professional training:

long-term studies: graduate of the Faculty of Law and European Institutions Sibiu – licence 1988

- short-term studies:
 - o refresher course in "Management of Projects with funding in the EU in the field of Regional Development", National Institute of Administration, 2002
 - o refresher course "Leadership through Cooperation", Regional Center for Continuing Education for Local Public Administration, 2002
 - O refresher course "Concepts on European Integration and Regional Development", National Institute of Administration, 2002
- experience: as of 2006 Mr. Lucian Ioan RUS has held various top-management positions

3.2.2. The activity of the Board of Directors and advisory committees within the Board

The activity carried out in 2023 by both the Board of Directors of IAR SA and by its advisory committees, is summarized in the following table:

No. of meetings	THE BOARD OF DIRECTORS	THE AUDIT COMMITTEE	THE NOMINATION AND REMUNERATION COMMITTEE
2023	10	5	4

The administrators of IAR SA were present at all the meetings of the council, which took place either with physical participation or in the form of a teleconference, in accordance with the provisions of the Constitutive Act.

The secretary of the Board of Directors of the Company is Ms. Aurelia SUMEDREA. She is also the secretary of the two advisory committees within the Board.

In 2023, the Board of Directors approached in its meetings various topics of interest to the company, such as:

- approval of the yearly investment plan for 2023 May 2023;
- endorsement of the IEB 2023 January 2023;
- the summarizing information on the work carried out by the company between the Board meetings
 on the date of each meeting;
- the analysis and approval of financial statements: during May and November for quarterly statements, in August for the half-yearly statements and in March for the annual statements for the previous financial year;
- the development of the periodic (quarterly/half-yearly/annual) reports together with the approval of financial statements for the respective periods;
- approval of the extension of the mandate contract between the company and its general manager in March, July and September 2023;
- the approval of the 2023-2024 Collective Labor Contract in July 2023;
- the analysis of the general manager fulfillment of criteria and performance targets approved for 2022 May 2023, after the approval of the 2022 financial statements;
- the approval of the key performance indicators related to the current financial year with the approval of the mandate contract, based on IEB 2023;
- approval of the participation of employees in the profit registered at the end of 2022 in July 2023;
- any other analisys in the limits of the Board of Directors' prerogatives in the moment of occurrence of such situations;
- the convening of the GSM for issues falling within its competence.

As provided in the Internal Regulations of the Board of Directors of IAR SA, under the leadership of its Chairman and in accordance with the best practices, the Board is considering conducting an annual self-evaluation of its performance, its committees and its cooperation with the managers, making, based on the evaluation results, the action plan necessary for the improvement of the board performances.

According to the principles taken into account:

- the Board's assessment took into account the balance between skills, experience, independence and knowledge of the Board, its diversity, the way the Board works as a whole and other factors relevant to its effectiveness;
- the evaluation of the board performances was realized making individual and group interviews;
- the assessment process was focused primarily on the achievement of three objectives:
 - a) the assessment of the way in which the Board and its committees have operated during 2022;
 - b) the preparation and discussion of important issues in the Company's activity;
 - c) the presence of the management in the Board meetings and relevant advisory committees and their constructive involvement in discussions and decision-making.

The purpose of Board evaluation for 2022 was to show whether each member continues to contribute effectively and to demonstrate commitment to the role assumed (including allocation of time for Board meetings and committees, as well as any other duties).

Through the activity that took place during 2023, the Audit Committee has sought to assist the Board in carrying out its duties mainly related to financial reporting, internal control and risk management.

The activities of this committee during 2023 focused on:

- the monitoring of the external auditor's independence, objectivity and effectiveness of the audit process;
- the monitoring and reviewing of the appropriateness and effectiveness of the internal audit function and internal financial controls in context of the entire risk management system of the Company;
- the monitoring of transactions between related parties (noting the absence of such transactions);
- the identification of persons affiliated with IAR SA (noting that there are no other individuals affiliated to IAR);
- the analysis of reports prepared by the internal auditor and the commission responsible for risk management at company level;
- the monitoring of the integrity of financial statements of the Company;
- the development of policies for detecting and preventing fraud and bribery;

By the activity that took place during 2023, the Nomination and the Remuneration Committees provided assistance to the Board of Directors in the following matter:

- the analysis of the way in which, in 2022, the criteria and performance targets have been met in relation to the mandate contract concluded with the General Director of the Company
- the establishment, for the current year, of the key performance indicators
- extension of the mandate contract of the general director of the company.

The Nomination and Remuneration Committee thus played an important role in monitoring the executive management of IAR SA during 2023, one of the criteria on the basis of which the assessment of how the CEO of IAR SA provides the executive management of the company is made being the degree to which the performance criteria and targets set for 2022 are met.

It should be stated that the members of the Nomination and Remuneration Committee did not carry out any activities regarding the remuneration of the administrators and the general director, in the context in which the IAR SA Company, having majority state capital, was subject to the legal regulations in the field applicable to the company with full capital of state.

The Nomination and Remuneration Committee prepared and submitted to the Annual General Meeting of Shareholders held on 27.04.2023 the Remuneration Report for the year 2022. As stipulated in the OGMS Resolution no. 04/27.04.2023, the General Meeting of Shareholders of IAR SA took note of the above-mentioned Remuneration Report 2022.

The principles on remuneration durind year 2023 of the Board of Directors and of the General Manager of IAR SA, which were established by applying the provisions of GO no. 26/2013 and GEO 109/2011, subject to the GSM resolution no. 07/26.06.2023.

Complying to the principles on remuneration of the Board of Directors and of the General Manager of IAR SA, in 2023:

- the non-executive members of the Board of Directors of IAR SA were granted a monthly gross indemnity established in accordance with the OGSM Resolution no. 02 / 30.01.2018, by indexing by 20% of the value of the allowance approved by GMS Resolution no. 11 / 28.11.2017, according to the provisions of art. 18 of GEO 90/2017, in order to comply with the new mandatory social contributions due under Law no. 227/2015, as subsequently amended and supplemented, as amended by Government Emergency Ordinance no. 79/2017.
- the members of the Advisory Committees within the Board shall not be remunerated in addition to their work in the respective committees
- the upper limit of the fixed remuneration due to the General Director of IAR SA established by the OGSM Resolution no 01/30.01.2018 was the value corresponding to 6 times the average gross monthly salaries for the last 12 months prior to his appointment, communicated by the National Institute of Statistics for the Machine Construction Industry Aircraft and Spaceships Manufacturing (corresponding to the main activity object of IAR SA)
- for the work carried out in 2023, the General Director won't get the annual variable component of the gross remuneration established by the AGM Resolution No 06/27.04.2018
- special pension rights and/or benefits are not provided.

The principles of the remuneration policy is posted on the website of the company.

3.3. Information on risk management and internal control

IAR SA has implemented an effective framework for risk identifying, monitoring and management.

The risk management activity, which includes all processes concerning identifying, evaluating and assessing risks, establishing responsibilities, taking measures to mitigate or to anticipate them, periodic reviewing and monitoring of progress, is regulated procedurally in the Company in order to provide a method by which IAR's risk management becomes operational, so it can be streamlined and strengthened.

During the year 2023, by implementing the risk management system, the executive management of the company:

- identified key risks, by assessing and monitoring these risks in terms of potential impact and the probability of their materialization;
- monitored the activity of the commission responsible for risk management at company level;
- determined key risk indicators for monitoring the performance of the company in relation to the types of risks (eg., operational risk, human resources risk, legal risk, etc.);
- informed the Board of Directors, through the Auditors' Committee on the status of significant risks, including on the risk on the company's shares, in order to manage such risks.

The risk management system implemented in the IAR SA is complemented by an internal control system which during 2023:

- assured both exercising the internal control (excluding internal audit), as defined under the profile legislation in force and performed the detailed administrative control in all departments and divisions of the company
- foresaw an appropriate level of policies, procedures and processes to limit risks and the achievement of the company's envisaged objectives for the analyzed year,
- intended to provide reasonable assurance regarding the achievement of the objectives which fall into the following categories: effectiveness and efficiency of operations; the accuracy of financial reporting; compliance with the applicable laws and regulations.

The internal audit function, legally regulated, provided in 2023, sought:

- to provide, in a reasonably way, some objective and independent assurances to both administrative and executive management, according to which the company's organization, policies and procedures are working effectively and according to expectations
- to provide ensurances regarding the effective implementation at the company level of the framework of risk management and of internal control system,
- to independently make decisions on matters of audit,
- to conduct, independently, activities from an operational perspective compared to other departments within the company and to the executive management of the Company,
- to develop risk plans, by consulting with:
 - o the commission responsible for risk management,
 - o the audit committee of the Board of Directors.
- to elaborate the justifying documents that are supported by the conclusions drawn by it while performing its activity.

3.4. Information regarding the shareholders

The share capital of IAR S.A. is 47,197,132.5 lei, representing a total of 18,878,853 nominal shares, with a nominal value of 2.5 lei each. Each share gives right to one vote in the general meeting of shareholders.

The record of IAR SA 's shareholders is held, under a service agreement by the Depozitarul Central SA. Company.

In IAR SA a department dedicated to handling all issues related to ownership of the company is organized and operates on: the evolution of the shareholder structure, rights arising from the IAR SA's shares, organizing of the general assemblies of shareholders, the dividend distribution, the relationship with the ASF, the BVB and the Depozitarul Central, any matters of corporate governance, as they are governed by the applicable law on capital market issuers whose securities are traded in the Bucharest Stock Exchange.

On the webpage of the company, **www.iar.ro**, are posted all the information that might be of interest to shareholders and to potential investors.

The information on the shareholder activity may also be obtained from any of the persons below, who work in this department, daily from 07:30 to 15:30:

- 1. eng. Aurelia SUMEDREA tel +40-268-475269, extension 1018
- 2. ec. Camelia CEAPRAZARU tel +40-268-475269, extension 1026

3.4.1. Markets on which the shares issued by IAR S.A.are traded

The shares issued by IAR S.A. were traded on the Bucharest Stock Exchange, the Equity Sector - Standard Category shares- symbol IARV.

As can be seen from the public information posted on the website of the Bucharest Stock Exchange on 08.02.2024, in the last year 788,970 shares issued by IAR SA were traded, the unit price oscillating in both directions:

Performance:

	Price variation (%)	Volume	Value	Number of transactions
One week	2.11	4,175	60,431.35	43
1 month	5.84	96,255	1,380,637.40	518
6 months	13.73	491,139	6.531.405,00	2,490
1 year	26.09	788,970	10,070,966.83	4,166



Analyzing the above chart one can see how the share price has been significantly influenced by informing just in time of the shareholders and investors regarding any significant event which concerns the company.

3.4.2. The amount of dividends paid by the IAR S.A. Company in the past three years

For the year 2020, the amount established to be distributed as dividends to the shareholders of IAR S.A. was RON 7,725,000, resulting in a gross dividend value per share of RON 0.4226195 lei/share. At the same time through GMS Resolution no. 03/28.04.2021, the general meeting of shareholders approved the prescription of unpaid dividends for the 2016 financial year (older than 3 years).

Dividends were paid via S.C. Depozitarul Central SA, shareholders registered in the shareholders' register on 25.06.2021.

For the year 2021, the amount established to be distributed as dividends to the shareholders of IAR S.A. was RON 5,483,656, resulting in a gross dividend value per share of RON 0.30 lei/share. At the same time through GMS Resolution no. 03/28.04.2022, the general meeting of shareholders approved the prescription of unpaid dividends for the 2017 financial year (older than 3 years). Dividends were paid via S.C. Depozitarul Central SA, shareholders registered in the shareholders' register on 28.06.2022.

For the year 2022, the amount established to be distributed as dividends to the shareholders of IAR S.A. was RON 5,319,146, resulting in a gross dividend value per share of RON 0.291 lei/share. At the same time through GMS Resolution no. 03/27.04.2023, the general meeting of shareholders approved the prescription of unpaid dividends for the 2018 financial year (older than 3 years). Dividends were paid via S.C. Depozitarul Central SA, shareholders registered in the shareholders' register on 15.06.2023.

For the year 2023, starting from the specific legal provisions in force, the Board of Directors and the executive management of IAR S.A. propose the distribution of the amount of 11,698,466 lei in the form of dividends, resulting in a gross dividend per share of 0.64 lei.

The dividend payment date will be 05.07.2024, which will be paid via Depozitarul Central SA to the shareholders registered in the register of shareholders on 14.06.2024, identification date of shareholders who will be impacted by the GMS resolution approving the financial statements. Expenses incurred by the distribution of dividends shall be borne by the shareholders.

Under the conditions in which:

- For objective reasons, (related either to not cashing-in by some shareholders of the dividends owned by them, or the very low total value of dividends due to some of the shareholders) some of the total amount of dividends to be distributed could not be paid,
- IAR S.A. fulfilled a legal obligation to disclose information relating to the distribution of dividends fixed by the general meeting of shareholders with the approval of the distribution of the annual profit made by the company and by publishing it in the press and on its website, in press releases issued on this subject and by transmitting these releases to the Financial Supervisory Authority and the BSE,

The Board of Directors and the executive management of IAR S.A. propose that the general meeting of shareholders to approve:

- prescribing unpaid dividends for the fiscal year 2019, which meets the condition for achieving the deadline of 3 years from the date of chargeability of distributed dividends stipulated by art. 2517 of the Civil Code
- the proposal for their registration under "other income" account 758 under the law provisions.

The date of prescribing these amounts will be 30.06.2024.

3.4.3. Purchase activities of own shares

In 2023, the company IAR SA has not taken any action in relation to the package of shares acquired following the withdrawal from the company, in 2018, of SIF III Transylvania.

3.4.4. Subsidiaries of IAR S.A. - not applicable.

3.4.5. Issuance of shares or other debt instruments - not applicable

3.5. The operational management of IAR S.A.

In compliance with Law no. 31/1991, republished, as amended and supplemented, the leadership, organization, representation and management of the activity of IAR S.A. were ensured, by **Mr. Laurian ANASTASOF - GENERAL MANAGER**, representing the company in relation to third parties and was responsible for how the company carried out acts of leadership under the mandate contracts numbers D10-E1218/23.09.2022, D10-23-E459/20.03.2023 and D10-23-E1735/27.09.2023 (with additional acts.

Mr. Laurian ANASTASOF does not hold any share of IAR SA.

During 2023, IAR S.A.'s executive management was provided as follows:

- Commercial and Economic Executive Director: ec. Ion DUMITRESCU
- Development and Production Executive Manager: eng Ioan CHIRITA

The respective executives are employees of the company (based on individual employment contracts signed with the company). None of the above nominees has any agreement, understanding or connection with others, under which they have been appointed to IAR S.A.'s management and was not involved in litigation or administrative procedures in the past 5 years.

The executive directors held the following shares of the share capital of the IAR S.A. Company, as at 31.12.2023:

- Mr. Ion DUMITRESCU: 0.00125537% of the share capital (the share owned by assigning shares under the mass privatization process and as a result of shares acquisition on the capital market)
- Mr Ioan CHIRITA: has no shares within IAR SA.

3.6. Litigation or administrative procedures regarding the activity of the people in the management of IAR S.A. – not applicable

4. FINANCIAL-ACCOUNTING STATEMENTS; FINANCIAL-ACCOUNTING ADMINISTRATION ELEMENTS

4.1. THE FINANCIAL-ACCOUNTING STATEMENT FOR 2023 COMPARED TO THE PREVIOUS 3 YEARS

The current financial and economic situation compared to the past three years is as follows:

a) balance sheet items

lei

			_
31.12.2020	31.12.2021	31.12.2022	31.12.2023
83,860,281	92,495,424	102,021,445	109,588,011
211,074,582	222,838,034	256,828,675	294,421,728
35,878,560	48,610,435	40,063,750	125,581,308
9,772,708	45,304,346	258,293,914	18,127,878
_			67,514,543
256,725,850	316,752,815	555,186,339	505,645,457
69,421	99,376	82,044	63,166
340,655,552	409,347,615	657,289,828	615,296,634
47,197,132	47,197,132	47,197,132	47,197,132
26,013,109	25,060,661	24,293,058	23,581,562
99,904,427	126,279,309	146,031,245	152,489,885
33,967,230	23,488,292	14,198,145	24,069,830
6,708,000	6,708,000	6,708,000	6,708,000
5,011,230	5,963,678	6,731,281	7,442,777
1,335,690	1,468,342	3,215,642	795,284
204,049,438	219,812,730	228,527,219	247,277,902
55,584,221	53,730,595	67,724,642	109,026,484
45,936,405	73,023,068	42,730,605	0
20,415,019	32,468,363	16,754,011	23,687,928
15,467	14,864,346	250,775,884	213,747,340
14,609,233	15,421,407	50,776,610	20,820,074
80,976,124	135,777,184	361,037,110	258,255,342
45,769	27,106	857	736,906
340,655,552	409,347,615	657,289,828	615,296,634
	83,860,281 211,074,582 35,878,560 9,772,708 256,725,850 69,421 340,655,552 47,197,132 26,013,109 99,904,427 33,967,230 6,708,000 5,011,230 1,335,690 204,049,438 55,584,221 45,936,405 20,415,019 15,467 14,609,233 80,976,124 45,769	83,860,281 92,495,424 211,074,582 222,838,034 35,878,560 48,610,435 9,772,708 45,304,346 - 256,725,850 316,752,815 69,421 99,376 340,655,552 409,347,615 47,197,132 47,197,132 26,013,109 25,060,661 99,904,427 126,279,309 33,967,230 23,488,292 6,708,000 6,708,000 5,011,230 5,963,678 1,335,690 1,468,342 204,049,438 219,812,730 55,584,221 53,730,595 45,936,405 73,023,068 20,415,019 32,468,363 15,467 14,864,346 14,609,233 15,421,407 80,976,124 135,777,184 45,769 27,106	83,860,281 92,495,424 102,021,445 211,074,582 222,838,034 256,828,675 35,878,560 48,610,435 40,063,750 9,772,708 45,304,346 258,293,914 256,725,850 316,752,815 555,186,339 69,421 99,376 82,044 340,655,552 409,347,615 657,289,828 47,197,132 47,197,132 47,197,132 26,013,109 25,060,661 24,293,058 99,904,427 126,279,309 146,031,245 33,967,230 23,488,292 14,198,145 6,708,000 6,708,000 6,708,000 5,011,230 5,963,678 6,731,281 1,335,690 1,468,342 3,215,642 204,049,438 219,812,730 228,527,219 55,584,221 53,730,595 67,724,642 45,936,405 73,023,068 42,730,605 20,415,019 32,468,363 16,754,011 15,467 14,864,346 250,775,884 14,609,233 15,421,407 50,776,610

The share of fixed assets in the total assets was of 24.62% in 2020, of 22.60% in 2021, of 15.53% in 2022 and of 17.81% in 2023.

b) the profit and loss account

lei

THE PROFIT AND LOSS ACCOUNT	31.12.2020	31.12.2021	31.12.2022	31.12.2023
Income from the sale of goods	108,701,525	124,383,425	90,493,389	55,508,890
Sold production	147,589,948	205,123,178	224,931,055	371,975,817
Turnover	256,291,473	329,506,603	315,424,444	427,484,707
Income from the stored production—S.C.	3,644,713	0	25,473,700	12,148,669
Income from the stored production – S.D.	0	2,302,723	0	0
Other operating income	1,703,061	3,488,300	418,825	1,170,449
OPERATING INCOME -TOTAL	261,639,247	330,692,180	341,316,969	440,803,825
Expenditure on goods, com discounts received	87,463,953	104,708,291	72,170,458	44,487,199
Expenditure on raw mat. and consumable mat.	89,507,307	125,423,423	160,691,588	225,846,315
Expenditure on water and energy	2,109,961	2,965,661	4,250,137	3,214,665
Other mat. expenditure	705,793	681,378	509,025	604,812
External services-related expenses	8,403,781	21,524,103	15,076,442	29,009,364
Duties, taxes and similar levies-related expenses	614,157	585,307	710,321	702,936
Salaries-expenses, participation to the	43,887,406	48,685,765	50,979,017	60,511,747
company's profit, restaurant tickets				
Insurance and social protection-related expenses	1,704,741	1,990,300	2,364,420	2,804,753
Staff-related expenses	45,592,147	50,676,065	53,343,437	63,316,500
Compensation, environment and transferred	688,314	58,331	68,722	257,017
assets-related expenses				
Expenditure on provisions reduced by income	-17,688,224	-3,295,236	13,994,047	39,969,294
from provisions				
Expenditure on the hamortization and,	3,836,814	4,116,856	4,235,183	3,891,608
constitution and provisions adjustments				
Tangible assets re-assessment-related expenses	0	0	0	0
Adjustments to circulating assets	0	12,592	0	0
EXPENDITURE ON OPERATING -TOTAL	221,234,003	307,456,771	325,049,360	411,299,710
RESULT FROM OPERATING - PROFIT	40,405,244	23,235,409	16,267,609	29,504,115
TOTAL INCOME	262,385,849	336,311,209	347,160,532	450,700,599
TOTAL EXPENDITURE	225,466,220	309,786,521	329,217,694	415,583,066
GROSS RESULT - PROFIT	36,919,629	26,524,688	17,942,838	35,117,533

The share of operating costs in the total expenditure: in 2020 it is 98.13%, in 2021 it is of 99.25%, in 2022 it is of 98.74% and in 2023 it is of 98.97%.

The share of operating income in the total income: in 2020 it is of 99.72%, in 2021 it is of 98.33%, in 2022 it is 98.32% and in 2023 it is of 97.81%.

The production of the company is based only on firm contracts and multiannual master agreements with secured end-users. The values of "turnover" and "income from stored production" indicators are given by the delivery schedule and the product transport modality agreed with the beneficiaries.

In 2023, the workload of production capacities has averaged 104%.

c) cash flows - the available funds of the company on 31.12.2023 were 85,642,421 lei.

4.2. ELEMENTS OF FINANCIAL-ACCOUNTING MANAGEMENT

In 2023 the financial and economic activity of the IAR S.A. was coordinated by the Commercial and Economic Executive Manager of the company.

The economic department is operated by specialized personnel with secondary and higher education.

The entire financial-accounting activity took into account the following principles:

- the principle of prudence;
- the principle of permanence of methods;
- the principle of continuity of activity;
- the principle of matching;
- the principle of the intangibility of the opening balance sheet;
- the principle of no offsetting;
- the principle of the prevalence of the economic over the legal.

The general accounting principles underlying the accounting registration of operations, transactions, assessment of items presented in the annual financial statements and the financial statements are as follows:

The principle of prudence according to which assets and income shall not be overstated and liabilities and expenses understated. In the individual situation of the global result only the profit made on the date of the financial statements may be included.

In the financial statements all debts incurred in the current financial year or in the previous year are highlighted, even if they become obvious only between the date of the balance sheet and the date of their establishment.

In the financial statements all liabilities and potential losses arising in the current financial year or in the previous financial year are highlighted even if they become obvious only between the date of the balance sheet and the date of their establishment.

To this end the possible provisions, and liabilities resulting from a contract are also being considered. They shall stand in the balance sheet or in the explanatory notes by debt type.

All depreciation is taken into account, whether the result of the period is a loss or profit. The registration of adjustments for depreciation or value loss is made at the expense of expense accounts, regardless of their impact on the statement of the global result.

The principle of permanence of methods: The assessment methods and accounting policies are applied consistently from one financial year to another.

The principle of continuity of activity: The Company continues to operate normally, without going into liquidation or significant reduction of activity.

The principle of matching: the income and expenditure relating to the financial year are highlighted, regardless of the income collection date or the expenditure payment date.

The principle of valuation of asset and liability items according to which, components of assets and liabilities must be valued separately.

The principle of no offsetting: The assets and liabilities, income and expenses are not offset unless offsetting is required or permitted by a standard or an interpretation.

The principle of substance over form according to which, the presentation of the amounts in the balance sheet and in the profit and loss account is taken based on the economic substance of the reported transaction or arrangement, and not only their legal form.

The IAR S.A. accounting, as the main instrument of knowledge, management and control of assets, provides chronological and systematic registration, processing and storage of information on the property situation, its outcomes, both for internal use and for the business relations with the customers, banks and tax authorities, etc..

IAR SA relies on double-entry accounting, in compliance with the Norms of the Ministry of Public Finance, compiling monthly reports, and at the end of the semester and at he end of the year presenting a balance sheet.

Accounting records are chronological and systematic, according to the chart of accounts and norms in force, any asset transaction being registered in an accompanying document.

The accounting registration of movable and fixed assets was carried at the acquisition value or production as appropriate.

The fixed assets accounting is made based on categories, on each item and by jobs.

The accounting of material values is made based on types of management, and within these, on the types of materials, tools, devices, checkers, etc.

The types of management are organized both at central and at the manufacturing divisions, by monthly compiling with the trial balance, which is facing the company's synthetic records.

In addition, the financial-accounting department is organized in order to obtain a process established to achieve high quality financial reporting. The roles and responsibilities are specifically defined and a control process is implemented in order to ensure fairness and accuracy of financial reporting process.

Regarding the **unfinished production**, this is organized based on production orders, technical plan and household expenses, and within them, on beneficiaries.

The accounting of providers, of customers, of other claims and obligations, is made by categories and, within them, by each natural or legal person.

The accounting income is made based on the kinds of income and expenditure according to their nature.

Monthly, to verify the correct recording in the accounting of property transactions, the synthetic balance checking is prepared, which on its turn is based on analytical balances on the accounts.

The property inventory was conducted in accordance with the legal regulations in force: Law 82/91 republished, OMPF 2861/2009 - on the rules for organizing and conducting the inventory of assets, liabilities and equity and by Decisions no. 32 /16.06.2023 and 60/20.10.2023. The inventory aimed at establishing the actual status of the assets, liabilities and equities of the company and the goods and values owned by any title, belonging to other legal or natural persons, in drawing up the annual financial statements that must provide a true and fair view of the financial position and performance of IAR SA for the financial year 2023.

IAR SA's balance sheet for the period 01.01-31.12.2023 was compiled based on the trial balance accounts that were registered in all economic and financial operations based on legal documents drawn up, on the principles and by the provisions of the Accounting Law no. 82 / 1991 approved the company's accounting policies and in compliance with the company's approved accounting regulations harmonized with the 4th Directive of the European Economic Community, the MFO no. 2844/2016 for approving the Accounting regulations compliant with the International financial reporting standards, applicable to commercial companies whose securities are admitted to trading on a regulated market, as amended and supplemented.

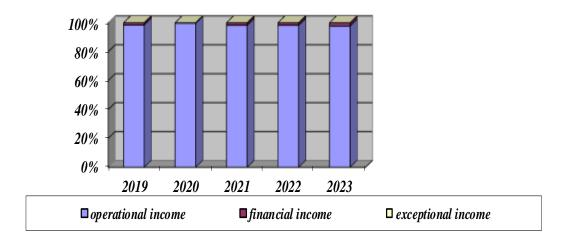
THE DEVELOPMENT OF THE MAIN ECONOMIC AND FINANCIAL INDICATORS IN THE PAST 5 YEARS

The evolution of the components of the total income in the past 5 years is as follows:

					/0
	2019	2020	2021	2022	2023
Operating income	98.57	99.72	98.33	98.32	97.81
Financial income	1.43	0.28	1.67	1.68	2.19
Exceptional income	0	0	0	0	0

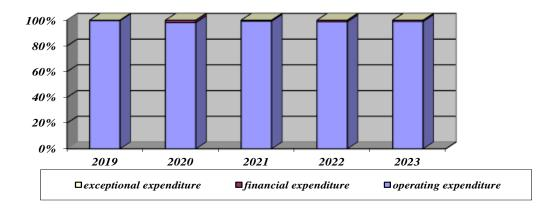
0/0

The main share, respectively 97.81% of total revenues achieved by the company in 2023, is represented by the income from operating activities.



The evolution of the components of total expenditure in the past 5 years is as follows:

					% 0
	2019	2020	2021	2022	2023
Operating expenditure	99.68	98.13	99.25	98.74	98.97
Financial expenditure	0.32	1.87	0.75	1.26	1.03
Exceptional expenditure	0	0	0	0	0



The main share, respectively 98.97% of total expenditure made by the company in 2023, is the expenditure on operating activities.

THE PATRIMONY OF IAR S.A. IS AS FOLLOWS:

✓ ASSESTS

The value of non-current assets at 31.12.2023 is of 109,588 thousand lei and represents the value of the intangible assets, the tangible fixed assets affected by the amortization value, as well as the financial assets.

Other tangible assets titles are maintained in the amount of 5,429 thousand lei on 31.12.2023 and they are:

- shareholder titles in SC Airbus Helicopters Romania SA: 5,390 thousand lei,
- shareholder titles at SC Aerodrom "Iosif Silimon" SA: 39 thousand lei,
 SC Aerodromul "Iosif Silimon" SA did not register any activity as of 2014 and is under liquidation as decided by the shareholders.

✓ STOCKS/INVENTORIES

In the stocks category are comprised:

- raw materials directly involved in the manufacturing of products and are found fully or partly in the finite product, either in their original or processed shape;
- consumables (auxiliary materials, fuel, packaging materials, spare parts and other consumables), which participate or support the manufacturing or operating process without usually being found in the finite product;
- inventory objects materials;
- products, namely:
 - semi-finite products;
 - finite products;
 - scrap, recoverable materials and waste;
 - merchandise:
 - packaging, including reusable packaging, purchased or manufactured, designed for sold products that can be temporarily stored by third parties, having the restitution obligation as stipulated in the agreements;
 - production in progress;
 - the goods in custody for processing or on consignment with third parties.

Certain stocks that were bought are reflected separately, for which risks and benefits were transferred, and are in the supply process.

The accounting of stocks is held quantitatively and qualitatively by using the perpetual inventory. In these circumstances, in the accounting are registered all incoming and outgoing transactions, which allow the establishment and knowledge, at all times, of the stocks, both in quantity and in value.

The value of the stocks at 31.12.2023 is 294,422 thousand lei, maintained constant compared to the previous year.

The balance of work in progress mainly includes the value of works and equipment for helicopters: IAR 330 PUMA NATO, NAVAL and SM to be delivered in 2024.

✓ RECEIVABLES

On 31.12.2023 the situation of the receivables is as follows:

	lei
Total receivables	125,581,308
- commercial receivables	63,688,703
- long-term receivables	
- paid deposits	52,217,220
- other receivables, of which:	9,675,385
Other taxes-excises	108,442
Sundry debtors	188,385
Interests to be received	163,132
VAT to be recovered	8,747,988
Other receivables related to the personnel	0
Undue VAT	1,280
Contribution for leaves and indemnities	466,158

In the total receivables, the largest share is held by trade receivables in the amount of 63,689 thousand lei, respectively 50.6 %.

Their componence is:

- the amount of 17,701 thousand lei, which represents letters of guarantee for good execution, related to the commercial contracts carried out by IAR SA and guaranteed with cash / collateral deposit
- the amount of 46,175 thousand lei, represents the value to be cashed in as per the commercial contracts.

✓ PETTY CASH AND BANK ACCOUNTS

The company cash funds at 31.12.2023 amount to 85,642,421 lei, of which:

- Liquidity in lei in other bank accounts

83,816,776 lei

(card accounts, dividend distribution account,

CECs, Brasov Treasury account, EXIMBANK current account)

- Liquidity in foreign currency

1,806,160 lei

- Liquidity in the cash register of the company

62 lei

- Other values

19,423 lei.

✓ PAYABLES

The debts of the company stand out in the accounting based on the third parties accounts. The providers and other payables accounting is kept on categories and on each person or entity.

Total payables, including "incomes from downpayments" (lei):	258,256,199
financial debts	0
• trade debts	23,687,928
creditor customers	213,747,340
 incomes registered in advance 	857
• other debts to: personnel, budget, social insurance, of which:	20,820,074
• tax on profit	6,793,519
• other creditors (AJOFM – The Unemployment Agency)	4,460,746
• dividends	3,534,017
current salary contributions	3,887,741
VAT payable	0

The company's debts struture is as follows:

- **commercial debts**, amounting to 23,688 thousand lei, respectively 9.17 % of the total debts; commercial debts are current debts, in line with the deadlines stipulated in the commercial contracts.
- Other debts include the debt of "**other creditors**" (AJOFM) in the amount of 4,461 thousand lei, i.e. 1.72% of total debts.

As regards the amount due to the Territorial County Employment Agencies (AJOFM), depending on the residence of the employees made redundant by the company, this represents compensation payments granted from the unemployment insurance budget, to employees of IAR SA whose individual employment contracts were terminated through collective redundancies on the basis of restructuring programmes in 2009-2010, following the privatisation and reorganisation of defence industry units, in accordance with Article 12 of GEO 95/2002, to which IAR SA also belongs (in accordance with GD 0813/2002).

We would like to point out that, according to art 12, ind 8 of OUG 95/2002 - "the amounts granted from the unemployment insurance budget by way of compensatory payments will be recovered from economic agents in the defence industry, up to a maximum of 20% of the amounts received from leases, sales of assets and sales of shareholdings in the capital of companies".

Regarding the aspects noted above, it is clear that the amounts due as compensation payments have no due date expressly stated, these liabilities becoming due on the date and to the extent that IAR SA achieved revenues from the activities above.

Please note that these amounts do not bear interest, penalties or other system accessories.

• Also included in the chapter other debts is the amount of 3,534 thousand lei, representing **dividends** due to shareholders unpaid or paid and returned because of the impossibility of payment from their negligence, respectively the change of address or the communication of incomplete addresses.

The company's payables at the end of 2023 are worth 258,256 thousand lei, of which short-term debts worth 253,789 thousand lei are current debts, whose chargeability is consistent with the legal and contractual deadlines stipulated in the Fiscal Code.

We mention that of the total debts to be paid over a period of more than one year, the value of which is 4,466 thousand lei, represents the obligation to the aforementioned AJOFM.

We mention that IAR SA paid on time and in full its obligations to the state budget and the budget of the State Social Insurance, as well as the local ones.

We mention that IAR S.A. doesn't have outstanding payments on 31.12.2023.

✓ PROVISIONS

Provisions are intended to cover liabilities whose nature is clearly defined and which, at the balance sheet date, are likely to exist or it is certain that they will exist, but are uncertain in terms of the amount or the date when they will occur.

The accounting of provisions is kept on types, depending on the nature, purpose or object for which they were established.

In 2023 provisions have been established and increased in compliance with Article 26 of Law 227/2015, with Order no. 2844/2016 for approving the Accounting Regulations compliant with the International Financial Reporting Standards applicable to companies whose securities are admitted to trading on a regulated market.

The set-up/increased provisions value in 2023 is of 66,993 thousand lei, presenting them in the following structure:

- provision for employees participation to profit, amounting to 2,800 thousand lei;
- provision for the retirement bonus, amounting to 349 thousand lei
- provision to cover risks, good performance guarantees for the contracts concluded in 2023, amounting to 63,844 thousand lei;

Also, provisions in the amount of 27,024 thousand lei have been canceled or diminished by the resumption on income, as follows:

- provision for guarantees of good performance granted to domestic customers, amounting to 23,421 thousand lei;
- provision for employee profit-sharing, in the amount of 1,500 thousand lei.
- provision for retirement bonus, in the amount of 255 thousand lei;
- provision for depreciation of fixed assets, in the amount of 1,333 thousand lei;
- provision for OFFSET risk, in the amount of 515 thousand lei.

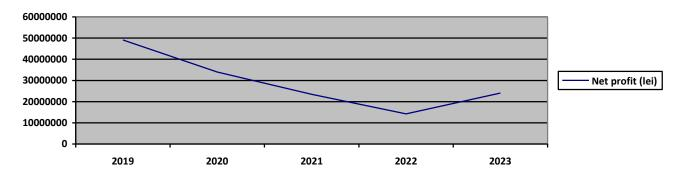
Thus, the adjustments for provisions represent in 2023 the amount of 39,969 thousand lei.

✓ SHAREHOLDERS' EQUITIES

The equity on 31.12.2023 is 247,278 thousand lei and shows an increase by 8.20 % compared to 2022.

The evolution of the economic-financial results of the company between 2019-2023 is as follows:

	2019	2020	2021	2022	2023
Net profit (lei)	49,128,541	33,967,230	23,488,292	14,198,145	24,069,830



At the end of 2023, the company IAR SA no longer met the legal conditions for establishing the legally deductible reserve from profit, taking into account the provisions of **Order no. 2844/2016**, of Law 31/1990 and of Law 227/2015 with subsequent amendments and completions.

THE ANALYSIS OF THE MAIN ECONOMIC AND FINANCIAL INDICATORS

A. Current liquidity ratio:

$$\frac{\text{Current assets}}{\text{Current debts}} = \frac{505,645,457}{253,789,038} = 1.99\%$$

B. Liquidity coverage ratio:

$$\frac{\text{Current assets-stocks}}{\text{Current debts}} = \frac{211,223,729}{253,789,038} = 0.83\%$$

C. Efficiency indicators:

1. The financial rate of return

$$\frac{\text{Net profit}}{\text{Equity}} \quad \text{x100} = \frac{24,069,830}{247,277,902} = 9.74\%$$

2. The rate of return on advanced capital

$$\frac{\text{Current result}}{\text{Fixed assets+current assets}} = \frac{35,117,533}{615,233,468} = 5.70\%$$

3. The profit rate

$$\frac{\text{Gross profit}}{\text{Turnover}} = \frac{35,117,533}{427,484,707} = 8.21 \%$$

4. The rotation speed of debits-customers

$$\frac{\text{Med.balance of customers x 365}}{\text{Turnover}} = \frac{28,632,271*365}{427,484,707} = 24.44 \text{ days}$$

5. The rotation speed of fixed assets

$$\frac{\text{Turnover}}{\text{Fixed assets}} = \frac{427,484,707}{109,588,011} = 3.90 \text{ times}$$

6. The rotation speed of total assets

$$\frac{\text{Turnovern}}{\text{Total assets}} = \frac{427,484,707}{615,296,634} = 0.69 \text{ times}$$

7. The total amount invested in 2023 was 10,126 thousand lei.

The financial-accounting statement complies with the documents attached to this annual report: the financial statements of 31.12.2023 and the financial auditor's report for the financial year 2023.

5. ANNEXES: the list of companies in which IAR S.A. holds shares.

THE CHAIRMAN of the BOARD GENERAL DIRECTOR

Horațiu – Cătălin BARBU Laurian ANASTASOF

ANNEX TO THE ANNUAL REPORT 2023

List of companies in which IAR S.A. owns participations

1. IAR S.A. holds shares in AIRBUS HELICOPTERS ROMÂNIA S.A. as follows:

Company name	Trade Registry registration number	Object of activity	% of the share capital owned by IAR S.A. in this company	Total value of the shares owned by IAR SA in this company (RON)	Partner in the joint venture
AIRBUS	100/52/	Aircraft			AIRBUS
HELICOPTERS	J08/53/	manufactu-	40	5,389,997	HELICOPTERS
ROMÂNIA S.A.	23.01.2002	ring and repair			S.A.S.

The value of the participation is recorded in the accounting files at the nominal value per share of 0.10 lei.

AIRBUS HELICOPTERS ROMÂNIA SA is a closed company, its shares not being traded on the share market.

Its social headquarters is: 40 1 A, Hermann Oberth Street, Ghimbav, county of Braşov 507075, tel. 0268303000.

2. IAR S.A. owns shares in SC AERODROM "IOSIF ŞILIMON" SA as follows:

- participation titles SC Aerodrom "Iosif Şilimon" SA: 39 thousand lei.

SC Aerodromul "Iosif SILIMON" SA has not had any activity since 2014 and its liquidation is in progress as per the resolution of the shareholders.

FINANCIAL STATEMENTS

FOR THE FINANCIAL YEAR CONCLUDED ON 31 DECEMBER 2023

Drawn up in accordance with: The Order of the Public Finance Ministry no. 2844 /2016 and subsequent additions provided at entry 1.1 of Annex 3 to the MoF Order No. 4268/2022

BALANCE SHEET 2023

BALANCE SHEET 2023			24	24 de combade
	Row	<u>Note</u>	<u>31 decembrie</u> 2022	31 decembrie 2023
A. NON-CURRENT ASSETS	NOW	Note	<u> 2022</u>	<u>2023</u>
I. INTANGIBLE ASSETS				
1. Formation expenses	1			
2. Development expenses	2			
Concessions rights, patents, licenses, trade				
marks and other similar values and other				
intangible assets	3		34,849	17,333
4. Goodwill	4			
5. Advances and intangible assets in progress	5			
TOTAL	6	1(a)	34,849	17,333
II. Intangible assets				
1. Land and buildings	7		53,131,776	52,725,143
2. Technical equipment and machinery	8		10,064,577	8,853,568
3. Other equipment & furniture	9		163,323	264,323
4. Advances and intangible assets in progress	10		31,974,988	40,204,468
5. Advances (ct.4093)	10a		1,205,170	2,090,626
TOTAL	11	1(b)	96,539,834	104,138,128
III. Rights to use assets arising from leasing			17,765	3,553
IV. Financial assets				
1. Shares held in affiliated entities	12			
2. Loans to affiliated entities	13			
3. Participating interests	14			
4. Loans granted to entities with participating				
interests	15			
5. Investments held as fixed assets	16		5,428,997	5,428,997
6. Other loans	17			
TOTAL	18	1(c)	5,428,997	5,428,997
Non-current assets - Total	19		102,021,445	109,588,011
b. Current assets				
I. Inventories			0 (000 700	
1. Row materials and consumables	20		96,200,530	69,220,979
2. Work in progress	21		75,947,649	96,258,417
3. Finished goods and merchandise	22		71,463,904	75,851,076
4. Advances for stock purchases	23		13,216,592	53,091,257
TOTAL:	24		256,828,675	294,421,728
II. Receivables				
1. Trade receivables	25	12	35,673,276	63,688,703
2. Advances paid	26		3,724,430	52,217,220
3. Receivables from participating interests	27			
4. Other receivables	28	13	666,044	9,675,385
5. Share capital called up but not paid up	29			
TOTAL	30	_	40,063,750	125,581,308
III. Short-term financial investments				
1. Shares held in affiliated entities	31			
2. Other short-term financial investments	32			67,514,543
TOTAL	33		0	67,514,543
IV. Petty cash and bank accounts	34	11	258,293,914	
Current assets - Total	35		555,186,339	505,645,457
C. Prepayments	36		82,044	63,166

D. Amounts payable in a period of one year 1. Debenture loans given separately from convertible bond	37			
2. Bank loans	37 38		42,730,605	0
3. Advance payments from customers	39		250,775,884	213.729,806
4. Trade suppliers	40	14	16,754,011	23,687,928
5. Trade notes payable	41	14	10,7 54,011	23,007,720
6. Payables to affiliated entities	42			
7. Amounts due to entities with participating	72			
interests	43			
8. Other payables, including debts to the state	4.4	45	45.006.050	4.6 0.54 0.04
budget and social security budget	44	15	45,996,958	16,371,304
TOTAL	45		356,257,458	251,182,679
e. Current assets, respectively net current liabilities	46		199,010,068	251,178,685
f. Total assets minus current liabilities	47		301,031,513	360,770,690
g. Liabilities: amounts payable in a period				
above one year				
1. Loans from bond issues	48			
2. Bank loans	49			
3. Advance payments from customers	50			17,534
4. Trade debts	51			
5. Trade notes payable	52			
6. Amounts owed to affiliated entities	53			
7. Amounts owed to entities with participating interests	54			
8. Other debts, including tax debts and social	55		4,779,652	4,448,770
insurance debts				
TOTAL	56		4,779,652	4,466,304
h. Provisions for risks and expenses		2		
1. Provisions for retirement benefits and other	57		3,555,913	3,650,360
similar obligation	58		1 500 000	2 000 000
2. Provisions for employees benefits			1,500,000	2,800,000
3. Other provisions	59		62,668,729	102,576,124
TOTAL PROVISIONS	59 60		62,668,729 67,724,642	102,576,124 109,026,484
TOTAL PROVISIONS i. Deferred income	60			109,026,484
TOTAL PROVISIONS i. Deferred income - Investment subsidies	60 61		67,724,642	109,026,484 736,049
TOTAL PROVISIONS i. Deferred income - Investment subsidies - Defferred income	60 61 62		67,724,642 857	736,049 857
TOTAL PROVISIONS i. Deferred income - Investment subsidies - Defferred income Total	60 61		67,724,642	109,026,484 736,049
i. Deferred income Investment subsidies Defferred income Total Lapital and reserves	60 61 62		67,724,642 857	736,049 857
i. Deferred income Investment subsidies Defferred income Total j. Capital and reserves I. Capital	60 61 62		67,724,642 857	736,049 857
i. Deferred income Investment subsidies Defferred income Total j. Capital and reserves I. Capital from which	60 61 62 63		857 857	736,049 857 736,906
i. Deferred income Investment subsidies Defferred income Total i. Capital and reserves I. Capital from which Paid in capital	60 61 62 63		67,724,642 857	736,049 857
i. Deferred income Investment subsidies Defferred income Total j. Capital and reserves I. Capital from which Paid in capital Un-paid capital	60 61 62 63 64 65		857 857	736,049 857 736,906
i. Deferred income Investment subsidies Defferred income Total j. Capital and reserves I. Capital from which Paid in capital Un-paid capital The patrimony of the directorate	60 61 62 63 64 65 66		857 857 857 47,197,132	736,049 857 736,906 47,197,132
i. Deferred income Investment subsidies Defferred income Total j. Capital and reserves I. Capital from which Paid in capital Un-paid capital The patrimony of the directorate	60 61 62 63 64 65 66 67		857 857	736,049 857 736,906
i. Deferred income Investment subsidies Defferred income Total j. Capital and reserves I. Capital from which Paid in capital Un-paid capital The patrimony of the directorate TOTAL II. Share premium	60 61 62 63 64 65 66 67 68		857 857 857 47,197,132 47,197,132	736,049 857 736,906 47,197,132
i. Deferred income - Investment subsidies - Defferred income Total j. Capital and reserves I. Capital from which - Paid in capital - Un-paid capital - The patrimony of the directorate TOTAL II. Share premium III. Revaluation reserve	60 61 62 63 64 65 66 67		857 857 857 47,197,132	736,049 857 736,906 47,197,132
i. Deferred income Investment subsidies Defferred income Total i. Capital and reserves I. Capital from which Paid in capital Un-paid capital The patrimony of the directorate TOTAL II. Share premium III. Revaluation reserve IV. Reserves	60 61 62 63 64 65 66 67 68 69		67,724,642 857 857 47,197,132 47,197,132 24,293,058	109,026,484 736,049 857 736,906 47,197,132 47,197,132 23,581,562
i. Deferred income Investment subsidies Defferred income Total j. Capital and reserves I. Capital from which Paid in capital Un-paid capital The patrimony of the directorate TOTAL II. Share premium III. Revaluation reserve IV. Reserves 1. Legal reserves	60 61 62 63 64 65 66 67 68 69		857 857 857 47,197,132 47,197,132	736,049 857 736,906 47,197,132
i. Deferred income Investment subsidies Defferred income Total j. Capital and reserves I. Capital from which Paid in capital Un-paid capital The patrimony of the directorate TOTAL II. Share premium III. Revaluation reserve IV. Reserves Statutory or contractual reserves	60 61 62 63 64 65 66 67 68 69		67,724,642 857 857 47,197,132 47,197,132 24,293,058	109,026,484 736,049 857 736,906 47,197,132 47,197,132 23,581,562
i. Deferred income Investment subsidies Defferred income Total j. Capital and reserves I. Capital from which Paid in capital Un-paid capital The patrimony of the directorate TOTAL II. Share premium III. Revaluation reserve IV. Reserves Statutory or contractual reserves Reserves representing the surplus made	60 61 62 63 64 65 66 67 68 69		67,724,642 857 857 47,197,132 47,197,132 24,293,058	109,026,484 736,049 857 736,906 47,197,132 47,197,132 23,581,562
i. Deferred income Investment subsidies Defferred income Total j. Capital and reserves I. Capital from which Paid in capital Un-paid capital The patrimony of the directorate TOTAL II. Share premium III. Revaluation reserve IV. Reserves Statutory or contractual reserves Reserves representing the surplus made from revaluation reserves	60 61 62 63 64 65 66 67 68 69 70 71 72		67,724,642 857 857 47,197,132 47,197,132 24,293,058 9,439,426	109,026,484 736,049 857 736,906 47,197,132 47,197,132 23,581,562 9,439,426
i. Deferred income Investment subsidies Defferred income Total j. Capital and reserves I. Capital from which Paid in capital Un-paid capital The patrimony of the directorate TOTAL II. Share premium III. Revaluation reserve IV. Reserves Statutory or contractual reserves Reserves representing the surplus made	60 61 62 63 64 65 66 67 68 69		67,724,642 857 857 47,197,132 47,197,132 24,293,058	109,026,484 736,049 857 736,906 47,197,132 47,197,132 23,581,562

Own shares	75		6,708,000	6,708,000
Gains related to own shares instruments	76			
Losses related to own shares instruments	77			
V. Profit or loss carried forward				
Credit balance	78		6,731,281	7,442,777
Debit Balance	79			
VI. The result of the financial year				
Credit balance	80		14,198,145	24,069,830
Debit Balance	81			
Profit appropriation	82	3	3,215,642	795,284
Total equity	83		228,527,219	247,277,902
Public patrimony	84			
TOTAL CAPITAL	85		228,527,219	247,277,902

GENERAL DIRECTOR, Laurian ANASTASOF ECONOMIC AND COMMERCIAL DIRECTOR, ec. Ion DUMITRESCU

	Row	Note 31 Dec. 2022	31 Dec. 2023
1. Net turnover	1	315,424,444	427,484,707
Balance production	2	224,931,055	371,975,817
Income from sale of goods	3	90,493,389	55,508,890
Income from interests registered by entities			
whose main activity is the leasing	4		
Income from operating subsidies related to			
net turnover	5		
2. Changes in inventories of finished goods	6		
and the production in progress Balance C		25,473,700	12,148,669
Balance D	7	23,173,700	12,110,007
3. The production made by the entity for its			
own purposes and capitalized	8		
4. Other operating income	9	418,825	1,170,449
Operating income - Total	10	341,316,969	440,803,825
5. a) Row materials and consumables	11	160,691,588	225,846,315
Other material expenses	12	509,025	604,812
b) Other external expenses (with energy and water)	13	4,250,137	3,214,665
c) Merchandise expenses	14	72,254,514	44,609,481
Commercial discounts received		84,056	122,282
6. Personnel expenses	15	53,343,437	63,316,500
a) Salaries	16	50,979,017	60,511,747
b) Social security costs	17	2,364,420	2,804,753
7. a) Value adjustments related to tangible	18	4,235,183	3,891,608
and intangible assets	10	4 225 402	2 004 600
a.1) Expenses	19	4,235,183	3,891,608
a.2) Income	20		
7. b) Adjustment on the value of circulating assets	21		
b.1) Expenses	22		
b.2) Income	23	45.055.405	20.040.245
8. Other operating expenses	24	15,855,485	29,969,317
8.1 Expenses regarding external services	25	14,785,262	29,009,364
8.2 Expenses with other taxes, duties and assimilated payments	26	710,321	702,936
8.3 Expenses on compensations, donations	27	359,902	257,017
and disposed assets, environment expenses,			
other operating expenses, revaluation of			
tangible assets expenses			
Expenses on refinancing interests registered	28		
by the entities whose main activity is			
represented by the leasing			
Adjustments regarding provisions for		13,994,047	39,969,294
risks and expenses	29	15,771,017	57,707,271
Expenses	30	34,607,175	66,993,209
Income	31	20,613,128	27,023,915
Operating expenses - total	32	325,049,360	411,299,710
Operating result	32	020j017j000	111,277,710
- Profit	33	4 16,267,609	29,504,115
- Loss	34	,_ 3.,002	,_5.,0
9. Income from participating interests	35	2,874,146	568,320
- out of which, income from subsidiaries	36	2,874,146	568,320
2 or, moonie ir oni outoididi ieo	55	2,07 1,1 10	200,320

10. Income from other investments and loans			
which are a part of the non-current assets	37		
- of which within the group	38		
11. Interest income	39	214,843	6,354,355
- of which within the group	40		
Other financial income	41	2,754,574	2,974,099
Financial income - total	42	5,843,563	9,896,774
12. Adjustment of the value of financial assets	43		
and financial investments held as current assets			
Expenses	44		
Income	45		
13. Expenses on interest	46	3,094,986	566,897
- of which within the group	47		
Other financial expenses	48	1,073,348	3,716,459
Financial expenses - total	49	4,168,334	4,283,356
Financial result		1,675,229	5,613,418
- Profit	50		
- Loss	51		
14. Current result			
- Profit	52	17,942,838	35,117,533
- Loss	53		
15. Extraordinary revenues	54		
16. Extraordinary expenses	55		
17. Extraordinary result			
- Profit	56		
- Loss	57		
Total income	58	347,160,532	450,700,599
Total expenses	59	329,217,694	415,583,066
Gross result			
- Profit	60	17,942,838	35,117,533
- Loss	61		
18. Income tax	62	3,744,693	11,047,703
19. Other expenses on taxes not presented	63		
among the above items			
20. Net result of the financial year			
- Profit	64	14,198,145	24,069,830
- Loss	65		

All the Company's activities are continuous.

Signed on behalf of the Board of Directors

GENERAL DIRECTOR, Laurian ANASTASOF **ECONOMIC AND COMMERCIAL DIRECTOR, ec. Ion DUMITRESCU**

SITUATION OF CHANGES IN OWN CAPITAL FOR THE FINANCIAL YEAR ENDED ON 31 DECEMBER 2023

			Incre	ease	Decre	ases	. .	
Equity element		Balance on 01.01.2023	out of by which: transfer		out of by which: transfer		Balance on 31.12.2023	
A		1	2	3	4	5	6	
Subscribed capital		47,197,132					47,197,132	
Share Capital adjustments								
The patrimony of the directorat	e							
Share premium								
Revaluation reserve		24,293,058			711,496		23,581,562	
Legal reserves		9,439,426					9,439,426	
Statutory or contractual rese	rves							
Reserves representing the su obtained from revaluation re	ırplus							
Other reserves		136,591,819	6,458,640				143,050,459	
Own shares		6,708,000					6,708,000	
Gains related to own shares instruments								
Losses related to own shares instruments	S							
Reported result	Balance							
representing the	С							
undistributed profit or the uncovered loss	Balance							
The carried forward result	D Balance							
from the adoption for the	C							
first time of IAS 29	Balance D							
Dominion In the second	Balance							
Reported result arising from the first adoption of	C Balance	6,299,124	711,496				7,010,620	
IAS, except for IAS 29	D							
•	Balance							
Reported result from the	C	432,157					432,157	
correction of accounting errors	Balance D							
Reported result from the application of the	Balance C							
Accounting regulations compliant with Directive IV of the E.E.C.	Balance D							
	Balance C	14,198,145	24,069,830		14,198,145		24,069,830	
The profit or loss of the financial year	Balance D	11,170,173	21,007,030		11,170,173		21,007,030	
Profit appropriation		3,215,642	795,284		3,215,642		795,284	
TOTALEQUITY		228,527,219	30,444,682		11,693,999		247,277,902	

GENERAL DIRECTOR, Laurian ANASTASOF **ECONOMIC AND COMMERCIAL DIRECTOR ec. Ion DUMITRESCU**

TREASURY CASH FLOWS STATEMENT 2023

	Financial year				
Item denomination	2022	2023			
Operational activities:					
Net profit after taxation	14,198,145	24,069,830			
Adjustments for the reconciliation of net result to net cash used in operational activities	905,102	-14,860,508			
Depreciation and other provisions for fixed assets	4,235,183	3,891,608			
Provisions for current assets	13,994,047	39,969,294			
Profit from the sale of tangible assets	28,591	-53,496			
Cash from operations before changes to current capital	33,361,068	53,016,728			
Changes in current capital (Note 18)	230,261,084	-182,848,426			
Paid interests	-3,094,985	566,897			
Interest received	214,842	6,354,355			
Paid income tax	3,233,762	4,765,115			
Cash generated from / (used in) operational activities	263,975,771	-118,145,331			
Investment activity:					
Acquisition of fixed assets	-15,665,668	-10,125,144			
Proceeds from the sale of fixed assets	29,300	2,560			
Receivables from the sale of fixed assets	2.874.146	568,320			
Net cash used for investments	-12,762,222	-9.554.264			
Financing activity:					
Net (decrease)/increase of credits and long-term payables	-152,651	-313,348			
The net increase (decrease) in short-term loans	-30,292,463	-105,074,779			
Paid dividends	-5,399,995	-5,980,064			
Amounts paid in respect to employees' participation to profit	-2,378,872	-1,098,250			
Net cash (used)/generated by financing activity	-38,223,981	-112,466,441			
Changes in cash and cash equivalents	212,989,568	-240,166,036			
Balance at the beginning of the year	45,304,346	258,293,914			
Increase/(decrease) in cash and cash equivalents	212,989,568	-240,166,036			
Balance at the end of the year	258,293,914	18,127,878			

GENERAL DIRECTOR Laurian ANASTASOF ECONOMIC AND COMMERCIAL DIRECTOR ec. Ion DUMITRESCU

NOTES TO THE FINANCIAL STATEMENTS

1 NON-CURRENT ASSETS

a) Intangible assets

- lei -

	ı — —	T					1		101	
		Gross valu	ıe				Depreciation (amortization and provisions)			
				Decreases						
Non-current assets	no. rd	Opening balance	Increase	Total	Out of which: Decommissioning	Closing balance (col. 5 = 1+2-3)	Opening balance	Depreciation during the year	Depreciation relating to write-offs	Accumulated depreciation in the closing balance (col 9 = 6+7-8)
Α	В	1(1)	2(2)	3(3)	4(4)	5(5)	6(1)	7(2)	8(3)	9(4)
INTANGIBLES										
Formation costs and										
development costs	01									
Other intangibles	02	2,364,414	8,506			2,372,920	2,329,565	26,022	0	2,355,587
Advances and intangible assets in progress	03									
TOTAL (rd. 01 la 03)	04	2,364,414	8,506		_	2,372,920	2,329,565	26,022	·	2,355,587

b) Tangible assets

- lei -

		Gross value					Depreciation (amortization and provisions)			
				Decr	eases		_		Depreciation	
Non-current assets	Ra w No	Opening balance	Increase	total	Out of which: Decommiss ioning	Closing balance (col. 5 = 1+2-3)	Opening balance	Depreciatio n during the year (and provisions)	related to writen-off assets and cancellation of provisions	Accumulated depreciation in the closing balance(col 9 = 6+7-8)
Α	В	1(1)	2(2)	3(3)	4(4)	5(5)	6(1)	7(2)	8(3)	9(4)
TANGIBLE ASSETS										
Lands	05	27,660,386				27,660,386				
Buildings	06	44,036,555	28,864			44,065,419	18,565,165	1,768,045	1,332,548	19,000,662
Technical equipment and machinery	07	22,759,232	834,240	482	390	23,592,990	12,694,655	2,045,249	482	14,739,422
Other equipment & furniture	08	795,440	139,080			934,520	632,117	38,080		670,197
Tangible assets in progress	09	31,974,988	9,231,664	1,002,184		40,204,468				
Advance payments for tangible assets	10	1,205,170	885,456			2,090,626				
TOTAL (rd. 05 - 10)		128,431,771	11,119,304	1,002,666	390	138,548,409	31,891,937	3,851,374	1,333,030	34,410,281

The tangible assets of the Company were assessed at historical cost to which were added the reassessments ordered by normative acts; The tangible assets in Group 1, Buildings, were evaluated according to the Romcontrol evaluation report.

c)										
Rights to use										
assets in leasing	12	63,953				63,953	46,188	14,212		60,400

d) Financial investments ****

- lei -

		Gross value	ross value					Depreciation (amortization and provisions)			
				Dec	creases	Closing		Provisions			
Non-current assets	Ra w No	Opening balance	Increase	total	Out of which: Decommissio ning	balance (col. 5 = 1+2-3)	Opening balance	established during the financial year, deprec.	Provisions charged to income,	Closing balance (col.13 = 10+11-12)	
A	В	1(1)	2(2)	3(3)	4(4)	5(5)	6(1)	7(2)	8(3)	9(4)	
TANGIBLE											
ASSETS	13	5,428,997				5,428,997					
TOTAL (rd. 13)	14	5,428,997				5,428,997					
NON-CURRENT ASSETS - TOTAL (rd.04+11+12+											
14)	15	136,289,135	11,127,810	1,002,666		146,414,279	34,267,690	3,891,608	1,333,030	36,826,268	

List of companies which IAR S.A. holds participations in

Name of the company	Registration number with the Trade Registry	Object of activity	The total value of the shares held by IAR SA in this company (RON)	The joint venture partner
AIRBUS HELICOPTERS ROMÂNIA S.A.	J08/53/ 23.01.2002	Aircraft construction and repair	5,389,997	AIRBUS HELICOPTERS S.A.S.
AERODROM "IOSIF ŞILIMON" SA	J08/793/2011	Aerodrome construction and operation	39,000	The Townhall of Brasov Other shareholders

AIRBUS HELICOPTERS ROMÂNIA SA is a closed company, its shares are not traded on the capital market. SC Aerodromul "Iosif SILIMON" SA has not been active since 2014 and is in the process of being dissolved according to the decision of the shareholders.

GENERAL DIRECTOR Laurian ANASTASOF **ECONOMIC AND COMMERCIAL DIRECTOR** ec. Ion DUMITRESCU

2. PROVISIONS FOR RISKS AND EXPENSES (RON)

	Balance at	_		
	the start of	Trans	fers**)	Balance at
	the			the end of
	financial	into the	out of the	the financial
Denomination of the provision*)	year	account	account	year
0	1	2	3	4 = 1+2-3
Provisions for receivables and payables	187,183	15,639,156	15,639,156	187,183
Provisions for risks and expenses	19,268,255		1,847,483	17,420,772
Provisions for inventories	14,485,189			14,485,189
Provision for retirement premiums	3,555,913	349,457	255,010	3,650,360
Provisions for receivables and payables	1,500,000	2,800,000	1,500,000	2,800,000
Provision for Contracts Dec. 2018	2,135,000		2,135,000	0
Provision related to 2020 contracts	11,499,301		5,647,266	5,852,035
Provision related to 2021 contracts	31,840,500			31,840,500
Provision related to 2022 contracts	0	48,204,596		48,204,596
TOTAL	84,471,341	66,993,209	27,023,915	124,440,635

3. PROFIT APPROPRIATION - RON

RON

Destination	31.12.2022	31.12.2023
Net profit to be appropriated:	14,198,145	24,069,830
- Legal reserve	0	0
- Reinvested profit	3,215,642	795,284
- Shares buy-back		
- Unappropriated profit	10,982,503	23,274,546
Out of which: - Offseting the accounting loss from previous years		
- Shareholders' current dividends	5,319,146	
- Own financing source	5,663,357	

The above appropriations were made according to official regulations on the appropriation of profit performed by the company in accordance with the law no. 31/1990 on commercial companies and law no. 232/2016 on the national defense industry.

4. ANALYSIS OF THE OPERATING INCOME (LEI)

		Fiscal year	Fiscal year
Crt.			Current
No.	Indicator	Prior year	year
1	Net turnover	315,424,444	427,484,707
2	Cost of sold goods and services rendered (3+4+5)	275,940,192	369,425,712
3	Main activities expenses	247,275,926	339,685,983
4	Auxiliary activities expenses	9,770,076	7,411,046
5	Production overheads	18,894,190	22,328,683
6	Gross result corresponding to the net turnover (1-2)	39,484,252	58,058,995
7	Selling expenses	1,768,279	1,683,346
8	General administration expenses (with acc.658)	21,867,189	28,041,983
9	Other expenses / operating income	418,825	1,170,449
10	Operating result (6-7-8+9)	16,267,609	29,504,115

5. SITUATION OF RECEIVABLES AND PAYABLES

A. SITUATION OF RECEIVABLES (RON)

	Balance on	term of liquidity	
	31/12/2023	Under a year	Over a year
1. Trade receivables	63,688,703	63,688,703	
2. Paid advances	52,217,220	52,217,220	
3. Other receivables	9,675,385	9,675,385	
4. Investment held as fixed assets			
5. Other fixed receivables			
TOTAL:	125,581,308	125,581,308	

B. SITUATION OF PAYABLES (RON)

	Balance on	maturity for balance			
		Between 1and Ov		Over 5	
	31/12/2023	Under 1 year	5 years	years	
1. Trade payables	23,687,928	23,687,928			
2. Other payables	20,820,074	16,371,304		4,448,770	
3. Payables to credit					
institutions	0	0			
4. Advance payments from					
customers	213,747,340	213,729,806	17,534		
TOTAL:	258,255,342	253,789,038	17,534	4,448,770	

GENERAL DIRECTOR
Laurian ANASTASOF

ECONOMIC AND COMMERCIAL DIRECTOR ec. ION DUMITRESCU

6 ACCOUNTING PRINCIPLES, POLITICS AND METHODS

The main accounting policies adopted in preparing these financial statements are summarized below.

General information

These financial statements have been prepared in accordance with the Accounting Regulations in conformity with the Directive IV of the European Economic Community and with International Accounting Standards, approved by the Romanian Public Finance Ministry's Order No. 2844/2016 for the approval of Accounting Regulations in accordance with the European directives. This order requires these financial statements to be prepared in accordance with:

- The Accounting Law no. 82/1991 (republished);
- The disclosure requirements contained in the FMO 2844/2016

These specific provisions stipulate that the annual financial statements are compiled based on the trial balance resulting after applying the IAS.

These financial statements have been prepared based on the historical cost convention, with the exceptions set out in the accounting policies.

Basis of accounting

The Company keeps the accounting records in lei ("RON") and prepares the financial statements in accordance with the Accounting and reporting Standards issued by the Ministry of Finance. The statements are based on the company's accounting records, drawn up on an going concern

principle and history of costs basis and modified to their current form which is in conformity with Order no. 2844/2016. The financial statements ensure the comparability with the financial statements for the previous period.

Use of estimates

The preparation of financial statements in accordance with PMFO 2844/2016 requires the management of the Company to make estimates and hypotheses that affect the reported amounts of assets and liabilities, the disclosure of contingent assets and liabilities at the financial statement preparation date and the expenses reported for that period.

Going concern

The nature of the company's main activity and the uncertainty existing in Romania regarding the outcome of current economic policies implemented in real operational conditions, enable the emergence of considerable unpredictable variations regarding future cash inflows. However, the directors believe that the Company will be able to continue its activity using the going concern principle in the near future and therefore, the financial statements have been prepared on the basis of this principle.

Conversion of transactions in foreign

The company's transactions in foreign currencies are registered at the exchange rates from the transaction date: the gains and losses resulting from the settlement of transactions in a foreign currency and from the conversion of monetary assets and liabilities in foreign currencies, are specified in the profit and loss account. Such balances are converted in lei at the exchange rates established by the end of the year.

On December 31, 2023, the exchange rate used was 1 euro = 4.9746 lei, 1 usd = 4.4958 lei.

Trade receivables

The trade receivables are registered at anticipated attainable value, which is the amount originally invoiced except for a provision for doubtful receivables. For the doubtful receivables an estimation is made based on a review of all outstanding amounts at the end of the year.

Cash and cash equivalents

These are registered in the balance sheet under cost. For the treasury flow statement, these include cash in hand, sight deposits and other short-term investments with high liquidity.

Tangible assets

(i) Cost

The cost of purchase of the fixed assets is the value of the element taken into consideration when purchasing the assets and other directly attributable costs that are incurred when bringing the assets at the present location and the necessary condition provided for their use.

The costs incurred with the maintenance and repair of fixed assets are included in the profit and loss account, as they were executed. The improvements that significantly increase the life of the assets or their technical performance are capitalized.

The fixed assets elements that are written off or sold are removed from the balance sheet together with the corresponding accumulated depreciation. Profit or loss resulting from such an operation is determined as a difference between the amount obtained and the net accounting value and are included in the operating profit for that period.

Profit or loss resulting from such an operation is determined as a difference between the amount obtained and the net accounting value and are included in the operating profit for that period. Fixed assets registered as inventory objects, including equipment and tools, are registered as expenses when put into use and are not included in the accounting value of fixed assets.

(ii) Depreciation

Depreciation is determined by linear method, in order to distribute the cost of the recorded asset during the estimated lifespan, as follows:

Buildings 40-50 years, using the linear method Other equipment and furniture 8-10 years, using the linear method Technical equipment 5-10 years, using the linear method Transportation means 5 years, using the linear method

(iii) Land

Land is registered at the value given by the measurement. Land is not depreciated as it is deemed to have an indefinite lifespan.

Intangible assets

Development expenses for IT programs

Expenses which increase and extend the benefits of IT programs beyond their description and initial lifespan are recorded as improvements and added to the original cost of the IT program. IT programs development costs recognized as assets are depreciated on a linear method basis over their lifespan, which does not exceed 3 years.

Financial assets

Our company owns financial assets not intended for trading, necessarily valued at fair value by means of profit or loss.

These assets were also valued before the application of IFRS 9 at fair value according to IFRS 39.

As a consequence, the application of IFRS 9 did not bring a value impact in the financial statements of the company, nor did the reclassification of the financial instruments held generate an impact considering that the company owns financial instruments valued as performing exposures and recognized the gains in the profit and loss account loss.

Other intangible assets

Intangible assets are not re-evaluated.

Inventories

Raw materials' inventories, materials, inventory objects are recorded at the purchase price. The cost of finished goods and of production in progress includes materials, labour force and related production costs.

The storage and picking method is FIFO.

Inventories are recorded at the lowest value between the cost and net realizable value. The cost is generally determined on the basis of the weighted average cost. The cost of finished goods and work in progress includes materials, labor force and related production overheads. Where necessary, provisions are made for slow moving or defective inventories. The net realizable value is the normal selling price, except for costs of completion and selling expenses.

Taxation

The company records the current income tax based on the net profit in the Romanian financial statements, under Romanian law on income tax.

The differences between the International Accounting Standards and the Romanian Accounting and Taxation Principles do not lead to the emergence of differences between the accounting basis of certain assets and liabilities, namely income and expenses in connection with their tax basis.

Income recognition

Income from sales is recorded when the goods are delivered to the customer at an amount that does not include commercial rebates or discounts offered.

Turnover

Turnover, excluding VAT, represents the amounts invoiced to third parties.

Turnover totaling 427,484,707 lei, is obtained as a result of activity in the field: repair and maintenance of aircraft and spacecraft (NACE code 3030).

Cost of debt

Cost for interest on all loans are registered on expenses when they are made. Interest on loans obtained for financing of construction of fixed assets are capitalized only until commissioning. Future interests are registered on costs.

Pensions and other post retirement benefits

In the normal course of business, the Company makes payments to the Romanian state in its employees' account. All employees of the Company are included in the state pension system. The company does not operate any other pension scheme or post retirement benefits and, consequently, has no other obligations related to pensions. Furthermore, the Company is not required to provide additional benefits to employees.

Liabilities

Liabilities are recorded at nominal value.

In 2023, the Company established provisions for risks and expenses. Rate exchanges related to obligations were recorded under costs.

Provisions are recognized when the Company has a legal or implicit obligation arising from past events, when in order to settle the obligation an outflow of resources is necessary, encompassing economic benefits, and when a reliable estimate can be made regarding the value of the obligation.

Provisions

In 2023, the following provisions were established:

❖ Non-deductible tax, amounting to 66,993,209 lei of which:

- o Provision for employees' participation to profit amounting to 2,800,000 lei;
- o Provision for the pension premium amounting to 349,457 lei;
- o Provision for performance guarantees given to internal customers amounting to 63,843,752 lei

Provisions amounting to RON 27,023,915 were also cancelled as follows:

- o Provision for performance guarantees granted to internal customers, amounting to 23,421,422 lei;
- o Provision for employee profit-sharing of 1,500,000 lei;
- o Provision for first retirement, amounting to 255,010 lei;
- o Provision for depreciation of fixed assets, amounting to 1,332,548 lei;
- o Provision for offset risk, amounting to RON 514,935 lei;

Warranties

The Company is not registered with any responsibility for the repair and replacement of products under warranty at the balance sheet date.

7 SHARES AND BONDS

a) Shares

shareholding structure is as follows:

ACTIONARI SHAREHOLDERS	NUMBER OF SHARES 2021	HELD PERCEN TANGE	NUMBER OF SHARES 2022	HELD PERCENTAGE
TOTAL OF SHARES	18,878,853	100%	18,878,853	100%
ROMANIAN STATE THROUGH THE MINISTRY OF ECONOMY	12,250,488	64.89%	12,250,488	64.89%
LEGAL PERSONS	2,941,077	15.5787%	2,940,361	15.5749%
NATURAL PERSONS	3,687,288	19.5313%	3,688,004	19.5351%

All shares are ranked pari passu (have equal voting rights) and have a nominal value of 2.5 RON / share.

8 INFORMATION REGARDING EMPLOYEES, ADMINISTRATORS AND DIRECTORS

a) Remuneration of directors and administrators (lei)

	Fiscal year	Fiscal year
	<u>2022</u>	<u>2023</u>
SALARIES PAID TO DIRECT	TORS	RON
ANASTASOF LAURIAN	726,813	819,167
TOTAL	726,813	819,167

BOARD OF DIRECTORS AND GSM

	2022	2023
BENCHESCU CLAUDIA	8,766	
TANASE IULIA GABRIELA	8,766	
BARBU HORATIU CATALIN	8,766	28,168
COCOS LIVIU	56,640	56,640
ANGHEL RUXANDRA RODICA	47,874	28.472
DONTU MIHAI AUREL	56,640	56.640
TIBERIU TICLEA	47,265	0
RAZVAN POPA	47,265	0
CRISTIAN MARISTEANU	609	56,640
HARALAMBIE VOICILAS	609	28,472
IOAN LUCIAN RUS	0	10,343
TOTAL	283,200	265,375

b) Employees

In the fiscal year ended on the 31^{st} December, 2023, the company had an average of 369 employees (in the fiscal year in 2022 = 356 employees).

In the normal course of business, the company makes payments to the Romanian state institutions on behalf of its employees' pensions. All company employees are members of the Romanian State pension plan. The company does not operate any other pension scheme or post retirement benefits and, consequently, has no other obligations in respect of pensions. The Company is not obliged to provide additional benefits to employees after retirement.

9 ANALYSIS OF MAIN ECONOMIC AND FINANCIAL INDICATORS

9.1. Liquidity indicators

De	enomination	Calculation formula	(A) year 2022	(B) year 2023	(B - A) Variation	Observations
	Rapid ratio (acid test)	current assets- inventories current liabilities	0.84	0.83	-0.01	must be >1
	Current ratio	<u>current assets</u> current liabilities	1.56	1.99	0.43	must be ~ 2

9.2. Risk indicators

a) Gearing ratio

		(A)	(B)	(B - A)	
Denomination	Calculation formula	year 2022	year 2023	Variation	Observation
Gearing ratio	<u>total liabilities</u> total assets	0.55	1.04	0.49	must be <35%
Leverage ratio	borrowed capital employed capital	0%	0%	0	must be <35%
Interest cover rate	gross profit + interest expenses interest expenses	6.80%	62.95%	56.15%	must not be <2

9.3. Profitability indicators

J. I Tontabile		(A) year	(B) year	(B - A)	
Denomination	Calculation formula	2021	2022	Variation	Observation
Profit ratio	<u>net profit</u> sales figure	4.51	5.63	1.12	must be > 1.8
Return on investment	<u>net profit</u> total assets	2.16	3.92	1.76	must be > 13%
Financial return	<u>net profit</u> total equity	6.22	9.74	3.52	must be >5%

9.4. Activity indicators (management indicators)

Denomination	Calculation formula	(A) year 2021	(B) year 2022	(B - A) Variation	Observation
Inventory turnover ratio	<u>sales figure</u> inventories value	1.23	1.45	0.22	inventory turnover ratio has increased
Number of storage days	average inventory*365 sales figure	277.53	235.33	-42.20	
Average cash collection of clients (IN DAYS)	<u>clients</u> daily sales	12.84	39.42	26.58	should be 30- 45 days
Days payable outstanding	average balance supplier*365 goods purchases	40.05	38.20	-1.85	
Use ratio of fixed assets	<u>sales figure</u> net value of fixed assets	3.10	3.90	0.80	must be > 1

9.5. Indicators regarding the result per share

Result per share

The result per share is calculated by dividing the net profit attributable to the shareholders by the average number of ordinary shares outstanding during the year, except for the shares repurchased by the Company during the year. There were no dilutive potential ordinary shares during the year.

	<u>2022</u>	<u>2023</u>
Net profit attributable to Shareholders - lei	14,198,145	24,069,830
Weighed average	18,278,853	18,278,853
ordinary shares outstanding during the year		
Gross profit per share	0.7768 lei/ share	1.3168 lei / share

10 OTHER INFORMATION

a) Informații cu privire la prezentarea societății

- The Company is headquartered in Brasov, 34 Hermann Oberth Street, and is constituted as a joint stock company, being founded in Romania.
- o The company's main activity is the construction and repair of aircraft.
- The shares issued by IAR SA were traded on the Bucharest Stock Exchange, the Equity Sector Standard Class actions.

b) The method used to express in the national currency the assets, revenues and expenses which are outlined in a foreign currency

The company's transactions in foreign currencies are registered at the exchange rates from the transaction date. The gains and losses resulting from the settlement of transactions in a foreign

currency and from the conversion of monetary assets and liabilities in foreign currencies, are recognized in the profit and loss account. Such balances are converted in lei at the exchange rates established at the end of the year, communicated by the National Bank of Romania.

c) Information on the income tax

Note: The reconciliation of the fiscal year result and the fiscal result, as shown in the tax declaration.

31.12.2023

1. Gross accounting profit according to declaration 101	24,069,830
2. Legal reserves	0
3. Non-taxable income	27,592,235
3.1 Other deductions	3,180,111
4. Tax non-deductible expenses	82,071,242
5 Income taxable before the tax loss	
6. Prior tax loss	
7. Tax loss (5-4)	
8. Taxable profit	75,368,726

d) Fees paid to auditors

The company signed audit contracts worth 66,313 lei in 2023, as follows:

• Contract No. 191/11.01.2019 and AA No. 1/20.12.2022 in the amount of 13,500 EUR

e) THERE ARE NO PLEDGED/MORTGAGED FIXED ASSETS IN 2023

11 CASH AND BANK ACCOUNTS (lei)

	31 Dec.2022	31 Dec.2023
Bank deposits in lei	247,073,509	16,302,233
Bank deposits in foreign currency	1,361,917	1,806,160
Other values	21,396	19,423
Cash in lei	960	62
Cash in foreign currency		
Ither investments for short time		67,514,543
Interests receivable	97, 909	163,132
TOTAL	248,555,691	85,805,553

In order to present the cash flow statements, the cash and the cash equivalents comprise the following elements:

	31 Dec,2022	31 Dec,2023
Cash, bank accounts, other values	248,457,782	18,127,878
Interests receivable	97,909	163,132
Other short-term financial investments	0	67,514,543
TOTAL	248,555,691	85,805,553

12 TRADE RECEIVABLES (lei)

	2022	2023
External trade receivables	9,480,242	8,929,939
Internal trade receivables	1,249,505	37,244,855
Advances to internal suppliers	3,344,921	43,856,592
Advances to external suppliers	379,509	8,360,628
Deposit for the SGB real estate receivable	24,770,713	17,701,093
Provisions for doubtful customers	-187,184	-187,184
TOTAL:	39,397,706	115,905,923

13 OTHER RECEIVABLES (LEI)

	2022	2023
Personnel receivables	2,400	0
VAT to be recovered	0	8,747,988
Other taxes (excise and customs duties + CCI)	362,345	574,600
Various debtors	201,480	188,385
Income tax	0	0
Receivable interest	97,909	163,132
Provision for doubtful debtors	0	0
Other receivables – VAT not due	1,910	1,280
TOTAL:	666,044	9,675,385

14 A. TRADE PAYABLES

	2022	2023
Suppliers, of which	14,409,211	22,558,055
Internal	4,517,944	13,993,001
External	9,891,267	8,565,054
Fixed assets suppliers, of which	2,344,800	1,129,873
Internal	2,344,800	1,129,873
External	0	0
Advance payments from customers	250,775,884	213,747,340
TOTAL:	267,529,895	237,435,268

B. OTHER PAYABLES. INCLUDING FISCAL PAYABLES AND SOCIAL SECURITY PAYABLES 2022 2023

State budget	37,584,183	7,373,272
of which:		
- Tax on salaries and other incomes	455,209	579,753
-Income tax	510,931	6,793,519
- TVA de plata	36,618,043	0
Social Security Budget	2,528,384	3,307,988
Contribution to health social		
insurance, labor insurance		
contribution	2,528,384	3,307,988
VAT not due		
Various creditors	4,814,313	4,497,169
Payables related to personnel	1,636,371	2,103,923
Dividends	4,194,935	3,534,017
Other debts, operational leasing	18,424	3,705
TOTAL:	50,776,610	20,820,074

C. AMOUNTS DUE TO SHORT-TERM CREDIT INSTITUTIONS (RON) = 0 LEI

15. INCOME TAX

The Company registered an income tax due for the previous concluded fiscal year worth 11,047,703 lei. The accounting gross profit was adjusted based on fiscal principles, determining the fiscal profit. The differences applied in preparing these financial statements between regulations issued by the Ministry of Finance of Romania and the accounting rules do not give rise to significant differences between the accounting value of certain assets and liabilities on the one hand, and their value established for the purposes of fiscal taxation on the the other hand.

16. EXPENSES WITH PERSONNEL (lei)

	2022	2023
Salaries and indemnities	50,979,017	60,511,747
Expenses with social security and other personnel expenses	2,364,420	2,804,753
Total	53,343,437	63,316,500

The average number of employees during the year was as follows:

TOTAL 369

17. INTEREST EXPENSES AND OTHER SIMILAR EXPENSES (lei)

	2022	2023
Losses from foreign exchange differences	1,073,348	3,716,459
Interests	3,049,986	566,897
Expenditure on discounts granted	-	-
Other financial expenses	-	-
financial leasing	-	-
TOTAL	4,168,334	4,283,356

18. CHANGES IN CURRENT ASSETS ELEMENTS(LEI)

	<u>December 31, 2022</u>	December 31, 2023	
Receivables	40,063,750	125,581,308	
Inventories	256,828,675	294,421,728	
Trade payables and other payables(-)	313,526,853	253,789,038	
TOTAL	-16,634,428	166,213,998	

19. FINANCIAL RISKS

(i) Market risk

The assets and monetary payables expressed in lei are analysed below:

	<u>December 31, 2022</u>	<u>December 31, 2023</u>
Asset	RON	RON
Monetary assets in lei	247,074,469	80,072,586
Monetary assets in foreign currency	1,361,917	1,806,160

(ii) Interest rate risk

The interest rate risk means the risk that the value of a financial instrument will fluctuate due to variations of interest rates on the market. The company did not sign foreign currency loan agreements at variable interest rates.

(iii) Credit risk

The credit risk means the risk that one of the parties who participate to a financial instrument shall fail to fulfill an obligation, which will cause the other party to record a financial loss, In the given situation the management of the company argues that there may not be situations with significant influence.

(iv) Liquidity risk

The company's policy concerning liquidity is to maintain sufficient liquidity so that it can pay its obligations on maturities' dates, The assets and liabilities are analyzed according to the period remaining until the contractual maturities.

(v) Fair values

The accounting amounts of financial assets and liabilities with maturity under one year approximates their fair value, On 31 December 2023, the fair value of short-term debts, estimated by updating future cash flows with current interest rate for similar instruments on the market, does not differ significantly, according Company's management, from the value to which these financial instruments are registered.

20. CONTINGENT LIABILITIES

Litigations and other disputes

On the date of the balance sheet, various legal actions, proceedings and investigations were open against the company, Based on the professional advice received from the legal advisors of the Company, the Company's management believes that the Company is unlikely to register any significant material obligation, arising from legal proceedings against the Company,

Onerous contracts,

The company had no concluded onerous contracts on December 31, 2023.

Other aspects concerning the contingent liabilities

Environmental regulations are under development in Romania, and the Company has not registered any obligations as of December 31, 2023 for any anticipated costs, including legal and consulting fees, site studies, design and implementation of remedial plans, regarding environmental elements, The Company's management does not consider the expenses associated with possible environmental problems as being significant,

The Company's management does not consider the costs associated to any environmental problems to be significant,

GENERAL DIRECTOR Laurian ANASTASOF

ECONOMIC AND COMMERCIAL DIRECTOR ec. Ion DUMITRESCU

	Row	No. of		(D.O.V.)
I. Data on Result	No.	units	Amounts 2	(RON)
Units with profit	B 01	1 1	24,069	020
Units with loss	02	1	24,005	7,030
Onto with 1033	02	Col total		
		2+3	Out of v	which
			For the	-
	Row		current	For
II. Data on outstanding payments	No.	1	activity	investments
A	В	1	2	3
Outstanding payments- total (row 04+08+14	0.0		0	
to 18 +22), out of which:	03	0	0	
Oustanding suppliers – total (row 05 to 07)				
out of which:	04	0		
- over 30 days	05	0		
- over 90 days	06	0		
- over 1 year	07	0		
Outstanding liabilites to the social security				
budget - total (row 09 o 13) out of which	80	0		
- Contributions to state social security due				
by employers, employees and other related				
persons	09	0		
- contributions to the health fund	10	0		
- contributions to the supplementary				
pension fund	11	0		
- contributions to the unemployment				
fund	12	0		
- other social liabilities	13	0		
Outstanding liabilities to special funds budget	14	0		
outstanding liabilities to other creditors	15	0		
outstanding taxes to the state busget not paid				
at due term	16	0		
outstanding taxes to the local budget not paid				
at due term	17	0		
bank loans not repaid at due time - total (
row 19 to 21) out of which	18	0		
- outstanding above 30 days	19	0		
- outstanding above 90 days	20	0		
- outstanding above 1 year	21	0		
Outstanding interests	22	0		
mining moor com		·		<u> </u>

I. Average number of employees		Previous year	Current year
A	В	1	2
Average number of employees	01	356	369
Actual number of employees at the end	02		
of the fiscal year, namely on 31		361	381
December			

GENERAL DIRECTOR, Laurian ANASTASOF **ECONOMIC AND COMMERCIAL DIRECTOR, ec. Ion DUMITRESCU**

Data on intangible assets	Gross values (RON)					
				Dec	creases	Final balance
Fixed assets	Row No,	Opening balance	Increases	Total	Out of which decommissioning	(col,5 = 1+2-3)
A	В	1 (1)	2 (2)	3 (3)	4 (4)	5 (5)
Intangible assets						
Set up and development expenses	01				X	
Other intangibles	02	2,364,414	8,506			2,372,920
Advances for intangible assets in progress	03					
TOTAL (rd, 01 la 03)	04	2,364,414	8,506			2,372,920
Tangible assets						
Land	05	27,660,386				27,660,386
Buildings	06	44,036,555	28,864			44,065,419
Technical equipment and machinery	07	22,759,232	834,240	482	390	23,592,990
Other equipment and furniture	08	795,440	139,080			934,520
Tangible assets in progress	09	31,974,988	9,231,664	1,002,184		40,204,468
Advances for intangible assets	10	1,205,170	885,456			2,090,626
TOTAL (rd, 05 la 10)	11	128,431,771	11,119,304	1,002,666	390	138,548,409
Rights to use the leased assets	12	63,953				63,953
Long term financial investments						
	13	5,428,997				5,428,997
NON-CURRENT ASSETS (row,						
04+11+12+13)	14	136,289,135	11,127,810	1,002,666	390	146,414,279

Depreciations RON

				Depreciation	Amortizare la sfârșitul
				corresponding to fixed	anului
			Depreciation and	assets written off,	
	Row	Opening	provisions during	adjustments charged to	
Fixed assets	No.	balance	the year	income	(column 9=6+7-8)
A	В	6 (1)	7 (2)	8 (3)	9 (4)
Intangible assets					
Set up and development expenses	15				
Other intangibles	16	2,329,565	26,022		2,355,587
TOTAL (RD, 15+16)	17	2,329,565	26,022		2,355,587
Tangible assets					
Land	18				
Buildings	19	18,565,165	1,768,045	1,332,548	19,000,662
Technical equipment and					
machinery	20	12,694,655	2,045,249	482	14,739,422
Other equipment and furniture	21	632,117	38,080		670,197
TOTAL (row 18 la 21)	22	31,891,937	3,851,374	1,333,030	34,410,281
Rights to use the leased assets	23	46,188	14,212		60,400
DEPRECIATIONS - TOTAL					
(row 17+22+23)	24	34,267,690	3,891,608	1,333,030	36,826,268

GENERAL DIRECTOR, Laurian ANASTASOF **ECONOMIC AND COMMERCIAL DIRECTOR, ec. Ion DUMITRESCU**

STATEMENT

The undersigned Horațiu – Cătălin BARBU – Chairman of the Board of Directors of IAR S,A, Company, declare on my own responsibility, under the sanction provided by art, 326 Penal Code, regarding the false statements, that, based on the information I have, I assume my responsibility for drawing up the financial statements and confirm that, to my knowledge:

- the annual financial statement for 2023 has been prepared in accordance with the FMO 2844/2016 for the approval of the Accounting regulations in accordance with the International Financial Reporting Standards (IFRS),
- the financial-accounting status as of 31,12,2023 offers a correct image and in accordance with the reality of the assets, liabilities, financial position, profit and loss account, financial performance and other information regarding the activity carried out by IAR SA, with the headquarters in Ghimbav, str, Hermann Oberth, no, 34, Braşov County, registered with the Trade Register Office of Brasov under no, J08 / 4/1991, S,R,C, 1132930, fiscal attribute R,
- the annual report 2023 prepared according to the FMO 2844/2016 and the ASF Regulation no 5/2018, correctly and completely presents the information about the company IAR SA,

Horațiu-Cătălin BARBU	••••••

CHAIRMAN OF THE BOARD OF DIRECTORS

STATEMENT

The undersigned Laurian ANASTASOF –General Manager of IAR S,A, Company, declare on my own responsibility, under the sanction provided by art, 326 Penal Code, regarding the false statements, that, based on the information I have, I assume my responsibility for drawing up the financial statements and confirm that, to my knowledge:

- the annual financial statement for 2023 has been prepared in accordance with the FMO 2844/2016 for the approval of the Accounting regulations in accordance with the International Financial Reporting Standards (IFRS),
- the financial-accounting status as of 31,12,2023 offers a correct image and in accordance with the reality of the assets, liabilities, financial position, profit and loss account, financial performance and other information regarding the activity carried out by IAR SA, with the headquarters in Ghimbav, str, Hermann Oberth, no, 34, Braşov County, registered with the Trade Register Office of Brasov under no, J08 / 4/1991, S,R,C, 1132930, fiscal attribute R,
- the annual report 2023 prepared according to the FMO 2844/2016 and the ASF Regulation no 5/2018, correctly and completely presents the information about the company IAR SA,

Laurian ANASTASOF	•••••

GENERAL MANAGER

STATEMENT

The undersigned Ion DUMITRESCU –Economic and Commercial Director of IAR S,A, Company, declare on my own responsibility, under the sanction provided by art, 326 Penal Code, regarding the false statements, that, based on the information I have, I assume my responsibility for drawing up the financial statements and confirm that, to my knowledge:

- the annual financial statement for 2023 has been prepared in accordance with the FMO 2844/2016 for the approval of the Accounting regulations in accordance with the International Financial Reporting Standards (IFRS),
- the financial-accounting status as of 31,12,2023 offers a correct image and in accordance with the reality of the assets, liabilities, financial position, profit and loss account, financial performance and other information regarding the activity carried out by IAR SA, with the headquarters in Ghimbav, str, Hermann Oberth, no, 34, Braşov County, registered with the Trade Register Office of Brasov under no, J08 / 4/1991, S,R,C, 1132930, fiscal attribute R,
- the annual report 2023 prepared according to the FMO 2844/2016 and the ASF Regulation no 5/2018, correctly and completely presents the information about the company IAR SA,

Ec. Ion DUMITRESCU	•••••

ECONOMIC AND COMMERCIAL DIRECTOR

REPORT OF THE INDEPENDENT AUDITOR

INDEPENDENT AUDITORS' REPORT

To the Shareholders of IAR S.A. BRAŞOV

Opinion

We have audited the financial statements of the company I.A.R. S.A. Brasov (the "Company"), headquartered in 34, Hermann Oberth Street, Sole Identification Code RO1123930, for the financial year closed on 31st December, 2022 and the status of the global result, the status of company capitals changes and the status of the treasury flows corresponding to the financial year closed on the afore-mentioned date, and the notes to the financial statements, including a summary of the significant accounting policies set up in accordance with the Public Finance Ministry Order No.2844 / 2016 on the approval of accounting regulations compliant with the International Financial Regulations Standards (IFRS) with subsequent modifications and supplements, provided by entry 1.1 in Annex 3 to the MoF Order No. 4268/2022.

The financial statements herein referred to concern:

-Total assets = 615,296,634 lei -Total equity = 247,277,902 lei -Financial year result-profit = 24,069,830 lei

In our opinion, the accompanying financial statements present fairly, in all material respects the financial position of the Company on December 31, 2023, its financial performance and treasury cash flows for the year ended on the mentioned date in accordance with the MF Ordinance no. 2844/2016 on the approval of the accounting regulations as per the International Financial Reporting Standards (IFRS).

Basis for the opinion

We conducted our audit in accordance with the International Standards on Auditing ("ISA"), EU Regulation no. 537 of the European Parliament and Council (hereinafter named "The Regulation") and Law no. 162 / 2017 on the statutory audit of the financial statements and of the consolidated yearly financial statements.

Our responsibility based on these standards are explained in detail in the section *The Auditor's Responsibilities in Auditing the Financial Statements* in our report.

We are independent of the company, according to the *Code of Ethics for Professional Accountants (the IESBA Code)* issued by the Council for International Standards of Ethics for Accountants in conjunction with the relevant ethical requirements to the audit of financial statements in Romania and we met all other ethical responsibility, in compliance with these requirements and the IESBA Code.

We believe that the audit evidence that we have obtained are sufficient and appropriate to provide a basis for our opinion.

The key aspects of the audit

The key aspects of the audit are those issues that, in our professional reasoning, had the greatest importance to audit the financial statements of the current period. These issues were addressed in the context of the overall financial statement audit and in forming our opinion on them and we do not provide a separate opinion on these aspects.

Revenue recognition

Risk: due to the nature of the company activity, production of long-term qualifying assets manufacturing, there is a risk that the income be acquired on delivery and not pro rata with its implementation as stipulated in IAS 11 - long-term contracts.

Our response: We have identified and tested the verifications that appear on customers-incomes financial flows and found that they are operational and present no deviations. We made additional detailed tests to ensure that the revenue is recognized in the correct financial period in accordance with the IFRSs.

Our audit procedures to address the risk of significant material misstatement related to the revenue recognition, which was considered a significant risk included:

- tests of verifications, the delivery terms, the sales prices of its production;
- comparing these data on terms and prices with contracts
- a detailed analysis of the income and its recognition period based on shipping documents and expected results of our knowledge related to the branch of activity following the movements and comparing them with our expectations.

Provisions for risks and charges

Risk: Due to the specific sales activity dependent on a small number of customers and to the long-term contractual agreements there are risks independent of the activity itselfof the Company to delay or cancel orders.

Our response: During the he audit, we addressed the adequacy and recognition in the selected period of the costs and provisions in accordance with IAS 37 - Provisions, Contingent Liabilities and Contingent Assets and found that the assumptions and criteria used by the management to determine the provisions for risks and charges recognized in the financial statements are adequate.

We have identified the criteria for recognition as detailed in the calculation of the Company's management regarding future risks in the performance of contracts concluded during the audited period. The recognition criteria are logical and prudent approaches of the company's management on the risks inherent in the conditions of an economy insufficiently stabilized and taking into account possible changes in the implementation of the budget in future years.

The components audit team performed extensive audit procedures regarding the recognition and measurement of provisions for risk related to the respective components.

The audit team identified the completeness and accuracy of provisions for risks and charges as a significant risk in the audit, reviewed the audit procedures performed by teams on the components and discussed with the company management on the criteria for recognition.

Assessment of the production in progress

Risk: due to the nature of the company activity, the production of long-term qualifying assets manufacturing, there is a risk to over or undervaluate and the reporting of the production in progress influence the current financial result of the company's activity and thus its business continuity.

Our response: During the audit, we approached the recognition in the selected period of the achieving production costs and checked the criteria used by the management to evaluate and recognize it in its financial statements (IAS -2) noting that they were appropriate.

We checked the criteria for recognition as detailed in the calculus on production orders in progress, by the company management, we reviewed the procedures and found that they may not have significant deviations. The assessment of the production in progress was carried out at the cost of production, which is lower than the net achievable value under normal conditions of operation of the company.

Other information – The Board of Directors' Report

The members of the Board of Directors are responsible for preparing and presenting other information. The respective other information contain also the Board of Directors' Report but they do not contain the financial statements and the auditor's report with regard to the former and nor do they contain the non-financial statement, as the latter is presented separately.

Our opinion with regard to the financial statements does not cover such other information and, except for the case when it is mentioned explicitly in our report, we do not formulate any conclusion ensuring such information. In the audit of financial statements for the year ended December 31, 2023, our responsibility is to read the respective information and, in doing so, to assess whether the respective information is significantly divergent from the financial statements or from the information we acquired during the audit, or whether they seem to be significantly flawed.

With regard to the Board of Directors' Report, we have read and report if this was set up in all its significant aspects, as per the Ministry of Finances Ordinance no. 2844/2016, paragraphs 15-18 of the Accounting Regulations compliant with the International Financial Reporting Standards (IFRS).

Based on the work carried out, during the auditing of the financial statements, we report that:

- **a)** the information presented in the Board of Directors' Report for the yeea the financial statements have been made are in compliance with the financial statements in all its significant aspects;
- **b**) the Board of Directors' Report was set up, in all material respects, as per the MFOrdinance no. 2844/2016, paragraphs 15-18 of the Accounting Regulations on annual financial statements in accordance with International Financial Reporting Standards (IFRS).

In addition, based on our knowledge and understanding with regard to the Company and its environment, acquired during the audit of financial statements for the year ended on December 31, 2023, we have not identified significant distortions in the Board of Directors' Report. There is nothing for us to report on this matter.

The responsibilities of management and of the people charged with governance of the financial statements

The Company management is responsible for the preparation and fair presentation of the financial statements in accordance with the IFRSs and for such internal verification that the management deems necessary to enable the preparation of the financial statements free of significant material misstatement, whether due to fraud or error.

In preparing the financial statements, the management is responsible for assessing the company's ability to continue its operation, showing, if the case, aspects of business continuity and using the accounts based on contonuing the activity, unless the management either intends to liquidate the company or to downsize its operations, or has no realistic alternative beyond.

The people charged with governance are responsible for reviewing the Company's financial reporting process.

The auditor's responsibilities in an audit of financial statements

Also:

Our goals are to obtain reasonable assurance on whether the financial statements as a whole are free from material misstatement, whether due to fraud or error, as well as to issue an auditor's report which includes our opinion. Reasonable ensurance is a high level of ensurance, but there is no guarantee that an audit conducted in accordance with the ISAs will always detect a significant material misstatement, if any. Distortions can be caused either by fraud or error and are considered significant if it can be expected, reasonably, that they, individually or in aggregate, will influence the economic decisions of users made on the basis of these financial statements.

As part of an audit in accordance with the ISAs, we exert the professional judgment and maintain the professional skepticism throughout the audit.

• We identify and assess risks of significant material misstatement of the financial statements, due either to fraud or error, and execute audit procedures in response to such risks and obtain sufficient appropriate audit evidence to provide a basis for our opinion. The non-detection risk of that a significant material misstatement due to fraud is higher than the non-detection of a significant material misstatement due to error because fraud may involve collusion, forgery, deliberate omissions, misrepresentations and avoiding internal control.

- We understand the internal control relevant to the audit, in order to design audit procedures appropriate in the circumstances, but not for the purpose of expressing an opinion on the effectiveness of the internal control of the Company.
- We assess the appropriateness of the accounting policies used and the reasonableness of accounting estimates and related disclosures made by the management.
- We draw a conclusion on the appropriateness of the use by the management of the accounting on a going concern basis and determine, based on the audit evidence obtained, whether a material uncertainty exists regarding events or conditions that may cast significant doubt on the ability of company to continue in operation. If we conclude that there is a significant uncertainty, we must note in the auditor's report the presentations related to the financial statements or, if these disclosures are inadequate, to change our opinion. Our conclusions are based on the audit evidence obtained until the auditor's report date. However, future events or conditions may cause the Company to no longer operate under the going concern principle.
- We assess the presentation, structure and general content of the financial statements, including disclosures, and whether the financial statements reflect main transactions and events in a manner that achieves a fair presentation.
- We communicate to the people responsible for governance, among other things, the planned scope and timing of the audit and the main audit findings, including any significant deficiencies in the internal control that we identified during the audit.
- We also provide the people responsible for governance a statement that we complied with the ethical requirements relevant to independence and that we communicated all relationships and other matters which might be assumed, reasonably, to affect our independence and, where appropriate, the related safety measures.
- The matters communicated between us and those charged with governance determine which are the most important aspects to audit the financial statements of the current period and are therefore key audit issues. We describe these issues in the auditor's report, unless laws or regulations prohibit public disclosure of their appearance or where, in extremely rare circumstances, we determine that they should not be communicated in our report as envisaged reasonably that the public interest overcome the negative consequences of this communication.

Report on other legal and regulatory provisions

We were appointed by the General Meeting of Shareholders on December 16, 2022 to audit the financial statements of IAR S.A. BRASOV The uninterrupted total duration of our commitment is 4 years, covering the financial years ended December 31, 2022 - 2025.

We confirm that:

In conducting our audit, we have maintained our independence from the audited entity.

We have not provided the Company with the forbidden non-audit services referred to in Article 5 para. (1) of the EU Regulation No.537 / 2014.

Report on compliance with the Delegated Regulation (EU) 2018/815 of the Commission (Regulatory Technical Standard on the European Single Electronic Reporting Format or ESEF)

We carried out a reasonable assurance mission on compliance with the Delegated Regulation (EU) 2018/815 of the Commission applicable to the financial statements included in the annual financial report of IAR S.A. BRASOV (the Company) as presented in the digital files.

The responsibility of the management and persons responsible for governance for the Digital Files prepared in accordance with ESEF

The management of the Company is responsible for the preparation of the Digital Files in accordance with the ESEF. This responsibility includes:

• designing, implementing and maintaining relevant internal control for the application of ESEF;

• ensuring compliance between the Digital Files and the financial statements that will be published in accordance with Order no. 2844/2016 with subsequent amendments.

Those charged with governance are responsible for overseeing the preparation of Digital Files in accordance with the ESEF.

The Auditor's Responsibility for Auditing Digital Files

We have the responsibility to express a conclusion on the extent to which the financial statements included in the annual financial report are in accordance with the ESEF, in all material respects, based on the evidence obtained.

Our reasonable assurance engagement was performed in accordance with International Standard on Assurance Engagements 3000 (Revised), Assurance Engagements Other than Audits or Reviews of Historical Financial Information (ISAE 3000) issued by the International Auditing and Assurance Standards Board.

A reasonable assurance engagement in accordance with ISAE 3000 involves performing procedures to obtain evidence about compliance with the ESEF. The nature, timing, and extent of the procedures selected depend on the auditor's judgment, including the assessment of the risk of material deviations from the provisions of the ESEF, whether due to fraud or error.

A reasonable assurance engagement includes:

- obtaining an understanding of the Digital File preparation process in accordance with ESEF, including the relevant internal controls;
- reconciliation of the Digital Files with the Company's audited financial statements that will be published in accordance with Order no. 2844/2016 with subsequent amendments.
- evaluating whether all financial statements that are included in the yearly financial report are drawn up in a valid XHTML format.

We believe that the evidence obtained is sufficient and adequate to provide a basis for our conclusion. In our opinion, the financial statements for the financial year ended 31 December 2023 included in the annual financial report and presented in the Digital Files comply, in all material respects, with the requirements of the ESEF.

In this section we do not express an audit opinion, a review conclusion or any other assurance conclusion on the financial statements. Our audit opinion on the financial statements of the Company for the financial year ended 31 December 2023 is included in the Report on financial statements section above.

Brasov 12.03.2024

On behalf of the auditing company:

MACAVEIU CONSULT SRL located in BRASOV, 66, Grivitei Street, Block of flats 4, ap.1, Registered with the Auditing Companies' Electronic Public Registry under no. 211/2001.

Ioan Macaveiu Financial Auditor

Registered with the Financial Auditors' Electronic Public Registry under no. 276/2001.