Annual Report

For the year ended at 31st of December 2021

This yearly report is prepared in accordance with FSA Regulation no.5 / 2018 for the period ended as at 31 December 2021.

Date of Report: 22 February 2022

Name of the legal entity: UniCredit Bank S.A.

Corporate address: Romania, Bucharest, no. 1F, Expozitiei Bd., 1st

District

Corporate Contact Details: Tel +40 21 200 2000

Website: www.unicredit.ro

Email: infocenter@unicredit.ro

Trade Register Registration Number: J40/7706/1991

Sole Registration Code: RO361536

Bank Register No: RB-PJR - 40 - 011/1999

Operator of personal data no.

ANSPDCP:

10964

Subscribed and paid-up share capital: RON 455,219,478.30

The regulated capital market on which

the issued bonds are traded:

Bursa de Valori Bucuresti (BVB) - Bucharest Stock

Exchange (<u>www.bvb.ro</u>)

Main characteristics of the bonds issued

by UniCredit Bank S.A.:

28,050 corporate bonds having a nominal value of RON 10,000/bond, market symbol UCB22 (ISIN

ROUCTBDBC030).

(http://www.bvb.ro/FinancialInstruments/Details/ FinancialInstrumentsDetails.aspx?s=UCB22)

18,350 corporate bonds having a nominal value of RON 10,000/bond, market symbol UCB24 (ISIN

ROUCTBDBC048).

(http://www.bvb.ro/FinancialInstruments/Details/ FinancialInstrumentsDetails.aspx?s=UCB24)

Contents:

1.	Analysis of the Bank's activity	.3
1.1.	Company's presentation	.3
1.1.1.	Main results of the Group's activity and significant transactions	.3
1.1.2.	Assessment of the Bank's technical level	.4
1.1.3.	Assessment of the technical and material supply activity (internal and external sources).	. 5
1.1.4.	Assessment of sales activity	.5
1.1.5.	Assessment of the Banks' respectively Group's personnel and related aspects	.9
1.1.6.	Assessment of the issuer activity on the environment	.9
1.1.7.	Assessment of research and development	.9
1.1.8.	Assessment of the business of the company on risk management	10
	Main events, factors of uncertainty that can affect the Group's liquidity compared to us year	14
1.1.10	. Integrity and Corporate Social Responsibility	16
2.	Tangible and intangible assets of the Group	18
3.	Capital Market for the bonds issued by the Bank/Group	18
4.	Changes which impact the Shareholders equity and Management of the Group	19
4.1.	Changes in the administration of the Group	19
4.2.	Increase of share capital. Changes in the shareholders' equity of the Bank	21
5.	Consolidated and separate financial statements	22
5.1.	Assets, Liabilities and Equity statements	22
5.2.	Income statement	27
5.3.	Cash flow statements	29
5.	ANNEXES	32
5.1.	Changes in the Constitutive Deed	
5.2.	List of Bank's subsidiaries and its controlled entities	
5.3.	Related parties' lists	
5.4. or indi	Statements of the Supervisory Board and Management Board members regarding directirect interests in entities	t
5.5.	Annexes related to the members of the Supervisory Board and Management Board CVs	
5.6.	Annexes related to changes in Supervisory Board and Management Board composition	
5.7.	Compliance statement	
5.8.	Financial statements and auditor's report	

1. Analysis of the Bank's activity

1.1 Company's presentation

UniCredit Bank S.A. (the "Bank") is part of UniCredit Group SpA, which owns 13 banks in Europe and has a portfolio of more than 15 million customers in the region, being one of the main financial institutions in Romania. The Bank provides retail and commercial banking services in Romanian Lei ("RON") and foreign currency for private individuals and companies. These include: accounts opening, domestic and international payments, foreign exchange transactions, working capital finance, medium and long term credit facilities, retail loans, bank guarantees, letter of credits and documentary collections.

UniCredit Bank S.A. (the "Bank"), having its current registered office is in Bucharest, 1F Expozitiei Boulevard, District 1, Romania. The Bank was established as a Romanian commercial bank as Banca Comerciala Ion Tiriac S.A. in 1991, which merged with HVB Bank Romania SA on 01.09.2006, resulting Banca Comerciala HVB Tiriac S.A. As a result of the merger by absorption of the former UniCredit Romania S.A. (the absorbed bank) by Banca Comerciala HVB Tiriac S.A. (the absorbing bank), the Bank is licensed by the National Bank of Romania to conduct banking activities.

UniCredit Bank S.A. is a joint stock company incorporated in 1991, registered with the Trade Register Bucharest under number J40/7706/1991, sole registration number (CUI) RO361536, registered with the Banking Register under number RB-PJR-40-011/1999, having EUID ROONRCJ40/7706/1991

(http://www.bnro.ro/files/d/RegistreBNR/InstitCredit/ban1 raport.html).

As of 31 December 2021, UniCredit Group (the "Group") consists of UniCredit Bank S.A. (the "Bank") as parent company, and its subsidiaries, UniCredit Consumer Financing IFN S.A. ("UCFIN"), UniCredit Leasing Corporation IFN S.A ("UCLC") and Debo Leasing SRL ("DEBO" - company liquidated during December 2021) and UniCredit Insurance Broker S.R.L ("UCIB"). Further details are available in the *Reporting entity note* presented in the *notes to the consolidated financial statements for the period ended 31 December 2021.*

The businesses of the subsidiaries and the percentage stake of the Bank in its subsidiaries are presented within the *Consolidated financial statements, prepared in accordance with IFRS, as endorsed by EU for the period year ended at 31 December 2021.*

As at 31 December 2021 the Group carried out its activity in Romania through its Head Office located in Bucharest and through its network, having 147 branches (31 December 2020: 148) in Bucharest and in the country.

1.1.1 Main results of the Group's activity and significant transactions

During 2021, UniCredit Group (the "Group"), consisting of UniCredit Bank S.A. (the "Bank") and its subsidiaries, proved to be one of the Group's growth engines in Eastern Europe with a solid performance despite the challenges caused by the pandemic context.

2021 was a year in which UniCredit Romania showed a strong focus on its digital agenda, with the aim of digitizing companies, but also individuals. The Mobile Banking application - an essential channel for interacting with the bank and a central digital tool in UniCredit Bank's offering has been enriched with new features such as "Add money", mCash, the

ShopSmart cashback program and the possibility of issuing the bank's first virtual debit cards.

UniCredit Group Romania has obtained a consolidated net profit of RON mil 806 in 2021 (UniCredit Bank: RON mil 639), a increase of 59.87% (UniCredit Bank: 58.4%) compared with the same period of the previous year generated by the decrease in provisions for credit risk and higher operating income.

After a year 2020 with difficult market conditions in the pandemic context, year in which UniCredit Bank S.A had a very prudent risk approach, lending accelerated significantly, both for companies and individuals, new volumes financed being significantly higher than the similar period of last year.

The cost of credit risk improved due to the quality of the loan portfolio, significant recoveries and the resumption of payments from customers who benefited from their suspension in the context of the pandemic, and while non-performing loans' ratio decreased gradually.

UniCredit Group Romania had registered in 2021 RON mil 2,135 consolidated operational income, increasing by 2.68% compared with the year 2020, on the back of higher net fee and commission income and net interest income, following the increase of commercial volumes. The operational expenses in amount of RON mil 1,009, registered an increase of 11.47% as compared with previous year, mainly due to the increase of the expenses with the contribution to the resolution fund and of various other expenses impacted by higher inflation (including salary expenses).

UniCredit Romania Group's financial indicators show a solid position: the annualized return on equity (ROE) at 13.30% and annualized return on assets (ROA) reached 1.49% at the end of 2021. Cost-income ratio was at 47.26.

1.1.2. Evaluation of the technical level of the Bank

Digital transformation continued to be a strategic direction and a priority for the Group in 2021 as well, with particular focus on process automation, implementation of paperless workflows and expanding the usage area for digital signatures, optimisation of front-end systems and expanding the functionalities available in the Mobile Banking application. Through investments in mobile banking, Contact Center, internet banking and paperless branches, the Bank continued to promote solutions allowing customers to purchase diversified banking products through a 100% online flow, perform remote operations and, last but not least, make use of the Bank's special offers. Specifically, in 2021, new versions of the Business Mobile and Mobile Banking applications were implemented, with upgraded design, additional functionalities and improved menu, integrating the customers' suggestions and the latest technologies. Through the new functionalities introduced in the Mobile Banking applications, individual customers have access to information on their accounts, cards, credits and savings products with UniCredit, and they can perform operations in an easier and faster manner (balance checks, free push alerts, instant card blocking/unblocking, modifying limits for POS, ATM or internet card payments, UniCredit credit cards and loan reimbursements, currency exchange, setting up or cancelling deposits on term or savings accounts, etc.). The existing portfolio of solutions was supplemented with Google Pay payments (in addition

to the already available Apple Pay), card-less cash withdrawals from the bank's ATMs (the mCash feature in Mobile Banking), the possibility to withdraw Euro using the card from certain ATMs of the bank, issuing of virtual debit cards and, last but not least, the special offers module through the ShopSmart cashback programme. Last but not least, the features of the loana chatbot (virtual voice guide) in the call center continued to be developed, as the chatbot helps customers get quick answers to their queries and, moreover, solve some of their requests (e.g. automatic card activation).

1.1.3. Assessment of the technical and material supply activity (internal and external sources)

The technical and material provisioning activity is not significant for the Bank and for the Group.

1.1.4. Evaluation of the sales activities

The very good recovery pace that the economy during 2021 supported the recovery of private consumption and, implicitly, of the financing activities, which, in turn, led to a very good evolution of the activity of UniCredit. Along this whole period, the solid position allowed the Group to continue in supporting its customers with diversified financing products, and also by measures for those customers who were affected by the Covid19 pandemic. UniCredit Bank S.A. also sought to contribute to the recovery of the economy through special financing terms offered within the context of the various guarantee agreements it is part of, and by participating in the state aid schemes, in order to offer support to the companies affected by the consequences of the pandemic; for instance, credit facilities were offered using own funds and state guarantees to companies in many business sectors through the IMM Invest Programme and the AGRO IMM Invest Subprogramme. UniCredit approach to digitalisation continued to be proactive and promote innovative digital solutions to customers.

In the retail field, UniCredit Bank S.A. continued to expand the range of products and services by adding new solutions and offers for savings, crediting, insurance products, as well as new digital solutions addressing the specific needs of the Bank's individual customers.

The Mobile Banking application has become a key channel for interacting with the Bank and, as a result, a central digital tool in the offer of UniCredit Bank. A number of new features were launched in 2021 to facilitate 100% digital interaction, among which Google Pay payments (in addition to Apple Pay, which was already available); the "Add Money" feature that allows customers to transfer amounts from their accounts in other banks to UniCredit Bank using a debit card or a credit card issued by those banks; card-less cash withdrawals from the Bank's ATMs (the mCash feature in Mobile Banking); the possibility to withdraw Euro from some of the Bank's ATMs using the card; the issuing of virtual debit cards and, last but not least, the ShopSmart cashback programme, which helps customers access discounts with more than 100 famous retailers when paying by UniCredit card.

One of the star products in 2021 was the mortgage loan, given the developments on the real estate market. UniCredit supported its customers in their important decision to buy a new home, providing several solutions, such as the Green Home Loan (a real estate financing product with a fixed interest rate for the first five years); participation in the

Noua Casa guarantee programme; the campaign offering a new home present - a prize amounting to net 2,000 Lei offered to customers meeting the requirements of the campaign, or the promotional offer available as of September 1 for the mortgage loans with variable interest rates, offering one of the best interest margins on the market. In November 2021, UniCredit Bank launched the first Mortgage Center in Bucharest - a branch exclusively dedicated to mortgage loans. Mortgage Center has a team of banking specialists that have a vast experience with the complex flows related to purchasing real estate and mortgage crediting, and very good knowledge of the related market. The opening of the branch specialising in mortgage financing comes in addition to the services related to granting the mortgage loans offered by the bank in all its branches everywhere in the country, as an answer to the needs identified among the customers of having a one-stop-shop to manage contacts and solve their application and benefit from dedicated expertise, given that mortgage products are more complex, and the crediting process requires a higher level of expertise.

Furthermore, two new products were launched during the year for the Bank's customers, developed by Allianz-Tiriac under its strategic partnership with UniCredit – namely life insurance with an investment component, in Euro - Premium Invest (available as of February 2021), and life insurance with a cost starting at 10 Lei per month - Umbrella (available as of November 2021).

Concerning the commercial activity in the business segment, UniCredit Bank continued to offer special financing conditions in 2021 within the context of the various guarantee agreements that the Bank is operating; thus, customers could benefit from the advantages, in terms of costs and collaterals required, to help them better respond to the challenges brought about by the pandemic context.

Specifically, the European Investment Fund extended the period for granting the financial support measures within the context of the situation caused by Covid-19 by 31 December 2021; these measures include the possibility to grant working capital loans to SMEs and mid-cap companies in the Central and East European region, with 80% EIF guarantees and simplified eligibility criteria. These new measures extended the applicability of the InnovFin guarantee to include large mid-caps, extending the eligibility base covering the already envisaged companies (SMEs or mid-cap companies). In addition, with a view to supporting the efforts of taking in digital technologies, the InnovFin guarantee was extended to cover financing for the digital transformation of companies. The transaction benefited from the support of Horizon 2020, the EU framework programme for research and innovation, and of the European Fund for Strategic Investments - the essence of the Investment Plan for Europe. These new measures allowed UniCredit to offer support for companies in Romania and 8 other countries in Central and Eastern Europe: Bosnia and Herzegovina, Bulgaria, Croatia, Czech Republic, Hungary, Serbia, Slovakia and Slovenia.

In addition, in 2021, UniCredit Bank S.A. continued to:

provide access for small and medium-sized companies to financing with 60% of the loan value guaranteed through the SME Initiative - a guarantee instrument accessed by UniCredit Bank from the European Union. The transactions are supported by the European Union through the SME Initiative Programme, funded by the EU through the EAFRD and Horizon 2020, by the European Investment Fund, and by the European Investment Bank. Thus, eligible companies have access to financing guaranteed

through a financial guaranteeing instrument, and can use bank financing under convenient terms for setting up new companies, expanding their current activity, strengthening their activity or implementing new projects, including by approaching new markets;

- offer farmers, agricultural holdings and agricultural cooperative companies, and groups of farmers working capital and investment financing, with a Fund of Funds guarantee of 50%, amounts from the EAFRD, through the National Agriculture and Rural Development Programme, together with funds from the national budget;
- ▶ provide micro companies with a Lei financing programme to fund running expenses, amounting to maximum 25,000 Eur (Lei equivalent), with 80% of the credit amount guaranteed through EaSI (an instrument accessed by UniCredit Bank from the EU through the European Investment Fund, part of European Investment Bank Group);
- finance small and medium-sized company customers who have a turnover up to 3 million Euro by providing loans for their running expenses, with a reimbursement schedule and a 50% COSME Loan Guarantee Facility. COSME is a financial guarantee instrument offered by the EIF, supporting the growth of companies and the research and innovation process.

Furthermore, in 2021, UniCredit Bank S.A. started implementing the credit facility with a Cultural and Creative Sector guarantee through the European Investment Fund, which is a financial guarantee instrument supporting convenient financing for SME customers operating in the eligible sectors. Within the context of the Covid19 pandemic, the EIF implemented some improvements in terms of the guaranteeing percentage for the standard products: 90% in the case of transactions carried out during the Covid19 support period (up to 31.12.2021), compared to 70% for the transactions performed outside the Covid-19 support period.

One significant line of development in the Bank's activity is the participation in the local risk sharing schemes provided by the Romanian state to offer support to the companies impacted by the consequences of the pandemic. Thus, in 2021, through the IMM Invest Programme and the AGRO IMM Invest Sub-programme, credit facilities using own funds and state guarantees were granted to companies operating in several business sectors such as production, constructions, agriculture, food industry, IT, transports and others. Furthermore, the Bank funded the SME and large enterprise customers through the EximBank Guarantee, which is a state aid granted under the provisions of the EC Communication on the Temporary framework for state aid measures to support the economy within the context of the current Covid19 pandemic. The guarantee percentage is 50% or 90%, depending on the type of loan. One example in this sense is the financial package structured by UniCredit Bank and EximBank to ensure the necessary cash for the current activity of Pigna Romania Impex, a leader on the Central and Eastern European market of school notebook and office supply production. Specifically, in May 2021, the company received a 5-million Lei loan from UniCredit Bank, 90% of which guaranteed by EximBank, within the COVID-19 state aid scheme for large companies.

In the corporate segment, UniCredit Bank S.A., through its Corporate Finance Advisory team, proved its capacity to serve the customers and leadership on the Romanian M&A market by providing advisory services for Brasil Foods regarding the sale of its subsidiary Banvit Foods SRL to Aaylex System Group SA, one of the largest vertically integrated producers of poultry in Romania. Furthermore, UniCredit Group, through the CEE Corporate Finance Advisory team and with the support of the local team at UniCredit Bank S.A., provided advice to Credit Agricole SA regarding the sale of its Romanian branch to VISTA Bank.

UniCredit obtained several awards in 2021 in recognition of the banking services it offers. Thus, for the third consecutive year, the Euromoney Cash Management Survey 2021 acknowledged UniCredit as the best cash management service provider in eight countries, including Romania. Moreover, the Group maintained its market leader position on the Central and Eastern European market, and improved its ranking compared to 2020 and its leader position in nine countries, including Romania. The results come from a multiannual investment strategy envisaging investments in service digitalisation, the ecommerce platform of UniCredit and the e-payment platform, in line with the strategic goals of the Group to optimise digital instruments, following the industry trends, while remaining open and responsive to the changing needs of the customers. Other honouring awards that reinforce our powerful position on the banking services market came from Euromoney - within the 2021 Excellence Awards, where UniCredit was acknowledged as the "Best bank for consulting services in Central and Eastern Europe", and also within 2021 Euromoney's Trade Finance Survey, where, for Romania, UniCredit obtained recognition in the "Market Leader" and "All Services" categories.

Regarding UniCredit Consumer Financing IFN S.A activity, the company focused in 2021 on accelerating digitalisation, cross sell, efficiency improvement, aiming to increase electronic signature usage rates, increase automated processes and the cross-sell rate on other products. As a result, the dynamic price process was launched (monthly change of interest rates depending on the customer collecting or not their salary in UniCredit), and the POS channel strategy was reviewed to ensure expansion of the network and increase profitability. Furthermore, cross sell processes (cross selling of cards and loans), as well as campaigns were launched. Concerning loyalty schemes for our customers, a new module of special offers on UCFin credit cards (Shop Smart) was launched. In preparing for 2022, the focus will be on increasing the number of strategic partners and sale channels (brokers, contact center), simplified digital flows and new digital features, with a view to improving customer experience.

In 2021, **UniCredit Leasing Corporation IFN S.A.** maintained its leading position on the financial leasing market, and digitalization continued to be an essential direction for the company. Thus, UniCredit Leasing Corporation IFN SA became the first leasing company in Romania to offer its corporate clients the possibility to obtain a qualified electronic signature, the enrollment for qualified electronic certificates valid for 3 months being facilitated by the company without additional costs for the clients. These qualified certificates allow the clients to quickly sign the contractual documentation using a qualified electronic signature issued by an authorized provider in Romania, with the clients having the opportunity to choose how they want to interact with the company, in the branch or remotely, through alternative channels. Thus, UniCredit Leasing customers

benefit from time and cost advantages and a modern and context-appropriate way to interact.

1.1.5. Assessment of the Banks' respectively Group's personnel and related aspects

As of 31 December 2021, UniCredit Bank S.A. had 3,001 full-time employees, and consolidated with UniCredit Leasing Corporation IFN S.A and UniCredit Consumer Financing IFN S.A had 3,358 full-time employees.

UniCredit Bank S.A. is permanently concerned with the training and professional development of the employees, organizing courses both for the improvement of the technical knowledge and of the specific competences of the banking activity.

In respect of the trade union aspect, 1,484 (49% employees of the Bank) are members of the Trade Union.

Description of the relationship reports between management and employees, and any conflictual elements related to these reports

The annual performance evaluation represents the completion of a continuous dialogue process that takes place throughout the year between the manager and the employees. A correct understanding of performance and expectations helps employees to identify the right path to reaching their maximum potential, in the most efficient way possible: Performance Evaluation.

Meanwhile, within the organization, professional training courses have been held for development of the managerial competences of managers, which aimed mainly at aspects related to employees' motivation, providing feedback, efficient management and organisation of teams, as well as activities regarding the improvement of performance and employees productivity, motivation, their commitment and cooperation between employees, as well as between managers and employees.

1.1.6. Assessment of the issuer activity on the environment

There are no (existing or future) litigations regarding the breach of environment protection legislation.

1.1.7. Assessment of research and development

The research and development activity of UniCredit Bank Group, including the know-how received from UniCredit Spa Group, was mainly directed to improvement of efficiency and productivity of:

- Products and services offered to customers;
- Risks management systems;
- Internal control systems;
- Financial accounting systems;
- Management information system;
- IT systems;
- Human resources management programs;

Decision making systems.

1.1.8. Assessment of the business of the company on risk management

UniCredit Bank S.A. continued to carefully analyze the actual and potential risks, reflecting the appropriate level of provisioning and capital requirements calculation.

UniCredit Bank S.A. aimed to develop a holistic framework for the management of significant risks – credit risk, market risk, operational risk, liquidity risk, reputational risk, business risk, strategic risks and real estate investment risk – taking into account the correlations and interdependences between different risk types.

The main risks to which the UniCredit Group is exposed are:

1.1.8.1. Market risk and Interest rate risk

Interest rate risk is the exposure of a bank's financial condition to adverse movements in interest rates.

Interest rate fluctuations can be a source of profitability and shareholder value, but also represent a threat to the Bank's earnings and capital base. Variable interest rates influence the level of earnings by changing interest income and expenses as well as other interest-sensitive income and operating expenses; they also impact the Bank's underlying value by generating variations in the net present value of assets, liabilities and off balance sheet instruments. In view of that, UniCredit Bank has implemented risk management processes that maintain interest rate risk within prudent levels.

The management of the interest rate risk in the banking book aims to optimize, in an ongoing scenario, the risk/return profile and long term value creation while reducing adverse impacts on Bank's earnings and regulatory capital coming from interest rates volatility.

The UniCredit Group monitors the exposure to interest rate risk by using a system of indicators and associated limits: duration gap, basis point value, VaR component for the interest rate risk in the banking book, net interest income sensitivity and economic value sensitivity. The two indicators: net interest income sensitivity and economic value sensitivity are included in the Bank's risk appetite.

1.1.8.2. Credit risk

UniCredit Group is exposed to credit risk representing the risk of negative impact on revenues generated by debtors not fulfilling the contractual obligations of loans granted on short, medium or long run.

UniCredit Group manages this risk through a set of comprehensive measures, both at transaction and debtor, and at global level, related to:

- Identifying, measurement and adequately management both of credit risk in general, and sub-categories of credit risk in particular;
- Adequate credit risk management by applying risk mitigation techniques and by optimizing risk-weighted assets;
- Periodically monitoring of credit products in order to identify high-risk products and take specific measures to reduce the risk;

- Monitoring, based on its polices and processes of the counterparties risk profiles to which the Bank grants credits, and any other factor that can trigger the default, including the foreign currency risk for unhedged borrowers.
- Computation of expected credit loss (ECL), in accordance with the legislation in force on International Financial Reporting Standards (IFRS9) and in conjunction with the provisions of UniCredit Group policies;
- Capital allocation for unexpected credit risk losses, in accordance with regulatory requirements and UniCredit Group regulations;
- Regular monitoring of the credit risk profile, in order to ensure framing the specific indicators for measuring credit risk within the limits established in risk appetite framework.
- Starting with 2021, it was implemented the new definition of default (new DoD), in accordance with the requirements of EBA Guide GL / 2016/07 on the application of the definition of default and in conjunction with the requirements of the National Bank of Romania Regulation no. 5/2013 on prudential requirements for credit institutions, with subsequent amendments and completions.
- Thus, at local level were implemented the significance thresholds of the obligations from past due loans for retail and non-retail exposures set up by Regulation no. 5/2018 amending and supplementing the Regulation of the National Bank of Romania no. 5/2013 regarding prudential requirements for credit institutions.
- During 2021, PD models on all segments were recalibrated with new DOD (using historical data restated with new default rules) and implemented within dedicated rating systems.

1.1.8.3. Liquidity risk

The liquidity risk is the probability of the bank falling short of its due payments resulting from its contractual relations with clients and third parties. Under normal conditions of market functioning, the liquidity risk may materialize also through the need for the bank to pay a premium over market rates to be able to access liquidity. Among the main potential generators of liquidity risk, the Bank distinguishes between liquidity mismatch risk/refinancing risk; liquidity contingency risk; market liquidity risk.

Management of liquidity risk

In line with the Group's liquidity framework, the main goal of the Bank's overall liquidity management is to keep the liquidity exposure at such a level that the bank is able to honor its payment obligations on an on-going basis, but also during a crisis without jeopardizing its franchise value or its brand's name.

Hence, two main operating models for the liquidity management are defined: Going Concern Liquidity Management and the Contingent Liquidity Management.

From a liquidity risk governance perspective, the Bank keeps two layers of Managing Bodies acting as strategic decision taking functions and Operational units acting as operative liquidity management functions, i.e. Finance, Financial Risk, and Markets – Treasury respectively.

In accordance with the strategic goal of self-sufficient funding, the Group's liquidity and funding strategy is centered on:

- encouraging sticky client deposits;
- development of strategic funding through own bonds issues;

The liquidity cost/benefit allocation is an important part of the liquidity management framework. Liquidity is a scarce resource and accordingly a proper management of costs and benefits is essential in order to support sound and sustainable business models. Therefore, the Bank has put in place a proper mechanism for internal funds' transfer pricing.

Exposure to liquidity risk

Key indicators used by the UniCredit Bank S.A. for measuring liquidity risk are:

- the daily short-term liquidity report, through which cash inflows and outflows mainly coming from inter-bank transactions are monitored;
- the structural liquidity ratios/gaps, used to assess the proportion of medium-long term assets sustained with stable funding;
- regulatory indicators: Bank has to comply with the limits imposed by National Bank of Romania, such as Liquidity coverage ratio, Net stable funding ratio, Additional liquidity monitoring metrics.
- other key indicators for the management of liquidity and funding needs used to assess the liquid assets, the concentration of funding, the way in which loans to customers are financed by commercial funding.

UniCredit Group sets the limit and triggers levels for the main indicators used to measure the liquidity risk and, in case a breach is observed or anticipated, specific requested actions are taken for correcting the structure of the asset and liability mix of UniCredit Bank S.A.

Regular stress testing assessments are performed in order to evaluate the liquidity position of UniCredit Group. In case of a deteriorating position, liquidity stress tests are one of the main metrics in order to support management's decisions before and also during stress situations. Liquidity stress test results are useful in order to assess the "right" sizing and composition of a liquidity buffer on a regular basis. As such, liquidity stress testing serves as an essential tool of assessment of the liquidity risk in an on-going basis, rather than in a crisis situation only.

1.1.8.4. Operational risk

Exposure to operational risk is generated by the probability of loss resulting from inadequate or failed internal processes, people and systems or from external events. Operational risk includes legal risk, but excludes strategic and reputational risks. Legal risk includes, but is not limited to, exposure to fines, penalties or punitive damages resulting from supervisory actions, as well as from private settlements.

The operational risk management framework within UniCredit Bank S.A. is well structured and involves relevant factors in promoting a culture favorable to

communication, management and control of operational risk. The framework is supported by the existence of a dedicated independent function for the control of operational risk, by a structure of relevant committees and by a system of reporting operational risk to the Management of UniCredit Bank S.A.

The operational risk management system is integrated into the internal processes defined for the management of significant risks. The main tools employed in the management and control of operational risk, are: collection and analysis of operational risk events, scenario analysis, operational risk indicators, evaluations of processes and activities from the perspective of operational risk, mitigation actions and operational risk reporting.

The main objective of the operational risk management consists of implementing effective processes for the early identification of risk exposures as well as the definition and maintenance of a complex system of controls with proved efficiency in preventing risks' materialization and mitigating their effects.

1.1.8.5. Reputational Risk

Reputational risk is the current or prospective risk to earnings and capital arising from adverse perception of the image of the Bank on the part of customers, counterparties, shareholders/investors, regulators or employees (stakeholders).

In particular, it is the risk arising from negative perception of customers, counterparties, shareholders, investors, debt-holders, market analysts, other relevant parties (such as civil society - NGOs, media, etc) or regulators that can adversely affect the ability to maintain existing, or establish new business relationships and continued access to sources of funding.

UniCredit Bank S.A. has implemented a series of policies, processes, methods, specific indicators and systems for controlling the reputational risk, in order to evaluate, monitor, reduce and report periodically to relevant bodies.

1.1.8.6. Business Risk

Business risk is defined as adverse, unexpected changes in business volume and/or margins that are not due to credit, market and operational risks. It can lead to serious losses in earnings, thereby diminishing the market value of a company.

Business risk can result above all from a serious deterioration in the market environment, changes in the competitive situation or customer behavior, but may also result from changes in the legal framework.

1.1.8.7. Real Estate Risk

Real Estate Risk is defined as potential losses in market value resulting from market fluctuations of UniCredit Bank's own real estate portfolio.

1.1.8.8. Strategic Risk

The risk of suffering potential losses due to decisions or radical changes in the business environment, improper implementation of decisions, lack of responsiveness to changes in the business environment, with negative impact on the risk profile and consequently on capital, earnings as well as the overall direction and scope of a bank on the long term.

1.1.8.9. Risk of Excessive Leverage

Risk of excessive leverage represents the risk resulting from the Bank's vulnerability due to leverage or contingent leverage that may require unintended corrective measures to its business plan, including distressed selling of assets which might result in losses or in valuation adjustments to its remaining assets.

1.1.8.10. Inter-concentration Risk

Within UniCredit Bank S.A., the following approaches relating to concentration risk are applicable:

- Intra-risk concentration risk is considered in the risk management processes for each significant risk;
- The risk of inter-concentration is considered both in the risk management processes for individual risks and integrated when performing stress testing and evaluation of capital adequacy.

1.1.9. Main events, factors of uncertainty that can affect the Group's liquidity compared to previous year

The Romanian economy grew by 6.4% in 2021, fully recovering the contraction of 3.9% in 2020 caused by the COVID 19 pandemic. Although economic activity continued to be shaped by the coexistence with the virus, private consumption provided a strong boost to growth, supported by the release of pent-up demand with the easing of restrictions, falling savings rates, a 7% increase in the average wage and a rebound in consumer lending. At the same time, public investment remained strong, although private investment in exporting sectors, especially car manufacturing, was delayed due to the persistence of supply-chain bottlenecks. Among the sectors that performed well in 2021, we can mention the retail sector which benefitted from the strong consumption, the IT sector which grew double-digit and agriculture, which had a very good performance, supported by good weather conditions.

In 2022 the Group expects the economy to advance by 3.7% supported by private consumption. Public investment could fall short of the planned 7% of GDP due to smaller-than-planned outlays from the budget. The Group expects building projects to grow at a slower pace amid tightening financial conditions, with logistics and industrial buildings performing best. Private consumption could slow once pent-up demand is exhausted, probably in 1H22. Thereafter, labor-market conditions will be unfavorable for a fast rise in real income and pensions will increase less than living costs in 2022.

The budget deficit was around 8.3% of GDP in 2021, tempering from 9.2% in 2020 (both according to ESA standards), helped by a recovery of some of the forgone revenues during the pandemic, a lower need for anti-pandemic support and the recovery of economic activity. The level was in line with official forecasts and commitments. Thus, the public debt ended the year around 50% of GDP and could peak below 55% if Romania will respect its fiscal commitments in the following years. This level of public debt is lower than the post-COVID median for BBB-rated countries, preserving Romania's investment grade rating.

The annual inflation rate had a pronounced ascending path in 2021, as several supply-

side shocks materialized at the global level, coupled with the liberalization of the electricity market for Romanian household consumers. The most important global pressures came from international oil, commodity and energy prices and high transport prices, along with shortages of raw materials and intermediate goods. In this context, the inflation rate reached 8.2% at the end of the year, sharply up from 2.1% at the end of 2020 and the Group expects a return within the 1.5%-3.5% target range only at the end of 2023. Food-price inflation accelerated to 6.7%yoy at the end of 2021 and is likely to rise at a rapid pace at least in 1H22 due to pricey fuels and energy. Commodity traders report that wholesale prices were 2-2.5 times higher in 2021 than in 2020, despite the better harvest.

After one last key rate cut in January 2021 to 1.25% as support during the crisis generated by the COVID-19 pandemic, the NBR joined the global trend to fight against the rapidly rising inflation and started to tighten monetary policy, at first through tight liquidity management as of June and subsequently by hiking the key rate as of October and adjusting the facility corridor. Thus, at the end of 2021, the NBR hiked the key rate by 0.5 percentage points (pp) to 1.75% and increased the facility corridor around the key rate by 0.25pp to ±0.75pp, thus delivering an increase of the credit facility rate by 0.75pp. The Group expects additional monetary tightening during 2022 in line with the global trends, up to a policy rate of 3% which would bring Romania in line with its regional peers and would compensate for the slower fiscal adjustment in 2022. A corridor of ±1pp is likely to be associated to the key rate of 3%. In this context, an upward trajectory is anticipated for the interbank interest rates (ROBOR), the NBR managing liquidity to keep ROBOR rates close to the Lombard rate (which we see peaking at 4%).

The EUR-RON exchange fluctuated inside the 4.9-5.0 interval in 2021 with constant RON depreciation pressures due to unfavorable capital flows, political tensions and fiscal worries. The Group expects the EUR-RON to move to a 5.00-5.10 range in 2022, as Romania's outstanding imbalances and risks, mainly related to the current account and the fiscal policy, argue for a continuance of the gradual depreciation of the national currency.

One short-term effect of growth that relies on consumption is a wider current account deficit, as a high share of consumption is satisfied from imports. At the same time, exports were impaired by the lower price competitiveness and the persistent global supply bottlenecks. The external shortfall was already visible in 2020 and opened further in 2021, being only partly covered by EU funds and FDI. The current account deficit reached EUR 16.6 billion in 2021, the equivalent of 6.9% of GDP. For 2022, the Group estimates a current account deficit of around EUR 17.2 billion.

Loans had a surprisingly strong dynamic during 2021 for both companies and individuals, benefiting from strong demand facilitated by the high consumption, along with the SME Invest program and other support programs for large companies. Thus, the yearly growth pace of non-governmental loans accelerated to 13.5% at the end of 2021 from 5.5% at the end of 2020 mainly due to the strong increase by 18% in local currency lending. Thus, the share of RON-denominated loans increased to 71.7% in December 2021 from 69.5% in December 2020. On the deposits' side, the total savings of the residents increased by 13.4%yoy, as both the private individuals and companies registered significant increases.

Although deposits continued to grow at a fast pace, it was slower than the one of loans, reflecting the improved sentiment and lower need for saving in light of the better pandemic situation.

The moratorium was available at the banking system level until March 2021 and along with the individual solutions found by banks for customers it was successful in preventing a rise in the NPL ratio, in spite of the expectations at the beginning of the pandemic crisis. This was also valid once the clients resumed the ordinary repayment schedules, with the NPL ratio down to 3.52% in December 2021 from 3.83% in December 2020.

1.1.10. Integrity and Corporate Social Responsibility

Along the 20 years of activity in supporting communities, UniCredit Bank S.A. supported some of the most important financial and entrepreneurship educational projects, social initiatives and cultural development events at national level. The Bank carries out projects that set a bridge between the business environment and the communities, meeting the company's strategic needs and the needs of the community at the same time.

In 2021, UniCredit Bank S.A. continued all its traditional projects and stayed with its partners when times were difficult for them, and it specifically engaged in steps to relaunch the economy by supporting entrepreneurs in various projects. Furthermore, the bank acted quickly and responsibly from the onset of the crisis, and encouraged all its subsidiaries to join the measures taken at Group level. All this time, people's health was the main focus, and all decisions were made with this priority in mind, whether it was about colleagues, customers, partners or the general population.

Entrepreneurial & Digital Education

UniCredit Bank and its employees have supported communities and its projects developed in 2021 in the field of education such as World Vision - excellence scholarships for access to online school for 20 pupils in disadvantaged areas, so that they can complete high school and continue into higher education; Teach for Romania - the La Fata Locului podcast and the **Leadership Digital Academy**, which trains future teachers; **Future Artistic** Requirements - educational platform for pupils and students who want to discover new media art as their future profession; Societatea Omului Sanatos - the Habits series of conferences for physical and emotional health; Future Talks - conferences on what the future we are living in looks like; Techsylvania - online conference on IT, fintech and digital; Decat o Revista - online educational programmes, DoR Live; EIDOS Talks - a series of online talks about journalism professional deontology, its role in the society and democracy; Recorder - the content platform that brings to light some of the sore points of the country we live in; Brand Minds - the global conference which adapted to online master-classes during the pandemic; Brio Olimpiada Digitala Matematica – digital classes and testing for scolars in the field of mathematics.

Also starting in 2021, UniCredit Bank S.A. joined the Horeca Business Accelerator programme, a community of businesspeople discussing and configuring new food & drinks concepts and technologies for the hospitality industry. Approximately 120 businesspeople enrolled in the second cohort of the HoReCa Business Accelerator (2021 edition). Only nine of them were accepted in the programme and received more than 100

hours of workshops and mentoring provided by some of the most famous Romanian hospitality industry businesspeople and by top specialists in the related industries.

Cultural & Creative Communities Development

UniCredit Group has a long tradition in supporting cultural and creative communities, and holds the belief that culture is a way to promote social and economic progress and encourage dialogue on innovation, social cohesion and belonging. At a local level, the Bank was involved in supporting some of the most significant cultural events in Romania, such as: Sibiu International Theatre Festival FITS, for 18 years (where the Bank is involved in supporting the location where the famous FAUST plays - Fabrica de Cultura UniCredit); Romanian Design Week - the greatest multidisciplinary platform dedicated to creative industries supporting entrepreneurship in product design, and Diploma - the festival of the alumni of creative universities in Romania, for 9 years; RADAR New Media Art; Amural Visual Festival Brașov; Mushuroi Creative Hub & Entrepreneurial Rezidencies Cluj-Napoca; Faber Timisoara Building Community & Entrereuneurial Residencies; Jazz TM Timișoara Fesival; Plai Festival; Cochilia Plaja Culturala Constanta; Romanian Creative Week & Creative Collective in Iasi; World Press Photo Bucuresti, Clui-Napoca, Timisoara; educational programmes at MARe Museum for Contemporary Art for children; Atelierele Mal Maison – residencies for artists and art galleries; Arcen Nocturnele de Poezie; Roditor entrepreneurial platform & Weekend Sessions Gradina Botanica; Teatrul Grivita 53; Sonoro Interferente scholarships; VeniceArchitecture & Art Biennial – Romanial Pavilion

Health & Sports & Social Care

For UniCredit Bank S.A, 2021 was a continuation in supporting the projects that are vital for the communities where it operates, such as: INSMC children hospital, Elias, and Ploiesti City Hospital for acquiring medical equipment the building of the modular hospital in Bicaz, The Annual platform of Asociatia Zi de Bine with monthly social projects in the country, Merci Charity Boutique mobile clinic for disadvantaged areas, Asociatia Invingem Autismul supporting children with autism Oameni in Alb free therapy for doctors programme Fundatia Regina Maria educational project for disadvantaged children and building of the social clinic, Brutaria Sociala Concordia d. Also in 2021 UniCredit Bank became the official partner of The Romanian Rowing Federation and The Romanian Fencing Federation, two of the of the most successful sports federations and Romania that had amazing achievements in the last Olimpic Games and also amazing results in the International Sports Competitions..

Social Impact Banking

The Social Impact Banking (SIB) programme, which is UniCredit's commitment to building a fair, more inclusive society continued in 2021, aiming to identify, finance and promote people and businesses that have a positive social impact. This approach seeks to generate economic benefits, as well as wider benefits in the society. Through SIB, projects and organisations which in general are excluded from accessing banking products and services can receive financing, as well as the financial and business expertise provided by UniCredit through educational programmes dedicated to micro businesspeople, social businesses, vulnerable or disadvantaged groups, including young people, elders and other categories at risk of social exclusion. The engagement of UniCredit employees is a significant component in carrying out

the actions under the SIB, and support building valuable networks in the communities, by bringing people together to share positive experience and increase awareness of the projects.

2. Tangible and intangible assets of the Group

2.1. Presentation and analysis of the effects on the financial position of the Group regarding the capital expenditures, current or in advanced, compared to those related to the same reporting period of the previous year

Tangible and intangible assets of the UniCredit Romania Group (net amount) were in the amount of RON mio 664 as of 31 December 2021 (including assets representing right of use from IFRS 16), compared to RON mio 660 as of 31 December 2020, relatively stable evolution.

2.2. Description of the location and characteristics of production capacities owned by the Bank

As of 31 December 2021, UniCredit Bank S.A owned the following buildings in which it is performing its activity through its branches: Bucuresti ("Norilor", "Victoria", "Traian", "SMBU", "SMB2", "Magheru", branches), "Calafat", "Focsani", "Satu-Mare", "Craiova", "Pitesti", "Oradea", "Piatra Neamt", etc.. The remaining buildings in which the Group runs its activities are rented. UniCredit Bank S.A closed in 2021 two branches located in rented space: Iulius Mall Suceava (SUC4) and Unirea Bucuresti (UNIR).

2.3. Mention of potential problems related to property rights over the Bank's tangible assets

There are no problems related to property rights.

3. Capital Market for the bonds issued by the Bank/Group

3.1. Description of the market in Romania and other countries on where the issued bonds are traded

In July 2017, the UniCredit Bank S.A issued 61,000 medium and long term bonds denominated in RON listed on Bucharest Stock Exchange with nominal value of 10,000/bond, in UCB portofolio as of 31.12.2021:

- Symbol UCB22, ISIN ROUCTBDBC030, number of instruments 28,050, floating rate ROBOR 6M + 0.85%, interest coupon half-yearly payable and redemption date on 15 July 2022. Out of 10 interest coupons of this bond issue, the first 7 coupons have been paid to the bond holders;
- Symbol UCB24, ISIN ROUCTBDBC048, number of instruments 18,350, floating rate ROBOR 6M + 1.05%, interest coupon half-yearly payable and redemption date on 15 July 2024. Out of 14 interest coupons of this bond issue, the first 7 coupons have been paid to the bond holders.

Information regarding these bonds are presented on the Bucharest Stock Exchange website:

(http://www.bvb.ro/FinancialInstruments/Details/FinancialInstrumentsDetails.aspx?s=UCB22)

(http://www.bvb.ro/FinancialInstruments/Details/FinancialInstrumentsDetails.aspx?s=UCB24)

3.2. Description of the way the entities settle the obligations to the holders of those securities

The coupon payments are made in accordance with the provisions of the Chapter "Bonds terms and conditions", paragraph **9 Payments** in the "BONDS ISSUE PROSPECTUS" published on the Financial Supervision Authority's website.

(http://www.asfromania.ro) - direct link:

(http://www.asfromania.ro/supraveghere/supraveghere-capital/emitenti-capital-supraveghere/oferte-publice-capital-supraveghere/prospecte-amendamente/1891-prospectele-amendamentele-certificatele-pentru-ofertele-de-vanzare-aprobate-de-a-s-f-c-n-v-m).

UniCredit Bank S.A. signed in August 2017 Service Contracts with the Central Depository and has the status of paying agent for its own issued bonds.

3.3. Description of the Bank's policy regarding dividends

General Meeting of Shareholders held on April 14, 2021 approved:

The proposal for the distribution of the Bank's net profit for 2020 in the amount of RON 403,662,208.87, calculated and presented in the Consolidated and Individual Financial Statements prepared in accordance with the International Financial Reporting Standards applicable to credit institutions based on the Order issued by the Governor of the National Bank of Romania no. 27/2010 with subsequent amendments and completions, as follows:

- the establishment of a reserve in the amount of 39,980,000.00 lei related to the reinvested profit in the financial year 2020, for which the Bank applied the profit tax exemption, in accordance with art. 22 of Law no. 227/2015 regarding the Fiscal Code;
- the reinvestment of the remaining net profit in the total amount of 363,682,202.87 lei.

4. Changes which impact the Shareholders equity and Management of the Group

4.1. Changes in the administration of the Group

On 17th of April 2008, General Meeting of Shareholders adopted the dual tier governance system, through which the management of UniCredit Bank SA is ensured by the Management Board, respectively by Supervisory Board, Management Board members not being able to be in the same time members of the Supervisory Board.

Presentation of the Supervisory Board members as of 31 December 2021

- 1. **Pasquale Giamboi**, citizen, born on , President of Supervisory Board;
- 2. **Luboslava Uram**, citizen, born on , Vice-president of Supervisory Board;



During 2021, there have been the following changes in the governing bodies of UniCredit Bank regarding:

Changes in Supervisory Board composition between 01.01.2021-31.12.2021:

Termination of the mandate as Member of the Supervisory Board of UniCredit Bank S.A. of Mr. Niccolo Ubertalli as of 07.09.2021 (acknowledged by Supervisory Board on the meeting held on 30.09.2021).

Changes in Management Board composition between 01.01.2021-31.12.2021:

Supervisory Board held on 02.03.2021 decided upon:

of Management Board;

 appointment of Mr. Dragos Marian Birlog as member of Management Board, Executive Vice-President, from 08.03.2021 until 17.04.2023 (approved by NBR on June 10, 2021)

Supervisory Board held on 24.06.2021 acknowledged:

 Termination of the mandate of Mrs. Tzvetanka Gueorguieva Mintcheva as Member of Management Board of UniCredit Bank S.A., Deputy CEO of the Bank, as of June 30, 2021.

Supervisory Board held on July 15, 2021 decided upon:

• appointment of **Mrs. Feza Tan** as member of Management Board, Deputy CEO to replace Mrs. Mintcheva (approved by National Bank of Romania on November 26, 2021).

There are no litigations or administrative proceedings in the Bank's records regarding the members of the Supervisory Board or the Management Board of UniCredit Bank.

4.2. Increase of share capital. Changes in the shareholders' equity of the Bank

As of December 31 2021, the share capital of UniCredit Bank S.A. is of RON 455,219,478.30, consisting of 48,948,331 ordinary shares (same number as for 31 December 2020), with a face value of RON 9.30 /share and a share premium of RON 75.93 /share. The total value of the share premium is RON thousands 621,680.

As of December 31, 2021, UniCredit Bank SpA, the main shareholder of UniCredit Bank S.A. owns 98.63% of UniCredit Bank S.A. social capital (same as in 31 December 2020).

As of December 31, 2021, the Shareholders structure was as follows:

Shareholder	Shares' number	Value (RON)	%
UniCredit S.p.A.	48,277,621	448,981,875.30	98.6298
Romanian Individuals	626,053	5,822,292.90	1.2790
Romanian Legal Entities	21,606	200,935.80	0.0441
Foreign Individuals	15,711	146,112.30	0.0321
Foreign Legal Entities	7,340	68,262.00	0.0150
TOTAL	48,948,331	455,219,478.30	100.0000

The shareholders' structure of the Bank is as follows:

%	31.12.2021	31.12.2020
UniCredit SpA	98.63	98.63
Others investors	1.37	1.37
Total	100.00	100.00

The structure of the capital is as follows:

RON thousands	31.12.2021	31.12.2020
Statutory social capital	455,219	455,219
IAS 29 – Hyperinflation effect	722,529	722,529
Social capital as per IFRS	1,177,748	1,177,748

5. Consolidated and separate financial statements

5.1. Assets, Liabilities and Equity statements

The structure and the evolution of the main categories of assets, liabilities and equity of the UniCredit Group are presented below:

		Group			Bank	
In RON thousands	31.12.2021	31.12.2020	31.12.2019	31.12.2021	31.12.2020	31.12.2019
Assets:						
Cash and cash equivalents	11,269,108	12,236,808	11,693,894	11,269,028	12,229,614	11,693,863
Financial assets at fair value through profit or loss	259,355	555,337	267,990	259,355	555,337	267,990
Derivatives assets designated as hedging instruments	12,249	-	-	12,249	-	-
Loans and advances to customers at amortized cost	29,395,410	25,229,315	26,013,805	27,427,573	22,286,540	22,483,263
Net lease receivables	3,722,302	3,515,814	3,323,516	-	-	-
Loans and advances to banks at amortized cost	493,611	212,130	572,567	493,611	212,130	572,567
Other financial assets at amortized cost	209,484	138,777	142,810	192,123	113,032	100,767
Financial assets at fair value through other comprehensive income	1,677,415	3,020,373	8,614,640	1,675,069	3,018,027	8,612,294
Debt instruments at amortized cost	7,950,629	6,148,138	-	7,950,629	6,148,138	-
Investment in subsidiaries	-	-	-	143,116	143,116	143,116
Property, plant and equipment	194,583	215,505	200,368	186,624	205,101	188,613
Right of use assets	168,672	198,789	174,235	162,870	189,896	160,445
Intangible assets	300,752	245,934	196,284	284,598	231,976	186,516
Current tax assets	568	858	2,848	-	-	2,848
Deferred tax assets	142,887	119,797	132,466	59,683	41,246	60,809
Other assets	115,834	130,965	191,185	58,971	71,605	68,066
Non-current assets and disposal groups classified as held for sale	-	-	-	-	-	-
Total assets	55,912,859	51,968,540	51,526,608	50,175,499	45,445,758	44,541,157

		Group		Bank		
In RON thousands	31.12.2021	31.12.2020	31.12.2019	31.12.2021	31.12.2020	31.12.2019
Liabilities:						
Financial liabilities at fair value through profit or loss	32,129	73,017	73,969	32,129	73,017	73,969
Derivatives liabilities designated as hedging instruments	66,812	81,216	114,852	66,812	81,216	114,852
Deposits from banks	666,990	595,076	1,666,287	666,990	595,076	1,666,287
Loans from banks and other financial institutions at amortized cost	4,170,873	5,564,667	6,483,236	570,921	778,203	795,267
Deposits from customers	39,815,528	35,772,365	33,938,950	40,069,143	36,259,081	34,706,764
Debt securities issued	2,491,879	1,922,036	2,044,046	1,014,391	470,747	621,823
Other financial liabilities at amortized cost	500,899	518,044	391,071	434,967	453,359	340,562
Subordinated liabilities	944,183	929,593	912,449	835,325	822,466	807,304
Lease liabilities	168,791	196,836	163,898	164,895	192,717	158,752
Current tax liabilities	41,468	6,801	2,699	35,135	969	-
Provisions	220,124	223,576	240,959	216,201	193,874	218,819
Other non-financial liabilities	248,436	243,364	251,401	171,771	164,315	167,708
Total liabilities	49,368,112	46,126,591	46,283,817	44,278,680	40,085,040	39,672,107

		Group			Bank	
In RON thousands	31.12.2021	31.12.2020	31.12.2019	31.12.2021	31.12.2020	31.12.2019
Equity						
Share capital	1,177,748	1,177,748	1,177,748	1,177,748	1,177,748	1,177,748
Share premium	621,680	621,680	621,680	621,680	621,680	621,680
Cash flow hedging reserve	(33,407)	(46,441)	(47,833)	(33,407)	(46,441)	(47,833)
Reserve on financial assets at fair value through other comprehensive income	(10,389)	107,908	20,330	(10,389)	107,908	20,330
Revaluation reserve on property and equipment	14,122	12,722	12,682	14,122	12,722	12,682
Other reserves	365,616	325,516	298,289	365,616	325,516	298,289
Retained earnings	4,262,398	3,521,959	3,050,001	3,761,449	3,161,585	2,786,154
Total equity for parent company	6,397,768	5,721,092	5,132,897	5,896,819	5,360,718	4,869,050
Non-controlling interest	146,979	120,857	109,894	-	-	-
Total equity	6,544,747	5,841,949	5,242,791	5,896,819	5,360,718	4,869,050
Total liabilities and equity	55,912,859	51,968,540	51,526,608	50,175,499	45,445,758	44,541,157

At the end of 2021, total assets were RON thousands 55,912,859, compared to RON thousands 51,968,540 as of 31 December 2020 (increase by 7.6%).

The main significant changes (increase/decrease) within the UniCredit Group assets were for the following categories:

- Loans and advances to banks: increase by RON thousands 281,481 (+132.69%) from RON thousands 212,130 in December 2020 to RON thousands 493,61 in December 2021.
- Loans and advances to customers: increase by RON thousands 4,166,095 (+16.51%) from RON thousands 25,229,315 in December 2020 to RON thousands 29,395,410 in December 2021.
- Financial assets at fair value through other comprehensive income: decrease by RON thousands 1,342,958 (-44.46%) from RON thousands 3,020,373 in December 2020 to RON thousands 1,677,415 in December 2021.
- Cash and cash equivalents: decrease by RON thousands 967,700 (-7.91%) from RON thousands 12,236,808 in December 2020 to RON thousands 11,269,108 in December 2021.
- **Net lease receivables**: increase by RON thousands 206,488 (+5.90%) from RON thousands 3,515,814 in December 2020 to RON thousands 3,722,302 in December 2021.
- Financial assets at fair value through profit or loss: decrease by RON thousands 295,982 (-53.30%) from RON thousands 555,337 in December 2020 to RON thousands 259,355 in December 2021.

The main significant changes (increase/decrease) of Group liabilities/equity positions were for the following categories:

- Derivatives liabilities designated as hedging instruments: decrease by RON thousands 14,404 (-17.74%) from RON thousands 81,216 as at 31 December 2020 to RON thousands 66,812 as at 31 December 2021.
- **Deposits from banks:** increase by RON thousands 71,914 (+12,08%) from RON thousands 595,076 at 31 December 2020 to RON thousands 666,990 at 31 December 2021.
- Loans from banks and other financial institutions at amortized cost: decrease by RON thousands 1,393,794 (-25.05%) from RON thousands 5,564,667 at 31 December 2020 to RON thousands 4,170,873 at 31 December 2021.
- Deposits from customers: increase by RON thousands 4,043,163 (+11,30%) from RON thousands 35,772,365 at 31 December 2020 to RON thousands 39,815,528 at 31 December 2021.
- **Debt securities issued:** increase by RON thousands 569,843 (+29,65%) from RON thousands 1,922,036 in 31 December 2020 to RON thousands 2,491,879 at 31 December 2021.

- Other financial liabilities at amortized cost: decrease by RON thousands 17,145 (-3.31%) from 518,044 at 31 December 2020 to RON thousands 500,899 at 31 December 2021
- Lease liabilities: decrease by RON thousands 28,045 (-14,25%) from RON thousands 196,836 (31 December 2020) to RON thousands 168,791 (31 December 2021).
- **Provisions:** decrease by RON thousands 3,452 (-1.54%) from RON thousands 223,576 at 31 December 2020 to RON thousands 220,124 at 31 December 2021.
- Reserve on financial assets at fair value through other comprehensive income: decrease by RON thousands 118,297 (-109.63%) from RON thousands 107,908 at 31 December 2020 to RON thousands -10,389 at 31 December 2021.

5.2. Income statement

Income statement for UniCredit Group and UniCredit Bank S.A. is presented below:

		Group			Bank	
In RON thousands	31.12.2021	31.12.2020	31.12.2019	31.12.2021	31.12.2020	31.12.2019
Interest income	1,693,527	1,759,217	1,850,803	1,266,445	1,291,400	1,339,265
Interest expense	(317,278)	(450,551)	(526,573)	(192,576)	(302,569)	(378,152)
Net interest income	1,376,249	1,308,666	1,324,230	1,073,869	988,831	961,113
Fee and commission income	574,290	452,808	454,938	519,788	410,571	424,480
Fee and commission expense	(187,107)	(146,202)	(138,481)	(173,517)	(137,976)	(127,476)
Net fee and commission income	387,183	306,606	316,457	346,271	272,595	297,004
Net income from instruments at fair value through profit and loss	315,322	305,186	360,345	315,335	305,188	360,345
Net gain/(loss) from foreign exchange	14,577	81,240	96,215	(7,760)	68,079	83,747
Fair value adjustments in hedge accounting	(651)	(2,504)	1,831	(651)	(2,504)	1,831
Net gain/(loss) from derecognition of financial assets measured at amortised cost*	1,286	11,606	40,054	851	4,999	22,709
Net gain/(loss) from derecognition of financial assets measured at FVTOCI*	28,879	47,322	11,841	28,879	47,322	11,841
Dividend income	2,229	1,972	1,971	2,229	1,972	1,971
Other operating income	9,451	18,719	9,961	10,680	11,252	6,810
Operating income	2,134,525	2,078,813	2,162,905	1,769,703	1,697,734	1,747,371
Personnel expenses	(467,557)	(428,668)	(421,876)	(412,116)	(376,092)	(367,480)
Depreciation and impairment of tangible assets	(100,520)	(98,735)	(95,246)	(92,663)	(90,868)	(89,633)
Amortisation and impairment of intangible assets	(58,813)	(51,970)	(57,049)	(53,946)	(47,482)	(50,484)
Other administrative costs	(343,527)	(303,855)	(377,120)	(316,629)	(279,729)	(344,931)
Other operating costs	(38,329)	(21,709)	(23,002)	(10,711)	(10,973)	(11,810)
Operating expenses	(1,008,746)	(904,937)	(974,293)	(886,065)	(805,144)	(864,338)

	Group			Bank		
In RON thousands	31.12.2021	31.12.2020	31.12.2019	31.12.2021	31.12.2020	31.12.2019
Net operating income	1,125,779	1,173,876	1,188,612	883,638	892,590	883,033
Net impairment losses on financial assets*	(166,979)	(510,918)	(387,019)	(97,940)	(366,461)	(190,853)
Losses on modification of financial assets*	(123)	(2,673)	(304)	(123)	(2,673)	(304)
Net impairment losses on non-financial assets	(11,449)	(5,527)	(396)	(11,449)	(5,527)	(396)
Net provision losses	5,912	19,910	(33,209)	(19,953)	27,343	(14,165)
Net gains/(loss) from other investment activities	(325)	-	1,249	78	-	-
Profit before taxation	952,815	674,668	768,933	754,251	545,272	677,315
Income tax	(147,164)	(170,735)	(131,358)	(114,945)	(141,610)	(104,395)
Net profit for the year	805,651	503,933	637,575	639,306	403,662	572,920
Attributable to:						
Equity holders of the parent company	779,531	492,974	643,482	639,306	403,662	572,920
Non-controlling interests	26,120	10,959	(5,907)	-	-	-
Net profit for the year	805,651	503,933	637,575	639,306	403,662	572,920

The table below presents the weight of each category of products or services in the Bank's operating income for the last three years:

		Group			Bank		
% of total revenues	2021	2020	2019	2021	2020	2019	
Loans and advances to customers ¹	42%	40%	42%	29%	29%	30%	
Customer deposits ²	14%	14%	15%	18%	18%	19%	
Transactions ³	13%	11%	11%	13%	13%	14%	
Investments and trading ⁴	16%	21%	21%	26%	26%	27%	
Others ⁵	14%	13%	10%	13%	13%	10%	

^{1.} interest income and commissions related to clients' financial services

5.3. Cash flow statements

The structure of cash flows is summarized by the statement of cash flows:

		Group			Bank	
In RON thousands	2021	2020	2019	2021	2020	2019
Operating activities						
Profit / (Loss) before taxation	952,815	674,668	768,933	754,251	545,272	677,315
Adjustments for non-cash items:						
Depreciation, amortization and impairment on tangible and intangible assets	159,333	150,705	152,295	146,609	138,350	140,117
Net impairment losses on financial assets	271,479	589,416	462,203	203,562	422,702	271,109
Fair value loss/(gain) on derivatives and other financial assets held for trading	1,797	(10,990)	4,451	1,797	(10,990)	4,412
Other items for which the cash effects are investing or financing	101,433	109,922	(14,592)	17,775	15,082	(13,343)
Other non-cash items	237,731	(165,262)	214,681	237,635	(245,346)	20,227

^{2.} revenues and expenses related to customer deposits

^{3.} revenues and expenses with commissions related to banking transactions and services (eg payments, FX, cash transactions)

^{4.} revenues from trading

^{5.} revenues and expenses with insurance commissions, mutual funds, incomes in relation to other banks

		Group			Bank	
In RON thousands	2021	2020	2019	2021	2020	2019
Operating profit before changes in operating assets	1,724,588	1,348,459	1,587,971	1,361,629	865,070	1,099,837
and liabilities						
Change in operating assets:						
(Increase) / Decrease in financial assets at fair value	1,425,862	5,349,788	(1,043,849)	1,425,862	5,349,788	(1,043,850)
through profit and loss/other comprehensive income						
Acquisition of debt instruments at amortized cost	(1,767,886)	(6,036,170)	-	(1,767,886)	(6,036,170)	-
(Increase) / Decrease in loans and advances to banks	(276,750)	357,915	1,322,993	(280,887)	358,329	1,322,993
(Increase) / Decrease in loans and advances to	(4,427,580)	318,117	(1,749,209)	(280,887)	(112,123)	(1,690,780)
customers				(=00,00.7	(::=,:==)	(1/050/100/
(Increase) / Decrease in lease investment	(246,588)	(270,099)	(424,994)	-	-	-
(Increase) / Decrease in other assets	(66,513)	43,459	37,821	(76,810)	(26,004)	36,117
Change in operating liabilities:						
(Decrease) / Increase in deposits from banks	71,938	(1,071,026)	(2,090,967)	71,938	(1,071,026)	(2,090,967)
(Decrease) / Increase in deposits from customers	3,678,686	1,764,033	4,190,791	71,938	1,482,935	4,610,789
(Decrease) / Increase in other liabilities	(905,442)	129,038	(99,835)	(25,085)	108,838	(27,040)
Income tax paid	(115,570)	(168,279)	(188,727)	(79,516)	(135,390)	(155,469)
Net cash from operating activities	(905,255)	1,765,234	1,541,995	420,296	784,247	2,061,630
Investing activities						
Proceeds from sale of property and equipment	0	311	1	0	-	1
Acquisition of property and equipment and intangible	(4.27.020)	(4.40.257)	(4.44.0.45)	(420.720)	(4.44.475)	(422.562)
assets	(127,820)	(149,257)	(141,045)	(120,730)	(141,175)	(133,563)
Proceeds from sale of non-current assets held for sale	-	-	6,000	-	-	-
Proceeds from sale of equity investments	(724)	-	-	-	-	-
Dividends received	2,301	2,462	2,211	2,301	2,462	2,211
Cash flows used in investing activities	(126,243)	(146,484)	(132,833)	(118,429)	(138,713)	(131,351)
Financing activities						
Dividends paid	(229)	(490)	(357,421)	(229)	(490)	(357,421)
Payments of bonds issued	(8,279)	(154,146)	-	-	(146,000)	-
Proceeds from bonds issued	544,401	-	1,411,004	544,401	-	-
Increase in capital and share premium	-	-	-	-	-	-

	Group			Bank		
In RON thousands	2021	2020	2019	2021	2020	2019
Repayments of loans from financial institutions	(2,428,303)	(2,507,888)	(4,034,241)	(216,317)	(245,879)	(298,108)
Drawdowns from loans from financial institutions	1,855,938	1,522,235	2,848,271	-	217,775	-
Repayment of the lease liabilities	(64,523)	(57,442)	(56,788)	(62,429)	(57,000)	(54,776)
Net cash used in financing activities	(100,995)	(1,197,731)	(189,175)	265,426	(231,594)	(710,305)
Net increase in cash and cash equivalents	(1,132,493)	421,020	1,219,987	(1,125,208)	413,940	1,219,974
Cash and cash equivalents at 1 January - gross value	12,242,063	11,698,460	10,285,157	12,234,872	11,698,363	10,285,073
Effect of foreign exchange rate changes*	160,936	122,583	193,316	160,761	122,569	193,316
IFRS9 impact at 01.01.2018	-	-	-	-	-	-
Cash and cash equivalents at 31 December - gross value	11,270,506	12,242,063	11,698,460	11,270,425	12,234,872	11,698,363
Impairment allowance	(1,398)	(5,255)	(4,566)	(1,397)	(5,258)	(4,500)
Cash and cash equivalents at 31 December -net value	11,269,108	12,236,808	11,693,894	11,269,028	12,229,614	11,693,863
Cash flow from operating activities include:						
Interest received	1,661,460	1,759,448	1,811,688	1,273,694	1,274,465	1,316,448
Interest paid	(306,797)	(451,235)	(543,190)	(200,734)	(314,748)	(402,071)

The liquidity ratio in RON equivalent calculated in accordance with NBR Regulation 25/2011 was in 2021 between 1.23 and 26.38 (depending on the residual maturity of the assets and the liabilities), while in 2020 was between 1.51 and 32.07.

6. ANNEXES

There are attached to the present report the following documents:

6.1. Changes in the Constitutive Deed

At the meeting of 02.12.2021, the Extraordinary General Meeting of Shareholders of UniCredit Bank S.A. decided to amend the Articles of Association of the Bank by reflecting the requirement contained in art. 67⁶¹ of the NBR Regulation no. 5/2013 so that the Supervisory Board contains an adequate number of independent members, taking into account the principle of proportionality, but not less than 2 independent members. Attached is the GMS Decision regarding the amendment of the Articles of Incorporation.

6.2. List of Bank's subsidiaries and its controlled entities

The list of subsidiaries and of entities controlled by the Bank as of 31 December 2021 is presented in the Annex 2.

6.3. Related parties' lists

The list of related parties is presented in the Annex 3.

6.4. Statements of the Supervisory Board and Management Board members regarding direct or indirect interests in entities

The statements of the Supervisory Board and Management Board members regarding direct or indirect interests in entities are presented in the Annex 4.

6.5. Annexes related to the members of the Supervisory Board and Management Board CVs

The CVs of the members of the Supervisory Board and Management Board are presented in the Annex 5.

6.6. Annexes related to changes in Supervisory Board and Management Board composition

The changes related to the Supervisory Board and Management Board composition are presented in the Annex 6.

6.7. Compliance statement

Statement of the Management Board Members that have assumed the responsibility for the preparation of the Consolidated Financial Statements as of 31 December 2021.

6.8. Financial statements and auditor's report

Consolidated Financial Statements as of 31 December 2021 prepared in accordance with IFRS as endorsed by European Union and audited by the external independent auditor Deloitte Audit SRL.

Mr. Catalin Rasvan Radu Chief Executive Officer Mr. Philipp Gamauf Chief Financial Officer

Revised by,

Maria Georgia Salagean

Accounting & Reporting Director

Annex 1: Changes in the Constitutive Deed





HOTĂRÂREA

ADUNĂRII GENERALE EXTRAORDINARE A ACTIONARILOR

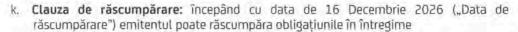
UniCredit Bank S.A. din data de 02.12.2021

Adunarea Generala Extraordinară a Acționarilor UniCredit Bank S.A., persoană juridică română organizată sub forma unei societăți pe acțiuni, administrată în sistem dualist, cu sediul social în București, Bulevardul Expoziției nr. 1F, sectorul 1, România, înregistrată în Registrul Bancar sub nr. RB-PJR-40-011/18.02.1999 și la Registrul Comerțului sub nr. J40/7706/1991, EUID: ROONRC J40/7706/1991, cod unic de înregistrare RO 361536, (denumită în continuare "Banca"), a fost convocată pentru data de 02.12.2021, începând cu ora 09.00 World Trade Center București, situat în București, Piața Montreal, nr.10, sector 1, sala de conferințe "Montreal", în prezența acționarilor înscriși în Registrul acționarilor Băncii la data de referință 15.11.2021, ce reprezintă 98,63 % din totalul drepturilor de vot.

Adunarea Generală Extraordinară a Acționarilor a fost convocată în mod legal de către Directoratul Băncii prin publicarea convocatorului în Monitorul Oficial al României, partea a IV-a, nr. 4446 din data de 28.10.2021 și în ziarul "România Liberă" din data de 27.10.2021, precum și pe pagina de internet a Băncii, potrivit prevederilor art. 117 și art. 117² al. 2 din Legea nr.31/1990 privind societățile, republicată, cu modificările și completările ulterioare.

Asupra aspectelor înscrise la **punctul 1** pe ordinea de zi, Adunarea Generală Extraordinară a Acționarilor a aprobat, cu **100 %** din voturile exprimate de acționarii prezenți sau reprezentați la Adunarea Generală Extraordinară a Acționarilor Băncii:

- Emisiunea de obligațiuni de tip senior nepreferențiale, negarantate cu cupon variabil pentru a îndeplini cerințele minime de fonduri proprii și datorii eligibile (MREL). Emisiunea de obligațiuni de tip senior nepreferențiale face parte din Planul de finanțare pe 2021 și este în concordanță cu strategia de rezoluție adoptată la nivelul grupului UniCredit – punct unic de intrare (SPE). Obligațiunile ce urmează a fi emise vor avea următoarea structură:
 - a. Emitent: UniCredit Bank S.A.
 - b. Investitor: UC SpA Milan
 - Valoare nominală totală: 110.000.000€
 - d. Tip: Senior nepreferențiale, cu clauză de răscumparare la 5 ani și cupon variabil
 - e. Data indicativă a tranzacției: 9 Decembrie, 2021
 - Data indicativă de decontare: 16 Decembrie, 2021
 - Maturitate indicativă: 16 Decembrie, 2027
 - h. Pret de emisiune: 100%
 - i. Valoare nominală/ bucată: 250.000 EUR
 - J. Cupon (indicativ): Euribor 3m + 286 puncte de baza (cu limita de jos la 0.00%) fixat în funcție de condițiile de piață de la data tranzacției



- Documentație: emisiune independenta care nu este parte dintr-un program realizată sub formă de plasament privat (Termeni și condiții, Formular de subscriere)
- Format: obligațiuni la purtător pe piața internațională (număr de identificare ISIN începe cu XS) nelistate la momentul emisiunii
- n. Rating de credit: la data emisiunii nu va fi emis un rating de credit
- Legea sub care se face emisiunea: Legea italiană
- p. Agent de plată și decontare: CITIBANK London branch

Asupra aspectelor înscrise la **punctul 2** pe ordinea de zi, Adunarea Generală Extraordinară a Acționarilor a aprobat, cu **100 %** din voturile acționarilor prezenți sau reprezentați la Adunarea Generală Extraordinară a Acționarilor Băncii:

2. Împuternicește Directoratul (i) de a duce la îndeplinire hotărârea de la punctul 1 și de a negocia și aproba documentele aferente emisiunii de obligațiuni, incluzând după caz, dar fără a se limita la, prospectul de emisiune, contractul de subscriere, contractul cu dealerii, termenii finali ai emisiunii, contractul de intermediere (care pentru evitarea oricarui dubiu vor avea substantial forma și termenii conform celor aprobate la punctul 1 de mai sus) și (ii) de a semna, conform punctului 4 de mai jos, toate documentele aferente aducerii la îndeplinire a hotărârii de la punctul 1.

Asupra aspectelor înscrise la **punctul 3** pe ordinea de zi, Adunarea Generală Extraordinară a Acționarilor a aprobat, cu **100 %** din voturile acționarilor prezenți sau reprezentați la Adunarea Generală Extraordinară a Acționarilor Băncii:

3. Modificarea art. 25.2. din actul Constitutiv al Băncii, care va avea următorul continut:

"Consiliul de Supraveghere va fi alcătuit dintr-un număr adecvat de membri, cuprins între un minim de 3 (trei) și un maxim de 9 (nouă) membri aleși de către Adunarea Generală a Acționarilor Băncii, persoane fizice de cetățenie română sau străină, numiți pentru mandate de maximum 3 (trei) ani de la numire, cu posibilitatea de a fi realeși. Consiliul de Supraveghere va conține un număr adecvat de membri independenți, ținând cont de principiul proporționalității, dar nu mai puțin de 2 membri independenți. În cazul vacanței unui post de membru în Consiliul de Supraveghere care duce la scăderea numărului membrilor Consiliului de Supraveghere sub 3 (trei), Adunarea Generală a Acționarilor va fi convocată fără întârziere pentru completarea locurilor vacante."

Asupra aspectelor înscrise la **punctul 4** pe ordinea de zi, Adunarea Generală Extraordinară a Acționarilor a aprobat, cu **100 %** din voturile acționarilor prezenți sau reprezentați la Adunarea Generală Extraordinară a Actionarilor Băncii:

SAN PUBLIC

4. Împuternicește Președintele Executiv al Băncii și pe oricare dintre Vicepreședinții Executivi ai Băncii să semneze orice documente ce vor fi întocmite în baza hotărârilor Adunării Generale Extraordinare a Acționarilor, precum și să îndeplinească toate acțiunile și formalitățile necesare pentru înregistrarea și/sau publicarea hotărârii Adunării Generale Extraordinare a Acționarilor și/sau a oricăror documente, potrivit reglementărilor legale în vigoare. Președintele Executiv al Băncii și, respectiv, oricare dintre Vicepreședinții Executivi ai Băncii pot împuternici oricare 2 (doi) salariați ai Băncii pentru aducerea la îndeplinire a acestui mandat.

Redactată astăzi, 02.12.2021

Președinte de ședință Antoaneta Curteanu Secretar de ședință Sevastița Drăghici



R O M Â N I A UNIUNEA NAȚIONALĂ A NOTARILOR PUBLICI SOCIETATE PROFESIONALĂ NOTARIALĂ "DURNESCU și Asociații"

Licența de funcționare nr. 249/3526/13.09.2016 Sediul: Str. Jean Louis Calderon nr. 57, etaj 1 și 2, Sector 2, București Tel: 021.331.20.71 / 0723.288.948, Fax: 021.331.20.99 e-mail: secretariat@bnpdurnescu.ro

ÎNCHEIERE DE AUTENTIFICARE NR. 8262 ANUL: 2021 LUNA DECEMBRIE ZIUA: 02

Fig. PRĂJANU IOAN-CLAUDIU, notar public, la cererea părții m-am deplasat la adresa din Mun. București. Piața Montreal, nr.10, Sector 1, sala de conferințe " Montreal", unde am găsit pe:

- CURTEANU AN'	FOANETA, cetățean român, domiciliată îr
	data de
	cunoscută personal de notar, în calitate
de Președinte de Ședință al 02.12.2021.	Adunării Generale Extraordinare a Acționarilor UniCredit Bank S.A. din data de
- DRĂGHICI SEV	ASTIŢA, cetățean român, domiciliată în Mun.
	la data
re in increase animain him	cunoscută personal de notar, îr
calitate de Secretar de Şedin	ță al Adunării Generale Extraordinare a Acționarilor UniCredit Bank S,A. din data
de 02.12.2021.	
care, după ce au citit	actul, au declarat că i-au înțeles conținutul, că cele cuprinse în act reprezintă voința

care, după ce au citit actul, au declarat că i-au înțeles conținutul, că cele cuprinse în act reprezintă voința lor, au consimțit la autentificarea prezentului înscris și au semnat unicul exemplar.

În temeiul art. 12 lit. b) din Legea notarilor publici și a activității notariale nr. 36/1995, republicată, cu modificările ulterioare,

SE DECLARĂ AUTENTIC PREZENTUL ÎNSCRIS

S-a perceput onorariul de 300 lei plus 57 lei TVA cu factura seria FV nr. 64412/2021.

NOTAR PUBLIC PRĂJANU IOAN-CLAUDIU s.s. indescifrabil/l.s. stampilă notar

PREZENTUL DUPLICAT S-A ÎNTOCMIT ÎN 6 (ȘASE) EXEMPLARE, DE PRĂJANU IOAN-CLAUDIU, NOTAR PUBLIC, ASTĂZI, DATA AUTENTIFICĂRII ACTULUI ȘI ARE ACEEAȘI FORTĂ PROBANTĂ CA ORIGINALUL.

NOTAR PUBLIC
PRĂJANU IOAN-CLAUDIU

CONSTITUTIVE ACT

OF

UniCredit Bank S.A.

CHAPTER I

NAME, LEGAL FORM, REGISTERED OFFICE, LEGAL BASIS, LOGO

Art. 1 NAME

- 1.1. The name of the banking company is **UNICREDIT BANK S.A.** (hereinafter called "the Bank").
- 1.2. All invoices, letters, publications and any other documents issued by the Bank shall include the information required by applicable legal provisions.

Art. 2 LEGAL FORM

The Bank is incorporated as a Romanian joint-stock company, which carries out its activity under the applicable laws of Romania and the provisions herein.

Art. 3 REGISTERED OFFICE AND LEGAL BASIS

- 3.1. The registered office of the Bank is Bucharest, 1F, Expozitiei Boulevard, sector 1, Romania.
- 3.2. The Bank's registered office may be moved to any other location in Romania under the resolution passed by the General Meeting of Shareholders, in accordance with the applicable legal provisions.
- 3.3. The Bank is part of the UniCredit Group (the "Group"). As a member of the Group, the Bank must comply, subject to applicable law, with the directives received from UniCredit SpA (the "Holding Company" and the "Holding Guidelines", respectively). The Holding Guidelines are those rules which define a clear governance, organization model and managerial responsibility in Group key processes issued in the exercise of the Holding Company's powers to supervise and co-ordinate the Group, in accordance with the instructions issued by the Bank of Italy aimed at maintaining Group stability.
- 3.4. Subject to applicable law, the Bank agrees to provide the Holding Company, with all data and information regarding its activities.

Art. 4 SECONDARY PLACES OF BUSINESS AND SUBSIDIARIES

The Bank may establish (i) secondary places of business, i.e. branches, agencies,
UniCredit Bank Confidential
UniCredit Bank Confidential

representative offices or other offices without legal personality and (ii) subsidiaries, both in Romania and abroad, in accordance with this Constitutive Act and applicable laws.

Art. 5 LOGO

The Bank's logo is registered with the Chamber of Commerce and Industry and with the Trade Register.

CHAPTER II

DURATION

Art. 6

The Bank has been established for an unlimited period of time. The General Meeting of Shareholders may decide to terminate the Bank's activity in accordance with applicable law.

CHAPTER III

OBJECT OF ACTIVITY

Art. 7

- 7.1. The Bank's main field of activity is "Monetary intermediation" (CAEN Code 641). The Bank's main activity is "Other monetary intermediation activities" (CAEN Code 6419).
- 7.2. Therefore, the Bank will carry out banking operations such as:
 - (i) receipt of deposits and other reimbursable funds (6419);
 - (ii) contracting loans, including: consumer loans, mortgage loans, financing commercial transactions, factoring, discounting and forfeiting operations (6419);
 - (iii) money transfer services (6419);
 - (iv) issuance and management of payment instruments, such as: credit cards, travel checks, and other similar instruments, including issuance of emoney (6612);
 - (v) issuance of guarantees and assuming commitments (6419);
 - (vi) transactions on its own behalf or on behalf of customers, according to the law, with (6419):

- money market instruments, such as: checks, bills of exchange, promissory notes, certificates of deposits;
- foreign currency;
- futures;
- exchange rate and interest rate linked instruments;
- securities and other financial instruments;
- (vii) intermediation in securities and other financial instruments offer, either by their underwriting and placement, or by placement and performing of related services in compliance with the law (6612);
- (viii) advising on capital structure, business strategy and other related issues, advising and providing services related to mergers and acquisitions of commercial companies (6619);
- (ix) intermediation on the interbank market (6419);
- (x) management of the customers' portfolio and related consultancy services (6612);
- (xi) custody and management of the securities and other financial instruments (6419);
- (xii) services regarding data supply and references related to credit activity (6419):
- (xiii) renting of safe boxes (6419);
- (xiv) depositing assets of investment funds and investment companies (6419);
- (xv) distribution of investment funds' units and investment companies' shares; (6419);
- (xvi) acting as operator of the electronic archive of movable securities (6419);
- (xvii) transactions with precious metals, gems and objects thereof (6419);
- (xviii) data processing services, database management, and other similar services provided to third parties (6311);
- (xix) shareholding in other companies' share capital (6419);
- (xx) lease of real estate and movable assets, in compliance with the law (6820);
- (xxi) mandate operations, consisting of:
- performance of insurance activities as insurance agent (6622);
- opening of collection accounts in the name and on behalf of the customers with

- the banks with whom the Bank has concluded collection agreements (6419);
- transfer of amounts, in the name of the customers, from the customer's account with the State Treasury to the customer's account opened with the Bank, under the agreement concluded between the Bank and the Ministry of Public Finance (6419);
- executing debit instructions in the name and on behalf of the customers Direct debit (6419);
- accepting and executing by the Bank of transfer requests received by SWIFT (MT101 and MT104) from the customers' accounts, based on the mandate given by such customers to the Bank (6419);
 - (xxii) financial leasing (6491);
 - (xxiii) administration of patrimony (movable and immovable assets owned by the Bank, but not affected for the Bank's financial activities) (6820);
 - (xxiv) mandate operations (non-financial) for and on behalf of UniCredit Banking Group entities (6419);
 - (xxv) colection and preparing of applicants credit documentation and data entry in the financier' application (6619)
 - (xxvi) intermediation of the electronic invoicing and electronic archiving services provided by Transfond (6619).
 - (xxvii) promoting and selling digital signatures certificates (6419).
- 7.3. The Bank may also perform certain activities related to its main object of activity such as: possession and management of real estate and movable assets necessary for the Bank's activity or for its employees' use, including operations with real estate and movable assets designed to enhance their employees' proficiency, to organise recreational and leisure facilities, and to ensure dwellings for the employees and their families.
- 7.4. The Bank will carry out the above-mentioned operations in compliance with the law.
- 7.5. In order to carry out operations that are regulated by special laws and regulations, the Bank will require and obtain all necessary permits and approvals.
- 7.6. The Bank may carry out any other activities or services, to the extent they relate to the financial field, by observing the special legal provisions which regulate the respective activities, if applicable, including, but not limited to:
 - (i) acting as an agent of American Express Service Europe for issuing charge cards in favor of the Bank's clients (6419);

- (ii) services regarding accounts transactions on behalf of clients holding type companies and/or groups (based on mandate), for the administration of capital flows and cash management of companies from the group/holding (treasury operations) (6419).
- 7.7. The Bank can also carry out other activities for its customers, which, although not associated to the developed activities, represents an extension of the banking operations.
- 7.8. The Bank may perform the following activities:
 - (i) depositing of assets of private administrated pension funds (6629); depositing of financial assets of facultative pension funds (6629);
 - (ii) marketing of private administrated pension funds (6629); marketing of facultative pension prospectus (6629).
- 7.9 The Bank may carry out any other activities or operations necessary for carrying out the authorized object of activity.

CHAPTER IV

REGISTERED CAPITAL

Art. 8

The Bank's registered capital is RON 455,219,478.30, paid in full, divided into 48,948,331 equal and dematerialized nominative shares of RON 9,3 each, and numbered from 1 to 48,948,331.

CHAPTER V

SHARES

Art. 9

The shares issued by the Bank are nominative and in dematerialized form and are registered in the shareholders register. The Bank may issue shareholding certificates to the shareholders, in the form determined by the Management Board in accordance with Company Law no. 31/1990, as republished and futher amended from time to time (hereinafter referred to as the "Company Law").

Art. 10

The shares are indivisible and have the same nominal value of RON 9,3 each.

Art. 11

All shares grant the same rights and obligations to their respective shareholders. The Bank is entitled to issue classes of shares that grant different rights to their respective shareholders, in accordance with Company Law.

Art. 12

Each share grants to its shareholder a voting right in the General Meeting of Shareholders.

Art. 13

Upon the prior approval of the National Bank of Romania and with the approval of the General Meeting of Shareholders, the Bank may redeem its shares in order to reduce the registered capital while maintaining the minimum number of shareholders and the required level of registered capital.

CHAPTER VI

SHAREHOLDERS' RIGHTS AND OBLIGATIONS

Art. 14

The shareholders have those rights and obligations towards the Bank as derived from this Constitutive Act and the applicable legal provisions.

Art. 15

Proportional with the participation in the registered capital, each shareholder has the following main rights:

- the right to receive dividends according to the resolution of the General Meeting of Shareholders; in case of dissolution of the Bank, the right to receive a part of the net assets, corresponding to the number of shares held;
- (ii) the right to participate in the General Meeting of Shareholders, to vote, elect, and be elected in the Bank's management structures;
- (iii) the right to be informed with regard to the Bank's balance sheet;
- (iv) the preference right to acquire shares upon an increase of the share capital as set forth in Company Law.

Art. 16

The shareholders are liable towards the Bank for the payment of their subscribed share capital.

Art 17

The shareholders by virtue of their shareholding accept to adhere to the Bank's Constitutive Act, as amended from time to time, and to any resolution validly passed by the General Meeting of Shareholders.

CHAPTER VII

TRANSFER OF SHARES

Art. 18

The transfer of the ownership right over the shares issued by the Bank shall become effective by declaration in the shareholders' register signed by the assignee and assignor or by their proxies. Such declaration shall be operated in the shareholders' register by the Bank's representative specifically authorized to this end.

The transfer of the ownership right over the shares issued by the Bank can also be performed based on a notarized share transfer agreement. However, such notarized share transfer agreement will only produce its effects towards the Bank from the moment the Bank, through its representative specifically authorized to this end, operates the relevant entries in the shareholders' register, as soon as practicable after receipt of notarized share transfer agreement. The Bank's obligations with regard to the transferred shares cannot be triggered unless the above conditions are met.

CHAPTER VIII

GENERAL MEETING OF SHAREHOLDERS

Art. 19

The General Meeting of Shareholders consists of all shareholders. The General Meeting of Shareholders may be ordinary or extraordinary.

Art. 20

The ordinary and extraordinary General Meetings of Shareholders shall take place at the Bank's registered office or in any other location specified in the convening notice.

Art. 21

21.1. The meetings of the General Meeting of Shareholders will be convoked by the Management Board or by the Supervisory Board, in accordance with the provisions of the law.

- 21.2. The General Meetings of the Shareholders will take place at the earliest 30 (thirty) days after the publishing of the convening notice in the Official Gazette and in a large circulation newspaper in the city where the registered office is located, and as set forth in Company Law. The convening notice will specify the place and date of the meeting, its agenda and the entire text of any proposed changes to the Constitutive Act. The convening notice may also include the date and the time of a second meeting in case the first meeting cannot be held. The convening of the General Meeting of Shareholders by any other means, including, but not limited to registered letter, is strictly forbidden.
- 21.3. The Management Board shall immediately convene the General Meeting of Shareholders upon the written request of shareholders representing at least 5% of the share capital of the Bank.

21.4. Quorum and Voting Requirements

The quorum and voting requierements for the General Shareholders Meetings are

those established by the Company Law.

Art. 22

The vote in the General Meeting of Shareholders is open, except for the situations when the secret vote is required by Company law.

Art. 23

Shareholders may be represented in the General Meeting of Shareholders by other shareholders or by other persons under a special power of attorney, according to Company Law.

Art. 24

- 24.1. Any shareholder who, either personally or as a representative of another person, has, with respect to a certain matter, an interest contrary to the Bank's interest, must refrain from voting on that matter.
- 24.2. The resolutions of the General Meeting are binding for both the shareholders who did not attend the meeting and the ones who voted against such resolutions, and may be challenged according to Company Law.
- 24.3. The Ordinary General Meeting of Shareholders will be summoned at least once a year, within no more than five (5) months from the closure of the financial year (or within any other term as may be required under the applicable legal provisions), as well as whenever decisions under its legal competence or this Constitutive Act must be made.
- 24.4. The Extraordinary General Meeting of Shareholders will be convened whenever decisions under its legal and statutory competence must be made.

- 24.5. The Ordinary General Meeting of Shareholders shall have the competences established by the Company Law.
- 24.6. The Extraordinary General Meeting shall have the competences established by the Company Law, excepting the following competence that is delegated to the Management Board:
- (i) completing the object of activity of the Bank, with the obligation to accordingly inform the Supervisory Board;

CHAPTER IX

SUPERVISORY BOARD

Art 25

- 25.1. The Supervisory Board is the statutory body of the Bank which is responsible for supervision and control of the Bank, in particular of shall supervise the exercise of powers by the Management Board and the conduct of the Bank's business activities.
- 25.2. The Supervisory Board shall consist of an adequate number of members, between a minimum number of 3 (three) members and a maximum number of 9 (nine) members elected by the General Meeting of Shareholders of the Bank, either Romanian or foreign natural persons, appointed for mandates of maximum 3 (three) years from their appointment, with the possibility of being reappointed. The Supervisory Board shall comprise a sufficient number of independent members, taking into consideration the principle of proportionality, but not less than two independent members. In case of vacancies in the Supervisory Board decreasing the number of members of the Supervisory Board beneath 3 (three) members, a General Meeting of Shareholders shall be called without delay to fill the vacant places.
- 25.3. Each member of the Supervisory Board shall conclude a professional liability insurance policy as required by the relevant legal provisions.
- 25.5. The members of the Supervisory Board may not concurrently be also members of the Management Board. Moreover, they may not cumulate the capacity of member in the Supervisory Board with that of Bank's employee.

Art. 26

- 26.1. The Supervisory Board is headed by a Chairman appointed by the Supervisory Board from among its members. The Supervisory Board may also appoint from among its members a Vice-Chairman. In case of vacancy of a position of member in the Supervisory Board, the Supervisory Board may proceed to the appointment of a temporary member until the convening of the General Meeting of Shareholders.
- 26.2. The Supervisory Board shall create an Audit Committee and any other consultative committee as required by law or as deemed necessary by the Supervisory Board in accordance with applicable legal regulations. Any such committee shall consist of at least two members of the Supervisory Board and shall have at least one independent member of the Supervisory Board. Such committees may be charged with the carrying out of investigations and the drawing up of recommendations for the Supervisory Board. The detailed specification of powers, organisation, membership and adoption of resolutions shall be stipulated within the Rules of Procedures of such committees to be approved by the Supervisory Board.

Art. 27

- 27.1. The Supervisory Board decides upon all matters set forth under its competence by the applicable legal provisions.
- 27.2. The meetings of the Supervisory Board shall be held whenever necessary, but at least once within a period of 3 (three) months, either at the Bank's registered office or at any other place, in Romania or abroad. Each member of the Supervisory Board may authorize another member of the Supervisory Board to represent him at the Supervisory Board meeting. One attending member may represent only one absent member.
- 27.3. The members of the Management Board may participate in meetings of the Supervisory Board upon invitation. The members of the Management Board do not have the right to vote in the Supervisory Board. The detailed procedure for the organization, convocation of meetings and adoption of resolutions of the Supervisory Board are stipulated in the Rules of Procedure of the Supervisory Board.
- 27.4. The meetings of the Supervisory Board may also be held validly in or outside the registered office in Romania and abroad by any means of communication by which all members of the Supervisory Board may simultaneously see and hear each other during the meeting.
- 27.5. In extraordinary situations the meetings of the Supervisory Board may also be held validly in or outside the registered office in Romania and abroad by any means of communication by which all members of the Supervisory Board may simultaneously hear each other during the meeting.

27.6. Quorum and Voting Requirements

The quorum and voting requirements for the Supervisory Board's meetings are those established by the Company Law.

- 27.7. Apart from its general competence to supervise and control the Bank, the Supervisory Board shall have also the following competences:
 - to supervise the enforcement of resolutions passed by the General Meeting of Shareholders and to deal with any matter which has been expressly delegated to it by the General Meeting of Shareholders;
 - (ii) to approve the overall strategy and the guidelines of the Bank;
 - (iii) to preapprove prior to the Management Board's submission for approval to the General Meeting of Shareholders the financial statements and the proposals of the Management Board concerning the distribution of profit or the settlement of loss and to submit to the General Meeting of Shareholders its opinion;
 - (iv) to preapprove prior to the Management Board's submission for approval to the General Meeting of Shareholders the proposal for the appointment of the financial auditor received from the Audit Committee and to approve the remuneration of the financial auditor after the Management Board's proposal to the Audit Committee;
 - (v) to preapprove the budget of income and expenses of the Bank and, as the case may be, the activity program for the following financial year which has been prepared by the Management Board;
 - (vi) to approve the opening and closing of subsidiaries in Romania and abroad and the opening and closing of secondary places of business abroad;
 - (vii) to propose to the General Meeting of Shareholders the issuance of any category of shares and bonds in the Bank, based on the Management Board's proposal;
 - (viii) to appoint and revoke the Management Board members and to elect from the members thus appointed, the Chairman of the Management Board;
 - (ix) to appoint in case of vacancy of a position in the Supervisory Board or in the Management Board a temporary member until the appointment of a new Supervisory Board member by the General Meeting of Shareholders or for the period remaining until the expiry of the Management Board's mandate respectively;
 - to give approval for the appointment, removal and remuneration of the Head of the Internal Audit Department by the Management Board;

- (xi) to approve the Rules of Procedure of the Management Board and of the Supervisory Board respectively;
- (xii) to appoint the members of the operating level committees, such as the Audit Committee or any other committee created by the Supervisory Board;
- (xiii) to organize the internal control framework, according to the applicable legal provisions;
- (xiv) to answer in writing to the notifications of the shareholders who exert their control right upon the management of the Bank.
- (xv) to approve any delegation to the Management Board of any of the matters set forth in this article, according to the applicable legal provisions.

CHAPTER X

MANAGEMENT BOARD

Art. 28

- 28.1. The Management Board is the statutory body of the Bank which is responsible for the management of all activities of the Bank, including monitoring and control of the business objectives of the Bank. The Management Board takes decisions on any matters of the Bank, unless such decisions are reserved to other bodies according to legal regulations or this Constitutive Act.
- 28.2. The Management Board shall be composed of three to nine (3-9) members. The number of the Management Board members must always be odd. The members of the Management Board may be Romanian or foreigh natural persons and shall be elected by the Supervisory Board for a mandate of 3 (three) years with the possibility of being reappointed. The Supervisory Board shall also appoint the Chairman of the Management Board who shall at the same time act as Chief Executive Officer of the Bank. The members of the Management Board may be revoked at any time by the Supervisory Board. In case of vacancy, the Supervisory Board will proceed without any delay to the appointment of a new member until the Management Board's mandate expires.
- 28.3. Each member of the Management Board shall conclude a professional liability insurance policy as required by the relevant legal provisions.
- 28.4. The Management Board shall have, in particular, the following powers and responsibilities:
 - (i) to observe and ensure the enforcement of resolutions passed by the General Meeting of Shareholders and the Supervisory Board and to exercise the duties expressly delegated by the General Meeting of Shareholders and by the Supervisory Board to the Management Board;

- (ii) to present to the Supervisory Board for preapproval and to submit to the General Meeting of the Shareholders for the approval the proposal of the financial statements and proposals concerning the distribution of profits or settlement of the losses and the Report of the Management Board;
- (iii) to propose and submit for the approval by the General Meeting of Shareholders the income and expenses budget of the Bank and the activity program for the following financial year after preapproval by the Supervisory Board;
- (iv) to approve the opening and closing of secondary places of business in Romania, reporting to the Supervisory Board accordingly;
- (v) to review and submit to the Audit Committee the proposal for the appointment of the financial auditor, to conclude contracts regarding such financial audit services in relation with the audit of the financial reports of the Bank with the financial auditors, members of the Chamber of Financial Auditors of Romania or with international financial audit companies approved by the Chamber of Financial Auditors of Romania which have been approved by the General Meeting of Shareholders;
- (vi) to approve credits to persons who have special relations with the Bank, in accordance with the regulations of the National Bank of Romania and any other applicable law;
- (vii) to contract insurance policies for the Bank through an insurance company against the risk of terrorism, robbery, officer's and director's liability and other risks specific to the banking activity;
- (viii) to establish and approve operating guidelines, internal rules and procedures of the Bank in compliance with the Holding Guidelines, except as otherwise determined by this Constitutive Act;
- (ix) to prepare and implement yearly and long term business plans, financial plans and the strategic plans of the Bank in accordance with the legal provisions in force and the Bank's Constitutive Act;
- (x) to issue the overall strategy and the guidelines of the Bank;
- (xi) to establish the annual crediting policy and investment policy consistent with the general economic policy of the Bank and with the Holding Guidelines;
- (xii) to organize the internal banking control framework, according to the applicable legal provisions;
- (xiii) to approve the Signing Rules of the Bank, as well as the competences of the members of the Management Board and other employees of the Bank in such respect;

- (xiv) to establish the functions and salary limits of the employees of the Bank, as well as the system of bonuses, incentives and other similar rights to the employees and to approve the level of salaries, bonuses, facilities and other incentives as set forth in the approved budget of the Bank;
- (xv) to apply administrative and disciplinary sanctions to the employees of the Bank and/or to delegate it in accordance with the Bank's internal rules and procedures and in accordance with the provisions of the Romanian applicable law in force;
- (xvi) to approve and revoke the appointment of managers and deputy managers of departments, managers and deputy managers of secondary places of business of the Bank and/or to delegate such competence in accordance with the internal rules and regulations and with the applicable legal provisions;
 - (xvii) to approve the issuance of any guarantee, bid, or performance guarantee or similar credit support instrument or any comfort letter by the Bank, on its own behalf, other than guarantees in respect of ordinary course undertakings by way of normal trade credits with a value higher than EUR 5,000,000 or equivalent, only with prior notification of the Supervisory Board:
 - (xviii) to approve the strategy and the level of interests, commissions, fees, tariffs and similar charges, to the extent they represent a material change as compared to the previously used charges;
 - (xix) to approve any kind of credit facility in RON (Romanian Lei) and foreign currency, including the issuance of guarantee letters, endorsements, discounts of commercial securities, of letters of credit, lump amounts, purchase of bonds and other securities of a single debtor, which, cumulated with all current obligations of such debtor exceeds 10% exposure of the own funds of the Bank (hereinafter referred to as "Large Exposure") or increases to such Large Exposure, within the limits stipulated by law and this Constitutive Act. Any such Large Exposure or increase of it shall be reported to the Supervisory Board quarterly. The approval of any credit facility for a single debtor, which, cumulated with all current obligations of such debtor is below such 10% exposure of the own funds of the Bank can be delegated by the Management Board in accordance with the law, internal regulations;
 - (xx) to approve the necessary measures in order to recover non performing loans, including by datio in solutum, by converting the receivables into shares of the debtor company or any other method to fully or partially cash the receivables and/or to delegate it in accordance with the internal regulations;

- (xxi) to analyse the credit portfolio and risk provisions; the evolution of the bad credit portfolio; the accomplishment of the budget indicators; investments; the overall activity of secondary offices; the condition and evolution of certain balance posts that influence the patrimony and the yields of the Bank; and to present periodically reports to the Supervisory Board in these respects;
- (xxii) to approve the use of the specific risk provisions and the transfer to losses of the receivables that have not been cashed resulting from the Bank's activity, including but not limited to lending activity, in accordance with the legal provisions in force;
- (xxiii) to approve the lease of movables and real estate according to the law and Group regulations;
- (xxiv) to update the scope of activity of the Bank if requested by effect of the law and/or National Bank of Romania requirements and to update this Constitutive Act accordingly;
- (xxv) to supplement the object of activity of the Bank, with the corresponding obligation to inform the Supervisory Board;
- (xxvi) to resolve upon any other matters in accordance with the legal provisions in force and the present Constitutive Act.
- 28.5. Any meeting of the Management Board shall be quorate in case the simple majority of its members are present at the relevant meeting.
- 28.6. The meetings of the Management Board may also be held validly via videoconference or other means of communication provided that all the conditions in the Company Law, of this Constitutive Act and the Rules of Procedure of the Management Board are observed.
- 28.7 In extraordinary situations, the decisions of the Management Board may also be validly passed by means of unanimous written vote of its members, without being necessary to hold a meeting provided that all the conditions in the Company Law and in the Rules of Procedure of the Management Board are observed.
- 28.8 The Management Board shall decide with respect to any matters that fall into its competence on the basis of an affirmative vote of a simple majority of the members attending the respective meeting.
- 28.9 The meetings of the Management Board shall be held whenever necessary, but at least once a month, at the bank's registered office or in any other location, in compliance with the conditions set forth in the Company Law, in the present Constitutive Act and in the Rules of Procedure of the Management Board.
- 28.10. The members of the Management Board may be represented at the meetings of the Management Board by other members of the Management Board provided that such representation is based upon a power of attorney specifically issued

to such purpose. An attending member may represent only one absent member.

CHAPTER XI

ORGANIZATIONAL STRUCTURE

Art. 29

- 29.1. The execution of the banking activities and services supporting the execution of the banking activities and the management thereof except for the responsibilities of the statutory bodies of the Bank shall be organized in the Headquarters and in secondary places of business.
- 29.2. The Headquarters prepares the documents for the decision-making of the Bank's statutory bodies, organizes the execution of their decisions in accordance with the instructions of the Management Board, performs the centralized tasks in the field of supporting services and performs the banking activities within the scope determined by the Management Board. The Headquarters is located at the Bank's registered office.
- 29.3. The secondary places of business shall perform banking activities and provide supporting services according to the scope of activity which are vested by the Bank's management.
- 29.4. The organizational structure of the Headquarters and the organizational structure of the secondary places of business, specification of their activities, powers, the responsibilities of the organizational units, the employees as well as competences on the individual levels of management are governed by the internal rules and procedures drawn up in compliance with the Holding Guidelines and applicable regulations, including but not limited to:
 - the Governance Rules (i.e. Functioning Regulation, the document that defines the organizational set up, duties and responsibilities assigned to the structures);
 - (ii) the system of delegated powers approved, and from time to time amended by the Management Board in accordance with this Constitutive Act and legal regulations.
- 29.5. The tasks and scope of activity of the secondary places of business and the Headquarters as the levels of management, shall be determined by the above internal regulations of the Bank in compliance with legal regulations in such way, that the powers and the responsibility for risk management and for bussiness activities (transactions) are separated in accordance with legal and regulatory framework. The requirements of the Holding Guidelines shall be reflected in organization and designation of the tasks of the Headquarters and the secondary places of business as well as internal organizational units of the Bank provided

that legal regulations are complied with.

29.6. The Management Body must ensure that an adequate activity management framework exists within the Bank's Group and that such framework is compliant with the structure, activity and risks related to the Group and its entities.

CHAPTER XII

REPRESENTATION RULES

Art. 30 ACTING AND SIGNING ON BEHALF OF THE BANK

30.1. In its current operations and in relation with third parties, the Bank will be bound by the signatures of any two members of the Management Board or by two employees empowered to this effect by any two members of the Management Board.

CHAPTER XIII

ACCOUNTING RECORDS AND BALANCE SHEET

Art. 31

The Bank will keep the records requested by applicable law.

Art. 32

The Bank shall constitute all necessary reserves, as required by applicable law.

CHAPTER XIV

DISTRIBUTION OF PROFIT AND LOSS SETTLEMENT

Art. 33

- 33.1. The Bank's annual profit after tax, as stipulated in the balance sheet approved by the General Meeting of the Shareholders, will be distributed in accordance with the regulations and resolutions of the General Meeting of Shareholders and the applicable law.
- 33.2. In case the Bank reports a loss in the current year, the General Meeting shall be obliged to resolve on a loss settlement when approving the financial statements, in accordance with the legislation in force.

CHAPTER XV

DISSOLUTION AND WINDING-UP

Art. 34

The Bank will be dissolved in any of the following cases:

- (i) expiration of the Bank's duration, if a limited duration has been established;
- (ii) impossibility to carry out the object of activity;
- (iii) pursuant to the resolution of the General Meeting of Shareholders;
- (iv) bankruptcy;
- (v) reduction of the Bank's registered capital and funds by at least 50% or to a level where the Bank, in compliance with the Romanian banking regulations applicable on that moment, fails to meet the conditions pertaining to the minimum registered capital;
- (vi) reduction (for a minimum of 9 (nine) months) of the minimum number of shareholders stipulated by applicable law;
- (vii) in any other cases set forth in the applicable legislation.

Art. 35

The Bank's winding-up will be carried out according to Company Law and the relevant regulations issued by the National Bank of Romania to such purpose, by a liquidator appointed in accordance with the relevant legal provisions.

CHAPTER XVI

FINAL PROVISIONS

Art. 36

This Constitutive Act may be altered anytime pursuant to a resolution of the General Meeting of Shareholders in compliance with applicable law and the provisions hereof.

Art 37

This Constitutive Act shall be supplemented with all applicable legal provisions.

Art. 38

The minutes of the meetings held by any of the governing bodies of the Bank referred to in this Constitutive Act, the decisions adopted by the respective bodies, as well as the materials submitted and/or presented to such bodies (including their agenda) shall

be made in English or, if so required by the relevant legal provisions, in Romanian with a translation into English. In case of any discrepancy between the Romanian and English versions, the Romanian version shall prevail.

Art. 39

This Constitutive Act is drawn up in both Romanian and English languages. In case of any discrepancy between the Romanian and English versions, the Romanian version shall prevail.

December 2nd, 2021

Rasvan Radu,

Executive Chairman

by CATALIN-RASVAN RADU Date: 2021.12.02 16:47:14 +02'00' Antoaneta Curteanu,

Executive Vice-Chairman

Digitally signed by ANTOANETA CURTEANU Date: 2021.12.02

15:45:26 +02'00'

Annex 2: List of Bank's subsidiaries and its controlled entities

The list of subsidiaries and entities controlled by the Bank

The list of UniCredit Bank SA's subsidiaries controlled as of 31 December 2021 consists of:

No.	Legal entity name Shareholding (%)		Entity type	Sole fiscal code	Trade Register No.	General Banking/IFN Register No.
1	UniCredit Consumer Financing IFNS.A.	50.10%	Subsidiary – directly controlled	24332910	J40/13865/2008	RG-PJR-41-110247 RG-PJR-41-110065
2	UniCredit Leasing Corporation IFN S.A.	99.98%	Subsidiary – directly and indirectly controlled	14600820	J40/3396/2002	RG-PJR-41-110176 RS-PJR-41-110031
3	Debo Leasing SRL*	99.97%	Subsidiary –indirectly controlled	15948432	J40/16182/2003	-
4	UniCreditInsurance Broker S.R.L*	99.98%	Subsidiary –indirectly controlled	15514018	J40/8111/2003	-

^{*)} These legal entities are directly controlled by UniCredit Leasing Corporation IFN S.A

Annex 3: Related parties' lists

List of related parties

The list of UniCredit Bank SA's related parties as of 31 December 2021 consists of:

Curr.		
No.	Affiliate Part name	Affiliate Part Type
1	UNICREDIT BANK SA	Grup UniCredit
2	UNICREDIT BANK AUSTRIA AG	Grup UniCredit
3	UNICREDIT BANK AG, GERMANY	Grup UniCredit
4	UNICREDIT BANK AG SINGAPORE	Grup UniCredit
5	UNICREDIT BANK HUNGARY ZRT	Grup UniCredit
6	UNICREDIT SPA	Grup UniCredit
7	UNICREDIT BANK CZECH REP. AND SLOVAKIA	Grup UniCredit
8	UNICREDIT BANK AG, NEW YORK BRANCH	Grup UniCredit
9	UNICREDIT BANK CZECH REP. AND	Grup UniCredit
9	SLOVAKIA,SLOVAKIA BR	Grup officiedit
10	UNICREDIT BULBANK AD	Grup UniCredit
11	UNICREDIT BANKA SLOVENIJA D D	Grup UniCredit
12	UNICREDIT BANK IRELAND PLC	Grup UniCredit
13	UniCredit SpA London Branch	Grup UniCredit
14	ZAGREBACKA BANKA DD	Grup UniCredit
15	UNICREDIT BANK AG LONDON BRANCH	Grup UniCredit
16	UNICREDIT BANK AG, HONG KONG	Grup UniCredit
17	AO UniCredit Bank	Grup UniCredit
18	UNICREDIT BANK SERBIA JSC	Grup UniCredit
19	UniCredit Luxembourg SA	Grup UniCredit
20	FactorBank AG	Grup UniCredit
21	UniCredit SpA, China	Grup UniCredit
22	UniCredit Bank AG, G	Grup UniCredit
23	UniCredit SpA, Abu D	Grup UniCredit
24	UNICREDIT LEASING FLEET MANAGEMENT SRL	Grup UniCredit
25	UNICREDIT LEASING CORPORATION IFN S.A.	Grup UniCredit
26	UNICREDIT INSURANCE BROKER S.R.L.	Grup UniCredit
27	DEBO LEASING IFN SA	Grup UniCredit
28	UNICREDIT FACTORING S.p.A.	Grup UniCredit
29	UNICREDIT CONSUMER FINANCING IFN S.A.	Grup UniCredit
30	U.B.I.S.AUSTRIA GMBH VIENA SUC.BUCURESTI	Grup UniCredit
31	UNICREDIT FACTORING EAD	Grup UniCredit
32	UCTAM RO SRL	Grup UniCredit
33	UniCredit Factoring	Grup UniCredit
34	U.B.I.S. SCPA MILANO SUCURSALA BUCURESTI	Grup UniCredit
35	YAPI VE KREDI BANKASI AS	Grup UniCredit

Curr. No.	Affiliate Part name	Affiliate Part Type
36	YAPI KREDI FAKTORING	Grup UniCredit
37	Bodirca Daniela Margareta	Grup UniCredit
38	Mihai Ovidiu Lazar	Management / Corporate officer
39	Guruianu Cornel-Marius	Management / Corporate officer
40	Bodirca Cristian	Management / Corporate officer
41	Mihaela Petraru	Management / Corporate officer
42	Roxana Bujor	Management / Corporate officer
43	Gabriel Jeflea	Management / Corporate officer
44	Eugenia Bolboros	Management / Corporate officer
45	Elena Florea	Management / Corporate officer
46	Antoaneta Curteanu	Management / Corporate officer
47	Ghiulea Daniel	Management / Corporate officer
48	Nedelcu-Popescu Loredana-Elena	Management / Corporate officer
49	Simona Petrescu	Management / Corporate officer
50	Andrei Bratu	Management / Corporate officer
51	Catalin Rasvan Radu	Management / Corporate officer
52	Dragos Birlog	Management / Corporate officer
53	Vedel Razvan-Florin	Management / Corporate officer
54	Mocanu Claudia	Management / Corporate officer
55	Dutu Ana Maria	Management / Corporate officer
56	Ilie Daniela	Management / Corporate officer
57	Adrian Codirlasu	Management / Corporate officer

Curr. No.	Affiliate Part name	Affiliate Part Type
58	AMALIA ELENA RADU	Management / Corporate officer
59	Dutu Gheorghe Marius	Management / Corporate officer
60	Guruianu Alis Daniela	Management / Corporate officer
61	Smartrade International	Management / Corporate officer
62	Mocanu Sorin Alexandru	Management / Corporate officer
63	CIRSTEA GABRIEL	Management / Corporate officer
64	Global Plast	Management / Corporate officer
65	BIRLOG ANDREEA MADALINA	Management / Corporate officer
66	E.G.S. BUILDING CONSTRUCT SRL	Management / Corporate officer
67	Ghiulea Alexandrina	Management / Corporate officer
68	Global Plast Horeca	Management / Corporate officer
69	Global Plast Business	Management / Corporate officer
70	Global Plast Trading	Management / Corporate officer
71	Global Plast Invest	Management / Corporate officer
72	Zash Product SRL	Management / Corporate officer
73	YAPI VE KREDI BANKASI A.S	Management / Corporate officer
74	LIKEBULB SRL	Management / Corporate officer
75	GAMAUF ALINA MIHAELA	Management / Corporate officer
76	Dutu Maria Malina	Management / Corporate officer
77	ECZACIBASI HOLDING TURCIA	Management / Corporate officer
78	Codirlasu Alex	Management / Corporate officer

Curr. No.	Affiliate Part name	Affiliate Part Type
79	GAP PROPERTY MANAGEMENT SRL	Management / Corporate officer
80	Dutu loana Cristina	Management / Corporate officer
81	ONYX SPORT SRL	Management / Corporate officer
82	MANAGEMENT BOARD ADVISORY	Management / Corporate officer
83	Sorin Dragulin	Management / Corporate officer
84	Bogdan Oniga	Management / Corporate officer
85	Gabriela Cristina Vedel	Management / Corporate officer
86	Panaitescu Daniela	Management / Corporate officer
87	Ani Cirstea	Management / Corporate officer
88	Ioana Ciucu	Management / Corporate officer
89	Alina Sichin	Management / Corporate officer
90	Manuta Dumitrache	Management / Corporate officer
91	Cristina Pusa Neagoe	Management / Corporate officer
92	Adrian Parvulescu	Management / Corporate officer
93	Adina lovu	Management / Corporate officer
94	Diana Ciubotariu	Management / Corporate officer
95	Philipp Gamauf	Management / Corporate officer
96	Nicola Longo Dente	Management / Corporate officer
97	Carlo Driussi	Management / Corporate officer
98	Alessandro Masotti	Management / Corporate officer
99	FEZA TAN	Management / Corporate officer

Annex 4:

Statements of the Supervisory Board and Management Board members regarding direct or indirect interests in entities

Subsemnatul/Undersigned, GIAMBOI PASQUALE detinand functia de/holding the position of CHAIRMAN OF THE SB in cadrul UniCredit Bank SA incepand cu data de/ within UniCredit Bank SA starting with 30/04/2020, declar si certific prin prezenta, pe proprie raspundere, urmatoarele/ hereby declare and certify, under own liability, the following:

(i) Am interese directe sau indirecte in urmatoarele entitati/ I have direct or indirect interests in the following entities:

FELSINA S.R.L. SOLE SHAREHOLDER – CORSO VITTORIO EMANUELE II, 20126 MILANO – VAT REGISTRATION NUMBER 77646530969

(ii) Urmatorii membrii apropiați ai familiei mele¹ se anticipează să influențeze sau să fie influențați de subsemnatul (n.n. persoana declaranta) în raport cu UniCredit Bank S.A. IThe following close members of my family² it is anticipated to influence or to be influenced by the undersigned (the person making the declaration) in relation with UniCredit Bank S.A.

Nume:	Data nasterii
	11
//	11

Orice modificare cu privire la declaratiile de mai sus va fi comunicata, de indata, Directiei Resurse Umane/ Any modification related to the above declarations shall be communicated, as soon as possible to the Human Resources Department.

Redactata intr-un (1) exemplar in limba romana si engleza, in deplina cunostinta a faptului ca declaratiile false se pedepsesc conform prevederilor legale aplicabile. I Drawn up in one (1) Romanian and English copy, fully aware that the false declarations are punished according to the legal applicable provisions.

Data/Date 08 09 2021

Semnatura /Signature

partenerul de viață și copiii declarantului; copiii partenerului de viață al declarantului; dependenți (persoane aflate în intretinerea declarantului, care depind financiar de acesta) ai declarantului sau ai partenerului de viață al acestuia

² Domestic partner and children; children of the domestic partner; dependants (persons held in the maintenance of the individual, financial dependents of him) of the individual or of his/her domestic partner.

Subsemnatul/Undersigned, Rasvan Radu, CNP/ Personal Identification Number
detinand functia de/holding the position of Presedinte Executiv/ Executive President (CEO) in cadro
UniCredit Bank SA incepand cu data de/ within UniCredit Bank SA starting with 02.01.2005, declar s
certific prin prezenta, pe proprie raspundere, urmatoarele/ I hereby declare and certify, under own
liability, the following:
(i) Am interese directe sau indirecte in urmatoarele entitati/ I have direct or indirect interests in the following entities:
WEST GATE SA (Membru al Consiliului de Supraveghere/Member of the Supervisory Board)
MANAGEMENT BOARD ADVISORY SRL, asociat unic, societate avand ca object principal de activitate: activitati de consultanta in management/ MANAGEMENT BOARD ADVISORY SRL, sole shareholder, company having as main object of activity: management consulting activities
Zash Product SRL; RO16350436, societate avand ca obiect principal de activitate: Restaurante, î cadrul căreia soția mea Amalia Elena Radu deține o participație de 30%/ Zash Product SRI RO16350436, a company whose main activity is: Restaurants, in which my wife Amalia Elena Rad holds a 30% participation în the share capital
(ii) Urmatorii membrii apropiați al familiei mele¹ se anticipează să influențeze sau să fi influențați de subsemnatul (n.n. persoana declaranta) în raport cu UniCredit Bank S.A. IThe following close members of my family² it is anticipated to influence or to be influence by the undersigned (the person making the declaration) in relation with UniCredit Bank S.A.
Nume: Data nasterii
N/AN/A
Orice modificare cu privire la declaratiile de mai sus va fi comunicata, de indata, Directiei Resurs
Umane/ Any modification related to the above declarations shall be communicated, as soon as possible
to the Human Resources Department.
Redactata intr-un (1) exemplar in limba romana si engleza, in deplina cunostinta a faptului c
declaratiile false se pedepsesc conform prevederilor legale aplicabile./ Drawn up in one (1
Romanian and English copy, fully aware that the false declarations are punished according to the lega
applicable provisions.
Data/Date 19.05.2021 Semnatura /Signature

partenerul de viață și copiii declarantului; copiii partenerului de viață al declarantului; dependenți (persoane aflate în intretinerea declarantului, care depind financiar de acesta) ai declarantului sau ai partenerului de viață al acestuia ² Domestic partner and children: children of the domestic partner; dependants (persons held in the maintenance of the individual, financial dependents of him) of the individual or of his her domestic partner.

Subsemna	tul/Undersigned, Rasvan Radu, CNP/ Personal Identification Number
detinand 1	functia de/holding the position of Presedinte Executiv/ Executive President (CEO) in cadrul
UniCredit I	Bank SA incepand cu data de/ within UniCredit Bank SA starting with 02.01.2005, declar si
certific pr	in prezenta, pe proprie raspundere, urmatoarele/ I hereby declare and certify, under own
liability, th	e fallowing:
(i)	Am interese directe sau indirecte in urmatoarele entitati/ I have direct or indirect
	interests in the following entities:

WEST GATE SA (Membru al Consiliului de Supraveghere/Member of the Supervisory Board)

Numa

Zash Product SRL; R016350436, societate avand ca obiect principal de activitate: Restaurante, în cadrul căreia soția mea Amalia Elena Radu deține o participație de 30%/ Zash Product SRL; R016350436, a company whose main activity is: Restaurants, in which my wife Amalia Elena Radu holds a 30% participation in the share capital

(iii) Urmatorii membrii apropiați ai familiei mele¹ se anticipează să influențeze sau să fie influențați de subsemnatul (n.n. persoana declaranta) în raport cu UniCredit Bank S.A. IThe following close members of my family² it is anticipated to influence or to be influenced by the undersigned (the person making the declaration) in relation with UniCredit Bank S.A.

Data pastavil

Norne.	Data hasterii
N/A	N/A
Orice modificare cu privire la de	claratiile de mai sus va fi comunicata, de indata, Directiei Resurse
Umane/ Any modification related	to the above declarations shall be communicated, as soon as possible
to the Human Resources Departme	ent.
Redactata intr-un (1) exemplar	in limba romana si engleza, in deplina cunostinta a faptului ca
declaratiile false se pedepseso	conform prevederilor legale aplicabile./ Drawn up in one (1)
Romanian and English copy, fully	aware that the false declarations are punished, according to the legal
applicable provisions.	2/-
Data/Date10.02.2021	Semnatura /Signature

¹ partenerul de viață și copiii declarantului: copiii partenerului de viață al declarantului:dependenți (persoane aflate în intretinerea declarantului, care depind financiar de acesta) ai declarantului sau ai partenerului de viață al acestuia

² Domestic partner and children; children of the domestic partner; dependants (persons held in the maintenance of the individual, financial dependents of him) of the individual or of his her domestic partner.

Subsemnatul/Undersigned, Tzvetanka Mintcheva, detinand functia de/holding the position of Deputy CEO and MB member in cadrul UniCredit Bank SA incepand cu data de/ within UniCredit Bank SA starting with 19.06.2020 (approval), declar si certific prin prezenta, pe proprie raspundere, urmatoarele/ hereby declare and certify, under own liability, the following.

(i) Am interese directe sau indirecte in urmatoarele entitati/ / have direct or indirect interests in the following entities:

MRAZKOM EOOD (MRAZCOM), registered in Bulgaria with registration code: 204055850, owned by my partner Petar Nikolov Lozanov EGN

(ii) Urmatorii membrii apropiaţi ai familiei mele¹ se anticipează să influenţeze sau să fie influenţaţi de subsemnatul (n.n. persoana declaranta) în raport cu UniCredit Bank S.A. IThe following close members of my family² it is anticipated to influence or to be influenced by the undersigned (the person making the declaration) in relation with UniCredit Bank S.A.

N/A

Nume: Data nasterii

Orice modificare cu privire la declaratiile de mai sus va fi comunicata, de indata, Directiei Resurse Umane/ Any modification related to the above declarations shall be communicated, as soon as possible to the Human Resources Department.

Redactata intr-un (1) exemplar in limba romana si engleza, in deplina cunostinta a faptului ca declaratiile false se pedepsesc conform prevederilor legale aplicabile. I Drawn up in one (1) Romanian and English copy, fully aware that the false declarations are punished according to the legal applicable provisions.

Digitally signed by TZVETANKA GUEORGUIEVA MINTCHEVA Date: 2021.02.12 16:31:42 +02'00'

Data/ Date 12.02.2021 Semnatura / Signature

¹ partenerul de viață și copiii declarantului; copiii partenerului de viață al declarantului; dependenți (persoane aflate in intretinerea declarantului, care depind financiar de acesta) ai declarantului sau ai partenerului de viață al acestuia

Domestic partner and children; children of the domestic partner; dependants (persons held in the maintenance of the individual, financial dependents of him) of the individual or of his/her domestic partner.

Subsemnatul/Undersigned, Philipp Gamauf, detinand functia de/holding the position of CFO in cadrul UniCredit Bank SA incepand cu data de/within UniCredit Bank SA starting with 03.01.2018, declar si certific prin prezenta, pe proprie raspundere, urmatoarele/ hereby declare and certify, under own liability, the following:

(i) Am interese directe sau indirecte in urmatoarele entitati/ 1 have direct or indirect interests in the following entities:

GAP PROPERTY MANAGEMENT SRL - as an associate

(ii) Urmatorii membrii apropiați ai familiei mele¹, se afla sau se pot afla in una urmatoarele situatii descrise de art 102 alin 3 lit g) din Regulamentul BNR nr. 5/2013 "se anticipează să influențeze sau să fie influențați de aceștia (n.n. persoana declaranta) în raport cu instituția de credit/ The following close members of my family², are held or can be held in one of the following situations described by art.102 paragraph letter g) of the NBR Regulation no.5/2013: "it is anticipated to influence or to be influenced by them (the person making the declaration) in relation with the credit institution.

Nume Data nasterii

Alina-Mihaela Gamauf (spouse)

HR Director, Member of the Executive Committee of Carrefour S.A.

Orice modificare cu privire la declaratiile de mai sus va fi comunicata, de indata, Directiei Resurse Umane/ Any modification related to the above declarations shall be communicated, as soon as possible to the Human Resources Department.

Redactata intr-un (1) exemplar in limba romana, in deplina cunostinta a faptului ca declaratiile false se pedepsesc conform prevederilor legale aplicabile. I Drawn up in one (1) Romanian copy, fully aware that the false declarations are punished according to the legal applicable provisions.

Data/Date: 15.02.2021 Semnatura / Signature

¹ partenerul de viață și copiii declarantului; copiii partenerului de viață al declarantului; dependenți (persoane aflate in intretinerea declarantului, care depind financiar de acesta) ai declarantului sau ai partenerului de viață al acestuia

Domestic partner and children; children of the domestic partner; dependants (persons held in the maintenance of the individual, financial dependents of him) of the individual or of his her domestic partner.

Subsemnatul/Undersigned, Nicola Longo Dente, detinand functia de/holding the position of Executive Vice President CIB in cadrul UniCredit Bank SA incepand cu data de/ within UniCredit Bank SA starting with 27/11/2018, declar si certific prin prezenta, pe proprie raspundere, urmatoarele/ / hereby declare and certify, under own liability, the following.

(i) Am interese directe sau indirecte in urmatoarele entitati/ I have direct or indirect interests in the following entities:

No

Urmatorii membrii apropiați ai familiei mele¹, se afla sau se pot afla in una urmatoarele situatii descrise de art 102 alin 3 lit g) din Regulamentul BNR nr. 5/2013 "se anticipează să influențeze sau să fie influențați de aceștia (n.n. persoana declaranta) în raport cu instituția de credit/ The following close members of my family², are held or can be held in one of the following situations described by art.102 paragraph letter g) of the NBR Regulation no.5/2013: "it is anticipated to influence or to be influenced by them (the person making the declaration) in relation with the credit institution.

Nume: not applicable

Data nasterii not applicable

Orice modificare cu privire la declaratiile de mai sus va fi comunicata, de indata, Directiei Resurse Umane/ Any modification related to the above declarations shall be communicated, as soon as possible to the Human Resources Department.

Redactata intr-un (1) exemplar in limba romana, in deplina cunostinta a faptului ca declaratiile false se pedepsesc conform prevederilor legale aplicabile. I Drawn up in one (1) Romanian copy, fully aware that the false declarations are punished according to the legal applicable provisions.

Data/ Date 09/02/2021

Semnatura / Signature

¹ partenerul de viață și copiii declarantului; copiii partenerului de viață al declarantului; dependenți (persoane aflate in intretinerea declarantului, care depind financiar de acesta) ai declarantului sau ai partenerului de viață al acestuia

Domestic partner and children: children of the domestic partner: dependants (persons held in the maintenance of the individual, financial dependents of him) of the individual or of his/her domestic partner.

Subsemnatul/Undersigned, Andrei Bratu, detinand functia de/holding the position of Executive Vice-President in cadrul UniCredit Bank SA incepand cu data de/ within UniCredit Bank SA starting with 01.01.2019, declar si certific prin prezenta, pe proprie raspundere, urmatoarele/ hereby declare and certify, under own liability, the following:

- (i) Am interese directe sau indirecte in urmatoarele entitati/ I have direct or indirect interests in the following entities:
 - 1. MATH FINANCE SRL, Bucharest, 61 Unirii Bd, bl.F3, Ap. 111 R034188914
 - 2. AB CONTEXPERT- BC SRL, Bucharest, 29 Tineretului, bl.29, Sc.A, Ap.12 R012663384
- (ii) Urmatorii membrii apropiați ai familiei mele¹ se anticipează să influențeze sau să fie influențați de subsemnatul (n.n. persoana declaranta) în raport cu UniCredit Bank S.A. IThe following close members of my family² it is anticipated to influence or to be influenced by the undersigned (the person making the declaration) in relation with UniCredit Bank S.A.

N/A

Nume: -

Data nasterii: -

Orice modificare cu privire la declaratiile de mai sus va fi comunicata, de indata, Directiei Resurse Umane/ Any modification related to the above declarations shall be communicated, as soon as possible to the Human Resources Department.

Redactata intr-un (1) exemplar in limba romana si engleza, in deplina cunostinta a faptului ca declaratiile false se pedepsesc conform prevederilor legale aplicabile. / Drawn up in one (1) Romanian and English copy, fully aware that the false declarations are punished according to the legal applicable provisions.

Data/Date

15.02.2021

Semnatura /Signature

¹ partenerul de viață și copiii declarantului; copiii partenerului de viață al declarantului; dependenți (persoane aflate in intretinerea declarantului, care depind financiar de acesta) ai declarantului sau ai partenerului de viață al acestuia

² Domestic partner and children; children of the domestic partner; dependants (persons held in the maintenance of the individual, financial dependents of him) of the individual or of his/her domestic partner.

			functia	de/holding	the	position	of
,2+,2019	declar si certifi	c prin prez	enta, pe	proprie raspu	redit Ba ndere,	urmatoare	ele/
And the contract of the contra			arele entit	ati/ I have dire	ct or inc	direct	
influențați de IThe following	subsemnatul (n.n. close members of	. persoana my family² i	declaranta t is anticipa	a) în raport cu ated to influen	UniCre ce or to	edit Bank : be influen	S.A. iced
		Data	nasterii				
	Am interese di interests in the Urmatorii men influențați de IThe following	Am interese directe sau indirect interests in the following entities: Urmatorii membrii apropiați ai influențați de subsemnatul (n.n. /The following close members of by the undersigned (the person m	Am interese directe sau indirecte in urmato interests in the following entities: Urmatorii membrii apropiați ai familiei me influențați de subsemnatul (n.n. persoana IThe following close members of my family? i by the undersigned (the person making the de	Am interese directe sau indirecte in urmatoarele entit interests in the following entities: Urmatorii membrii apropiați ai familiei mele¹ se ant influențați de subsemnatul (n.n. persoana declaranta IThe following close members of my family² it is anticipe by the undersigned (the person making the declaration) i	LEMBER in cadrul UniCredit Bank SA incepand cu data de/ within UniC 27, 2019, declar si certific prin prezenta, pe proprie raspulare and certify, under own liability, the following: Am interese directe sau indirecte in urmatoarele entitati/ I have directed interests in the following entities: Urmatorii membrii apropiați ai familiei mele¹ se anticipează să in influențați de subsemnatul (n.n. persoana declaranta) în raport cu IThe following close members of my family² it is anticipated to influent by the undersigned (the person making the declaration) in relation with	Am interese directe sau indirecte in urmatoarele entitati/ I have direct or indinterests in the following entities: Urmatorii membrii apropiați ai familiei mele¹ se anticipează să influențe influențați de subsemnatul (n.n. persoana declaranta) în raport cu UniCre I/The following close members of my family² it is anticipated to influence or to by the undersigned (the person making the declaration) in relation with UniCre	Lember in cadrul UniCredit Bank SA incepand cu data de/ within UniCredit Bank SA star 2+ 2019, declar si certific prin prezenta, pe proprie raspundere, urmatoare and certify, under own liability, the following: Am interese directe sau indirecte in urmatoarele entitati/ I have direct or indirect interests in the following entities: Urmatorii membrii apropiați ai familiei mele¹ se anticipează să influențeze sau să influențați de subsemnatul (n.n. persoana declaranta) în raport cu UniCredit Bank IThe following close members of my family² it is anticipated to influence or to be influence by the undersigned (the person making the declaration) in relation with UniCredit Bank S Data nasterii

Orice modificare cu privire la declaratiile de mai sus va fi comunicata, de indata, Directiei Resurse Umane/ Any modification related to the above declarations shall be communicated, as soon as possible to the Human Resources Department.

Redactata intr-un (1) exemplar in limba romana si engleza, in deplina cunostinta a faptului ca declaratiile false se pedepsesc conform prevederilor legale aplicabile. I Drawn up in one (1) Romanian and English copy, fully aware that the false declarations are punished according to the legal applicable provisions.

Data/Date 0, 02, 2021

Semnatura /Signature

¹ partenerul de viață și copiii declarantului; copiii partenerului de viață al declarantului; dependenți (persoane aflate in intretinerea declarantului, care depind financiar de acesta) ai declarantului sau ai partenerului de viață al acestuia

² Domestic partner and children; children of the domestic partner; dependants (persons held in the maintenance of the individual, financial dependents of him) of the individual or of his/her domestic partner.

~	ANTOANETA OURTEANU ol/Undersigned,, detinand functia de/holding the position of
BOARD 1	MEM 6 Pin cadrul UniCredit Bank SA incepand cu data de/ within UniCredit Bank SA starting
with 25.	11 2019 declar si certific prin prezenta, pe proprie raspundere, urmatoarele/
hereby decla	are and certify, under own liability, the following:
(i)	Am interese directe sau indirecte in urmatoarele entitati/ I have direct or indirect interests in the following entities: 1. ESS BUILLING CONSTRUCT SEL - 70 12870525
(ii)	2. OHYX SPORT SRL - RO41508\$40 3. LIKEBULB SRL - RO38684412 Urmatorii membrii apropiați ai familiei mele¹ se anticipează să influențeze sau să fie influențați de subsemnatul (n.n. persoana declaranta) în raport cu UniCredit Bank S.A. IThe following close members of my family² it is anticipated to influence or to be influenced by the undersigned (the person making the declaration) in relation with UniCredit Bank S.A.
Nume:	Data nasterii
·	

Orice modif	ficare cu privire la declaratiile de mai sus va fi comunicata, de indata, Directiei Resurse
Umane/ Any	y modification related to the above declarations shall be communicated, as soon as possible
to the Huma	an Resources Department.
Redactata i	intr-un (1) exemplar in limba romana si engleza, in deplina cunostinta a faptului ca
declaratiile	false se pedepsesc conform prevederilor legale aplicabile./ Drawn up in one (1)
Romanian a	nd English copy, fully aware that the false declarations are punished according to the legal
applicable p	rovisions.
Data <i>lDate</i> _	10 Feb 2021 Semnatura /Signature

partenerul de viață și copiii declarantului; copiii partenerului de viață al declarantului; dependenți (persoane aflate în întretinerea declarantului, care depind financiar de acesta) ai declarantului sau ai partenerului de viață al acestuia

partenerului de viață al acestuia

² Domestic partner and children; children of the domestic partner; dependants (persons held in the maintenance of the individual, financial dependents of him) of the individual or of his/her domestic

partner.

Subsemnatul/Undersigned, Diana Ciubotariu, detinand functia de membru al Directoratului UniCredit Bank S.A. incepand cu data de 03.03.2021/holding the position of member of Management Board within UniCredit Bank SA starting with March 3, 2021, declar si certific prin prezenta, pe proprie raspundere, urmatoarele/ I hereby declare and certify, under own liability, the following:

(i) Am interese directe sau indirecte in urmatoarele entitati/ I have direct or indirect interests in the following entities:

Nu este cazul/ it is not the case

(ii) Urmatorii membrii apropiați ai familiei mele¹, se afla sau se pot afla in una din urmatoarele situatii descrise de art 102 alin 3 lit g) din Regulamentul BNR nr. 5/2013 "se anticipează să influențeze sau să fie influențați de aceștia (n.n. persoana declaranta) în raport cu instituția de credit/ The following close members of my family², are held or can be held in one of the following situations described by art.102 paragraph 3 letter g) of the National Bank of Rromania Regulation no.5/2013: "it is anticipated to influence or to be influenced by them (the person making the declaration) in relation with the credit institution.

Nume:	Data nasterii
	

Orice modificare cu privire la declaratiile de mai sus va fi comunicata, de indata, Directiei Resurse Umane/ Any modification related to the above declarations shall be communicated, as soon as possible to the Human Resources Department.

Redactata intr-un (1) exemplar in limba romana si engleza, in deplina cunostinta a faptului ca declaratiile false se pedepsesc conform prevederilor legale aplicabile. / Drawn up in one (1) Romanian and English copy, fully aware that the false declarations are punished according to the legal applicable provisions.

Data/Date: 08.03.2021 Semnatura /Signature Date: 2021.03.08 10:44:15 +02'00'

¹ partenerul de viață și copiii declarantului; copiii partenerului de viață al declarantului; dependenți (persoane aflate in intretinerea declarantului, care depind financiar de acesta) ai declarantului sau ai partenerului de viață al acestuia

Domestic partner and children; children of the domestic partner; dependants (persons held in the maintenance of the individual, financial dependents of him) of the individual or of his/her domestic partner.

Subsemnatul/Undersigned, Dragoș-Marian Bîrlog, detinand functia de membru al Directoratului UniCredit Bank S.A. incepand cu data de 10.06.2021/holding the position of member of Management Board within UniCredit Bank SA starting with June 10, 2021, declar si certific prin prezenta, pe proprie raspundere, urmatoarele/ / hereby declare and certify, under own liability, the following.

(i) Am interese directe sau indirecte in urmatoarele entitati/ / have direct or indirect interests in the following entities :

n/a

(ii) Urmatorii membrii apropiați ai familiei mele¹, se afla sau se pot afla in una urmatoarele situatii descrise de art 102 alin 3 lit g) din Regulamentul BNR nr. 5/2013 "se anticipează să influențeze sau să fie influențați de aceștia (n.n. persoana declaranta) în raport cu instituția de credit/ The following close members of my family², are held or can be held in one of the following situations described by art.102 paragraph 3 letter g) of the National Bank of Rromania Regulation no.5/2013: "it is anticipated to influence or to be influenced by them (the person making the declaration) in relation with the credit institution.

Nume: Data nasterii

Birlog Andreea Madalina

Birlog Stefan Marian

Orice modificare cu privire la declaratiile de mai sus va fi comunicata, de indata, Directiei Resurse Umane/ Any modification related to the above declarations shall be communicated, as soon as possible to the Human Resources Department.

Redactata intr-un (1) exemplar in limba romana si engleza, in deplina cunostinta a faptului ca declaratiile false se pedepsesc conform prevederilor legale aplicabile. I Drawn up in one (1) Romanian and English copy, fully aware that the false declarations are punished according to the legal applicable provisions.

Data/ Date 24.06.2021

Semnatura / Signature

¹ partenerul de viață și copiii declarantului; copiii partenerului de viață al declarantului; dependenți (persoane aflate în intretinerea declarantului, care depind financiar de acesta) ai declarantului sau ai partenerului de viață al acestuia

² Domestic partenerului de viață al acestuia

² Domestic partner and children; children of the domestic partner; dependants (persons held in the maintenance of the individual, financial dependents of him) of the individual or of his/her domestic partner.

Subsemnatul/Undersigned, LUBOSLAVA URAM, detinand functia de/holding the position of appointed Member of the Supervisory Board in cadrul UniCredit Bank SA incepand cu data de/ within UniCredit Bank SA starting with 27.03.2020, declar si certific prin prezenta, pe proprie raspundere, urmatoarele/ I hereby declare and certify, under own liability, the following:

(i)	Am interese directe sau indirecte in urmatoarele entitati/ I have direct or indire	ect
	interests in the following entities : NONE!	

(ii) Urmatorii membrii apropiați ai familiei mele¹, se afla sau se pot afla in una urmatoarele situatii descrise de art 102 alin 3 lit g) din Regulamentul BNR nr. 5/2013 "se anticipează să influențeze sau să fie influențați de aceștia (n.n. persoana declaranta) în raport cu instituția de credit/ The following close members of my family², are held or can be held in one of the following situations described by art.102 paragraph letter g) of the NBR Regulation no.5/2013: "it is anticipated to influence or to be influenced by them (the person making the declaration) in relation with the credit institution.

Nume:	Data nasterii
None	3
None	

Orice modificare cu privire la declaratiile de mai sus va fi comunicata, de indata, Directiei Resurse Umane/ Any modification related to the above declarations shall be communicated, as soon as possible to the Human Resources Department.

Redactata intr-un (1) exemplar in limba romana, in deplina cunostinta a faptului ca declaratiile false se pedepsesc conform prevederilor legale aplicabile./ Drawn up in one (1) Romanian copy, fully aware that the false declarations are punished according to the legal applicable provisions.

Data/Date Milan, February 9th, 2021

Semnatura /Signature

¹ partenerul de viață și copiii declarantului; copiii partenerului de viață al declarantului; dependenți (persoane aflate in intretinerea declarantului, care depind financiar de acesta) ai declarantului sau ai partenerului de viață al acestuia

² Domestic partner and children; children of the domestic partner; dependants (persons held in the maintenance of the individual, financial dependents of him) of the individual or of his/her domestic partner.

Template to communicate the required information in compliance of Bank of Italy Circular 263/2006

to Board Member - Ms.

Feza Tan

TABLE A

Sec. I - Companies controlled by the Corporate Officer

Sec. II - Companies jointly controlled by the Corporate Officer

TABLE B

Close relatives of the Corporate Officer

TABLE C

Sec. I) Companies controlled by the close relatives of the

Corporate Officer
Sec. II) Companies jointly controlled by the close relatives of
the Corporate Officer

Company name	SEC. I)
SEC. II) Companies jointly controlled by the Corporate Officer (2) Registered Office (address, city, state)	SEC. I) Companies controlled by the Corporate Officer (1) Registered Office (address, city, state).
Officer (2)	er (1)

Place/date: Belgrade, 03.12.2021.

Signature Feza Tan

		Ali Özgür Tan (brother)
		Tanja Hamsioglu (sister)
		brothers/sisters
	-	<u> </u>
		grandparents
		Mese Lett (Tiphret)
		parents
)	1	1

<u> </u>	1	1
		children
		Büyükbayrak Melih
		spouse(and/or partner more-uxorio)
Fiscal code/Vat/registration no	Place and date of birth	Name and surname
Officer (3)	Close relatives of the Corporate Office	

BOARD MEMBER Ms. Feza Tan

Subsemnatul/Undersigned, Z. NAZAN SOMER OZELGIN. detinand functia de/holding the position of SUPERVISORY BOARD MEMBER in cadrul UniCredit Bank SA incepand ou data de/ within UniCredit Bank SA starting with OCTOBER 23, 2017. declar si certific prin prezenta, pe proprie raspundere, urmatoarele/ I hereby declare and certify, under own liability, the following:

(ii) Am interese directe sau indirecte in urmatoarele entitati/ I have direct or indirect interests in the following entities:

UNICREDIT ROMANIA - SUPERVISORY BOARD MEMBER

MAPFRE INSURANCE, TURKEY - CHAIRPERSON OF SUPERVISORY BOARD MEMBER

UNICREDIT ZAGREBAČKA BANKA D.D. – SUPERVISORY BOARD MEMBER

WORLDLINE - SUPERVISORY BOARD MEMBER

NAZAN SOMER OZELGIN (NEST CONSULTANCY SERVICES)-Fiscal code:

CASESTUDY TURKEY LTD-Fiscal code: 2030620079

PRIME ASIA TURKEY TEKSTIL URUNLERI SAN. VE TIC. LTD. -Fiscal code: 7330941902

Urmatorii membrii apropiați ai familiei mele¹, se afla sau se pot afla in una urmatoarele situatii descrise de art 102 alin 3 lit g) din Regulamentul BNR nr. 5/2013 "se anticipează să influențeze sau să fie influențați de aceștia (n.n. persoana declaranta) în raport cu instituția de credit/ The following close members of my famīly², are held or can be held in one of the following situations described by art.102 paragraph letter g) of the NBR Regulation no.5/2013; "it is anticipated to influence or to be influenced by them (the person making the declaration) in relation with the credit institution.

Nume. Data nasterii

EGE MAKINA TICARET VE SANAYI LIMITED SIRKETI-Fiscal code: 3250052500 - EYUP NURI
OZELGIN -

CASESTUDY TURKEY LTD-Fiscal code: 2030620079 - ZEYNEP HANDAN OGEL -

PRIME ASIA TURKEY TEKSTIL URUNLERI SAN. VE TIC. LTD. -Fiscal code: 7330941902 - ZEYNEP HANDAN OGEL -

ZS TEKSTIL TICARET VE SANAYI LIMITED SIRKETI-Fiscal code: 9960081880 - ZEYNEP HANDAN OGEL -

UniCredit Bank Confidential

1

partenerul de viață și copiii declarantului, copiii partenerului de viață al declarantului; dependenți (persoane aflate în intretinerea declarantului, care depind financiar de acesta) ai declarantului sau ai partenerului de viață al acestuiu

² Domestic partner and children, children of the domestic partner, dependants (persons held in the maintenance of the individual, financial dependents of him) of the individual or of his/her domestic partner.

Orice modificare cu privire la declaratiile de mai sus va fi comunicata, de indata, Directiel Resurse Umane/ Any modification related to the above declarations shall be communicated, as soon as possible to the Human Resources Department.

Redactata intr-un (1) exemplar in limba romana, in deplina cunostinta a faptului ca declaratiile false se pedepsesc conform prevederilor legale aplicabile. I Drawn up in one (1) Romanian capy, fully aware that the false declarations are punished according to the legal applicable provisions.

Data/Date FEBRUARY 18, 2021

Semnatura /Signature

Subsemnatul/Undersigned, Huseyin Faik Acikalin, detinand functia de/holding the position of Unicredit Bank S.A. in cadrul UniCredit Bank SA incepand cu data de 24.12.2019/ within UniCredit Bank SA starting with December 24, 2019, declar si certific prin prezenta, pe proprie raspundere, urmatoarele/ hereby declare and certify, under own liability, the following:

(i) Am interese directe sau indirecte in urmatoarele entitati/ I have direct or indirect interests in the following entities:

SUPERVISORY BOARD MEMBER UNICREDIT RUSSIA

SUPERVISORY BOARD MEMBER MIGROS, TURKEY

SUPERVISORY BOARD MEMBER DOGAN HOLDING, TURKEY

SUPERVISORY BOARD MEMBER ECZACIBASI HOLDING, TURKEY

SUPERVISORY BOARD MEMBER KARSU TEKSTIL SAN. TIC., TURKEY

(ii) Urmatorii membrii apropiați ai familiei mele¹ se anticipează să influențeze sau să fie influențați de subsemnatul (n.n. persoana declaranta) în raport cu UniCredit Bank S.A. /The following close members of my family² it is anticipated to influence or to be influenced by the undersigned (the person making the declaration) in relation with UniCredit Bank S.A.

Nume:	Data	nasterii

Orice modificare cu privire la declaratiile de mai sus va fi comunicata, de indata, Directiei Resurse Umane/ Anv

¹ partenerul de viață şi copiii declarantului; copiii partenerului de viață al declarantului; dependenți (persoane aflate in intretinerea declarantului, care depind financiar de acesta) ai declarantului sau ai partenerului de viață al acestuia

² Domestic partner and children; children of the domestic partner; dependants (persons held in the maintenance of the individual, financial dependents of him) of the individual or of his/her domestic partner.

modification related to the above declarations shall be communicated, as soon as possible to the Human Resources Department. Redactata intr-un (1) exemplar in limba romana si engleza, in deplina cunostinta a faptului ca declaratiile false se pedepsesc conform prevederilor legale aplicabile./ Drawn up in one (1) Romanian and English copy, fully aware that the false declarations are punished according to the legal applicable provisions.

Data/Date 11.02.2001

/Signature

Semnatura

Subsemnatul/Undersigned, Riccardo Roscini, detinand functia de membru al Consiliului de Supraveghere al UniCredit Bank S.A. incepand cu data de 14.10.2020/holding the position of member of Supervisory Board within UniCredit Bank SA starting with October 14, 2020, declar si certific prin prezenta, pe proprie raspundere, urmatoarele//hereby declare and certify, under own liability, the following.

(i)	Am interese directe sau indirecte in urmatoarele entitati/ / have direct or indirect interests in the following entities:		he
Not applical	ole	·	
(ii)	descrise de art 102 alin sau să fie influențați de following close member described by art.102	piați ai familiei mele ¹ , se afla sau se pot afla in una urmatoarele si 3 lit g) din Regulamentul BNR nr. 5/2013 "se anticipează să influe 4 aceştia (<i>n.n. persoana declaranta</i>) în raport cu instituția de credit, 5 of my family ² , are held or can be held in one of the following situa paragraph 3 letter g) of the National Bank of Rromania Regul ipated to influence or to be influenced by them (the person making with the credit institution.	nțeze / The ation:
Nume:		Data nasterii	
Not app	olicable		
Not app	licable		

Orice modificare cu privire la declaratille de mai sus va fi comunicata, de indata, Directiei Resurse Umane/Any modification related to the above declarations shall be communicated, as soon as possible to the Human Resources Department.

Redactata intr-un (1) exemplar in limba romana, in deplina cunostinta a faptului ca declaratiile false se pedepsesc conform prevederilor legale aplicabile./ Drawn up in one (1) Romanian copy, fully aware that the false declarations are punished according to the legal applicable provisions.

Data/Date October 22nd 2020

Semnatura / Signature__

¹ partenerul de viață și copiii declarantului; copiii partenerului de viață al declarantului; dependenți (persoane aflate in intretinerea declarantului, care depind financiar de acesta) ai declarantului sau ai partenerului de viață al acestuia

Domestic partner and children; children of the domestic partner; dependants (persons held in the maintenance of the individual, financial dependents of him) of the individual or of his/her domestic partner.

Subsemnatul/Undersigned, Niccolo' Ubertalli, detinand functia de membru al Consiliului de Supraveghere al UniCredit Bank S.A. incepand cu data de 02.11.2020/holding the position of member of Supervisory Board within UniCredit Bank SA starting with November 2nd, 2020, declar si certific prin prezenta, pe proprie raspundere, urmatoarele/ I hereby declare and certify, under own liability, the following:

(i) Am interese directe sau indirecte in urmatoarele entitati/ I have direct or indirect interests in the following entities:

Unicredit S.p.A. - Member of Management Board

Unicredit Bulbank AD - Deputy Chairman

Unicredit Bank Czech Republic and Slovakia A.S. - Deputy Chairman

Unicredit Bank S.A. - Member Supervisory Board

Yapi ve Kredi Bankasi A.S. - Member of Board of Directors

(ii) Urmatorii membrii apropiați ai familiei mele¹, se afla sau se pot afla in una urmatoarele situatii descrise de art 102 alin 3 lit g) din Regulamentul BNR nr. 5/2013 "se anticipează să influențeze sau să fie influențați de aceștia (n.n. persoana declaranta) în raport cu instituția de credit/ The following close members of my family², are held or can be held in one of the following situations described by art.102 paragraph 3 letter g) of the National Bank of Rromania Regulation no.5/2013: "it is anticipated to influence or to be influenced by them (the person making the declaration) in relation with the credit institution.

Nume:	Data nasterii	
	······································	

Orice modificare cu privire la declaratiile de mai sus va fi comunicata, de indata, Directiei Resurse Umane/ Any modification related to the above declarations shall be communicated, as soon as possible to the Human Resources Department.

Redactata intr-un (1) exemplar in limba romana, in deplina cunostinta a faptului ca declaratiile false se pedepsesc conform prevederilor legale aplicabile./ Drawn up in one (1) Romanian copy, fully aware that the false declarations are punished according to the legal applicable provisjons.

Data/Date 11.11.2020

Semnatura /Signature_

¹ partenerul de viață și copiii declarantului; copiii partenerului de viață al declarantului; dependenți (persoane aflate in intretinerea declarantului, care depind financiar de acesta) ai declarantului sau ai partenerului de viață al acestuia

² Domestic partner and children; children of the domestic partner; dependants (persons held in the maintenance of the individual, financial dependents of him) of the individual or of his/her domestic partner.

Subsemnatul/Undersigned, Graziana Mazzone, detinand functia de membru al Consiliului de Supraveghere al UniCredit Bank S.A. incepand cu data de 10.12.2020/nolding the position of membre of Supervisory Board within UniCredit Bank S.4 starting with December 10, 2020, declar si certific prin presents, pe proprie raspundere, urmatoacele? I hereby declare and certify, under own liability, the following:

- (j) An interese directe san indirecte in urmanuerde entiaté l'hore direct or indirect pureux actie following antités
- (ii) Urmstorii membrii aproplati ai familiei mele, ve alla sau se pot alla lu ura urmatoarde stuatii deserise de art 192 alin 3 lit g) din Reputamentul INN nr. \$2013. as anticipaza să influentees suu să de influențati de aeștiia (nn. personus declarum) în raport cu instituția de credit! The following close members of mp fomili, are hold or com be held mose of the following situation described by art 102 paragraph 3 leitor g) of the National Bank of Renomans Regulation no.5/2013. at is unicipated to influence or to be influenced by them (the person making the declaration) in relation with the credit institution.

Orice modificare cu privire la declaratiile de mai sus va fi comunicata, de indata, Directici Resurse Umane. Any modification related to the above declarations shall be communicated, as soon as possible to the Homan Resources Department. In the Island and Resources Department for the Island and Resources of the Island and Resources of the Island Resources of the I

Annex 5:

Annexes related to the members of the Supervisory Board and Management Board CVs



Pasquale Giamboi

PERSONAL INFORMATION

Pasquale Giamboi





Sex

WORK EXPERIENCE

From 01/05/2018 Retired

From 01/10/2013 to 30/04/2018

Head of UniCredit S.p.A. Permanent Establishment Vienna

UniCredit S.p.A., Zweigniederlassung Wien / Austria / Vienna

From 01/01/2011 to Head of Retail Banking Division, Member of the Management Board

30/09/2013 UniCredit Bulbank / Bulgaria / Sofia

From 01/07/2009 to Executive Vice President CEE Business Advisory-CEE Banking Operations

31/12/2010 UniCredit Group S.p.A. / Austria / Milano / CEE Countries

From 01/01/2009 to Chief Operating Officer (COO)

30/06/2009 UniCredit Consumer Financing Bank S.p.A. / Italy / Milan

From 01/10/2003 to Chief Executive Officer, Member of the Supervisory Board

31/12/2008 UniCredit Banca per la Casa S.p.A. / Italy / Milan

From 01/10/2002 to Central Co-director and Head of Shareholding Department - Retail Division

30/09/2003 UniCredito Italiano / Italy / Milan

From 01/10/2000 to Central Co-director and Head of Retail & Private Banking Area - Italian Banks

30/09/2002 Division

UniCredito Italiano / Italy / Milan

From 01/01/1996 to Head of Alternative Distribution Channel - Retail & Private Banking Direction Head

30/09/2000 Office

UniCredito Italiano / Italy / Milan

From 01/01/1995 to Director of Pavia Group Area

31/12/1995 Credito Italiano / Italy / Pavia

From 01/01/1993 to Head of Private Customer and Small Business - Monza Group Area

31/12/1994 Credito Italiano / Italy / Monza

From 01/01/1991 to Vice Director of Professional Training Centre - HR Department Head Office

31/12/1992 Credito Italiano / Italy / Lesmo (MI)





From 01/01/1987 to Vice Director of Development Organization - HR Department Head Office

31/12/1990 Credito Italiano / Italy / Milan

From 17/01/1977 to 31/12/1986 Different roles of growing responsibility within key banking activity (sales, marketing, credit risk, trading, training and education, foreign department)

Credito Italiano / Italy / Bologna-Milan

From 01/01/1973 to Jr. Auditor – Audit Department Head Office 31/12/1975 Cassa Rispamio in Bologna / Italy / Bologna

Additional Positions Held Within UniCredit Group

From 14/10/2017 Chairman of Supervisory Board

Member of Risk, Nomination, Remuneration Committees UniCredit Bank a.d. Banja Luka (Bosnia I Erzegovnia)

From 21/03/2019 Chairman of Supervisory Board Member of Supervisory Board

From 20/02/2018 Member of Audit and Chairman of Risk Committees UniCredit Banka Slovenija d.d.- Lubiana (Slovenia)

From 30/04/2020 Chairman of Supervisory Board Member of Supervisory Board

UniCredit Bank Romania S.A. – Bucarest (Romania)

From 20/07/2016 Chairman of Supervisory Board

To 31/12/2020 UniCredit Global Leasing Export GmbH / Austria / Vienna

From 26/01/2016 to Managing Director

01/10/2016 UCG Beteiligungsverwaltung GmbH / Austria / Vienna

From 09/03/2010 to
08/03/2013

Member of Supervisory Board
Public Joint Stock Company UkrsotsBank / Ukraine

From 14/08/2007 to Member of Supervisory Board 30/03/2011 PlanetHome AG / Germany

From 23/06/2006 to 30/03/2012 WereinsBank Victoria Bauspar AG / Germany

From 28/11/2000 to Member of Boards of Directors 30/03/2002 Fiditalia S.p.A. / Italy

From 22/03/2002 to 30/03/2005 Member of Boards of Directors UniCredit Fondi S.G.R. P.A. / Italy

From 19/11/2001 to Member of Boards of Directors Vivacity S.p.A. / Italy

From 07/02/2001 to Member of Boards of Directors 30/03/2004 Multitel S.p.A. / Italy

From 25/01/2001 to Member of Boards of Directors and the Executive Committee



Pasquale Giamboi

30/03/2004	Cassa di Risp. di Trento e Rovereto S.p.A. / Italy
From 29/10/1999 to 30/03/2004	Member of Boards of Directors UniCredit Xelion Banca S.p.A. / Italy
From 29/04/2003 to 30/03/2006	Member of Boards of Directors and the Executive Committee Cassa di Risparmio di Fassano S.p.A. / Italy
From 10/12/2002 to 30/04/2004	Member of Boards of Directors Banca dell Umbria 1462 S.p.A. / Italy

Additional Positions Held Outside UniCredit Group

From 01/03/2007 to	President
31/12/2008	European Mortgage Federation / Belgium / Bruxelles
From 01/01/2006 to	Deputy Chairman
31/12/2008	ASSOFIN (Associazione Italiana del Credito al Consumo e Immobiliare) / Italy / Milan
From 01/01/2001 to	Deputy Chairman
30/09/2013	SSB S.p.A Societa per i Servizi Bancari / Italy / Milan
From 31/05/2002 to	Member of Boards of Directors
30/03/2005	CIM – Italia S.p.A. / Italy
From 15/05/2003 to	Member of Boards of Directors
30/03/2006	B.I.G. – Beni Immobili Gestiti S.p.A. / Italy
From 19/07/2004 to	Member of Boards of Directors
30/03/2009	Pirelli & C. Real Estate Franchising Holding SRL / Italy
From 24/04/2002 to	Member of Boards of Directors and the Executive Committee
30/03/2005	Consorzio Gestione Bancomat (CO.GE.BAN) / Italy
NATIONI AND TOAINING	

EDUCATION AND TRAINING

Since 1984	Doctor in law
	Universita' degli Studi di Bologna - Italy
Since 1978	Project and Organizational Management
	IPSOA ASSAGO – Italy
Since 1977	Human Resources and Organization
	SDA L. Bocconi University – Italy
Since 1976	54 Eraclitus Executive Program Development of Managing Skills
	ISTUD STRESA – Italy

Mother tongue(s) Italian



Pasquale Giamboi

ther language(s)	UNDERSTANDING		SPEAKING		WRITING
	Listening	Reading	Spoken interaction	Spoken production	
English	C1	C1	C1	C1	C1
	Replace with name of language certificate. Enter level if known.				
German	A2	A2	A2	A2	A2
	Replace with name of language certificate. Enter level if known.				

Levels: A1/A2: Basic user - B1/B2: Independent user - C1/C2 Proficient user Common European Framework of Reference for Languages

Driving license Category A Category B

Name:

Ľuboslava Uram

Age:

Current function:

CEE Chief Operating Officer, UniCredit S.p.A.,Milan, Italy

CEE Chief Information Officer, UniCredit Services S.c.p.A., Italy

Senority in this function:

Executive Vice President

Qualification:

1993 – 1998 University of Economics Bratislava

Faculty of Economic Informatics Master Degree in Applied Statistics

1989 - 1993 High School - Gymnázium Františka Švantnera,

Nová Baňa

1985 – 1989 Primary School, Žarnovica, Slovak Republic 1981 – 1985 Primary School, Voznica, Slovak Republic

Professional Experience:

UniCredit SpA, Milan, Italy

CEE COO

August 2020 - today

UniCredit Services ScpA, Milan, Italy

CEE CIO

August 2020 - today

UniCredit PE, Vienna, Austria

CEE COO

July 2019 -- July 2020

UniCredit Services, Vienna, Austria

CEE CIO

July 2019 - July 2020

UniCredit Services, Vienna, Austria

Head of CEE Delivery January 2018 – June 2019

UniCredit Bulbank, Sofia, Bulgaria

Head of Global Banking Services Division, Member of the Management Board

August 2014 - December 2017

UniCredit Bank Slovenia, Ljubljana, Slovenia

Head of Global Banking Services Division

September 2012 - July 2014

Lup

UniCredit Bank Slovakia, Bratislava, Slovakia

Head of Change Management and ICT Support Department December 2010 – August 2012

UniCredit Bank Slovakia, Bratislava, Slovakia

Head of Change Management and Process Management Unit February 2010 – December 2010

Capgemini, Bratislava, Slovakia

Managing Consultant November 2008 – January 2010

SAS, Bratislava, Slovakia

Commercial Director November 2007 – October 2008

SAS, Bratislava, Slovakia

Professional Services Manager July 2001 – October 2007

SAS, Bratislava, Slovakia

Consultant July 1998 – June 2001

Supervisory Mandate:

UniCredit Bank JSC Serbia Member of the Supervisory Board

February 13, 2020 – until today

UniCredit Bank S.A., Romania

Member of the Supervisory Board March 27, 2020 – until today

ITIL Qualification

ITIL Intermediate Level, Service Strategy
ITIL Intermediate Level, Planning, Protection and Optimization
ITIL V3 Foundation

Certificate, PRINCE2 Foundation course, CUPE Ltd., Bournemouth

Holding PRINCE2 Foundation Certificate No. 00113353-01-4CFB

UniCredit Development Program – UniFuture UniCredit Development Program – Lead the Change UniCredit Corporate Governance Program – INSEAD, 2020

ling

NAME: H. FAIK ACIKALIN

CITIZEN, BIRTH DATE AND PLACE:

DOMICILE:

UNIVERSITY: MIDDLE EAST TECHNICAL

UNIVERSITY/ANKARA/TURKEY

FACULTY OF ADMINISTRATIVE

SCIENCES/BUSINESS ADMINISTRATION

GRADUATION: 1987/BS DEGREE

PROFESIONAL EXPERIENCE:

YEARS COMPANY TITLE

SUPERVISOR

1987-1992 INTERBANK MGMT TRAINEE/INT

AUDITOR/ACC OFFICER

1992-1994 MARMARABANK CREDIT

MARKETING MANAGER

1994-1995 KENTBANK CREDIT

MARKETING MANAGER

1995-1996 FINANSBANK CREDIT MARKETING

DIRECTOR

1996-1998 DEMIRBANK BRANCH MANAGER

1998-2005 DISBANK BRANCH MNG/COO/DEPUTY CEO/CEO BRSA¹/CMB²

2005-2007 FORTIS BANK TURKEY CEO

BRSA¹/CMB²

2007-2009 DOGAN NEWSPRINT MEDIA CEO

CMB²

*BRSA: BANKING REGULATION&SUPERVISION AGENCY
*CMB: CAPITAL MARKETS BOARD OF TURKEY

YEARS

COMPANY

TITLE

SUPERVISOR

2009-2017 YAP

YAPI KREDI BANKASI

CEO/CHAIRMAN OF EXCO* BRSA¹/CMB² not

Roscini Riccardo



Personal data

Place of birth:

Date of birth:

Nationality:

Address

E-mail

Professional Experience

2020 April onward UNICREDIT SpA, Milan, Piazza Gae Aulenti – Italy [Supervised by ECB/ JST, Bank of Italy]
Co-Head of Group Lending Processes – Group Lending Office, first report to Group CLO

Senior Vice President

Responsible for steering lending processes at Group level and managing Italian lending processes (origination processes for private individuals and enterprises, credit administration processes, monitoring and NPE processes, decisional engines for underwriting and monitoring)

2019 - 2020 Mar. UNICREDIT SpA, Milan, Piazza Gae Aulenti - Italy [Supervised by ECB/ JST, Bank of Italy]

Head of Group Non Performing Exposures – Group Risk Management, first report to Group CRO Responsible for steering of NPE strategy at UniCredit Group level:

- Group NPE Strategy and Transformation (strategy on NPE management for the entire Group, including main transformation initiatives within NPE operational plan, relations with Supervisor)
- Group Repossessed Assets (strategy on repossessed assets for the entire Group, including overseeing UCTAM/ CEE and UCLAM/ ITA Legal Entities)
- · Group Distressed Asset Solutions (strategy for NPE disposals or alternative solutions)

2017 - 2019 UNICREDIT SpA, Milan, Piazza Gae Aulenti - Italy [Supervised by ECB/ JST, Bank of Italy]

Head of Group NPE Strategy and Transformation, second report to Group CRO -Risk Management

2009 - 2017 UNICREDIT SpA, Milan, Piazza Gae Aulenti – Italy [Supervised by ECB/ JST, Bank of Italy]

Senior Engagement Manager (last role in the function, coordinating one or more consulting teams)
UniCredit Management Consultancy unit - Internal strategic consulting (reporting to GBS division)

Management of strategic projects for Top Management in different Group geographies:

- · Risk Management (credit risk governance and modelling, redit risk strategies, regulation)
- Business (service model for different clients segments including Corporate and Cross-Border clients, business and strategic pricing initiatives for Corporate and Retail business)
- Organization, processes and IT (product lines/ competence lines set-up and service models, processes design and improvement, Italian Legal Entities merger, payments IT strategy)
- · Business restructuring (Austria Legal Entity turnaround), Governance re-design

2004 - 2009 UNICREDIT Banca d'Impresa Spa [Supervised by ECB/ JST, Bank of Italy]

Corporate branches in Italy: Bologna (Piazza Malpighi), Piacenza (Piazza Cavalli), Perugia (Via Baracca), Ravenna (Piazza del Popolo), Civitanova Marche (Via Carducci)

Senior Relationship Manager (reporting to Head of Branches) - Corporate Banking Network

Management of corporate clients portfolios, with decision making on clients' strategy

Education

2003 UNIVERSITY of BRESCIA, Brescia – Italy

Master of Science in Finance (1 year, full-time, with JPM/ Accenture scholarship)

Professors from leading Business Schools and Universities such as University of Chicago (financial engineering), Boston College (fixed income), Wharton (derivatives), INSEAD (corporate finance), Kellogg School of Management (macroeconomics, monetary policies)

2002 UNIVERSITY of PERUGIA, Perugia - Italy

Degree in Economics and Finance (4 years and 6 months)

Final mark: 110/110 magna cum laude Focus: Financial Institutions and Markets

1997 Secondary school diploma (5years - final mark 60/60)

Chartered accountant and computer programmer

Languages

Italian: mother tongue; English: fluent

Additional Information

- · Lead Change Program @ IMD Campus (2018), Self Managing Leadership @ Oxford Leadership (2017)
- Enrolled as financial advisor and planner authorized in Italy (2008-2010)
- Married, and father of two fantastic 7 years old children
- · I enjoy wine tasting and cooking; I regularly play sports, mainly running, cycling and swimming

I hereby authorize the use of my personal data according to the Legislative Decree (D. Lgs.) n. 196/2003

Apr., 2020 · O

Niccolò Ubertalli

PERSONAL INFORMATION

Date and place of birth:

Address:

Nationality:

EDUCATION

09/78 to 06/90 Baccalauréat Scientifique (D)

Lycee Chateaubriand Roma, Italy (French school)

09/90 to 10/96 Laurea in Ingegneria dei Materiali (Bachelor in Material Engineering),

Politecnico di Torino Turin, Italy

08/98 to 05/00 Masters in Business Administration,

The Owen Graduate School of Management at Vanderbilt University Nashville, Tennessee, USA

Beta Gamma Sigma Honor Society for academic excellence

RELEVANT EXPERIENCE

BANKING/FINANCING

2002 to present O6/19 - present Unicredit SpA (Piazza Gae Aulenti,3 Torre A Milano/Italy)

co-CEO Commercial Banking, CEE

Member of the UniCredit Executive Management Committee

Supervisor: Bank of Italy Positions in Boards:

Member of Yapi ve Kredi Bankası A.S. Supervisory Board

Supervisor : Banking Regulation and Supervision Agency (BRSA)

Deputy Chairman of Bulbank AD Supervisory Board

Supervisor: Bulgarian National Bank (BNB)

Deputy Chairman of Unicredit Bank Czech Republic and Slovakia AS Supervisory Board

Supervisor : Czech National Bank

02/15 to 06/19 Yapi ve Kredi Bankasi A.S. (Camlik Sok. Yapi Kredi Plaza D Blok Levent Istanbul/Turkey)

Deputy CEO

Responsible for the management and coordination of the functions: Retail Banking, Retail Banking Sales, Corporate and Commercial Banking, Alternative Distributive Channels, Treasury, Financial Planning and Administration (CFO), Information Technologies and Operations, Logistics and Purchasing, Data Governance and Modelling.

Executive Director and Deputy CEO of Koç Financial Services

Vice Chairman in Yapi Kredi subsidiaries (Yapi Kredi Invest, Yapi Kredi Leasing, Yapi Kredi Factoring, Yapi Kredi Bank Nederland, Yapi Kredi Bank Azerbaijan, Yapi Kredi Bank Mafta and Yapi Kredi Cultural Activities, Arts and Publishing).

 Member of Board of Directors of Yapi Kredi Koray Real Estate Investment Trust and Allianz Yasam ve Emeklilik.

Supervisor: Banking Regulation and Supervision Agency (BRSA)

 12/11 to 06/19 Member of Supervisory Board of Unicredit Consumer Finance EAD (14 Gyueshevo Str. Fl.3 Sofia/Bulgaria)

Responsibilities: Responsible for the approval of the business plan of the Company and the annual income and expenses budget, the operations plan and business strategy for the following financial year of the Company: opening and closure of branches and daughter companies, regardless of the amount of the capital of the daughter companies, for closing or transfer of enterprises or significant parts thereof by the Company or its subsidiaries. Responsible to verify all documents, books and reports related to the business



activities of the Company and to request written or oral explanations on all issues from the Management Board members and the employees of the Company. Supervisor: Bulgarian National Bank (BNB)

10/12 to 02/15 UniCredit Tirlac Bank (1F Expozitiei Blv, 1 District Bucharest/Romania) <u>Deputy CEO</u>

Responsible for managing as First Executive Vice-president the 4th largest bank in Romania; over 3,000 people strong, 200 branches and assets of Ron 30B. Completed largest acquisition in Romania (RBS acquisition) in 2013 and issued the first bank Bond in the Romanian Market. Reached over 20% growth in gross operating Profit, retained the top position in Corporate Business (with revenue growth at 10%), became the fastest growing bank in the retail market (+15% Revenues Year over Year) and was awarded best Private Banking service in Romania.

 12/11 to 06/19 Member of Supervisory Board of Unicredit Consumer Finance EAD (14 Gyueshevo Str. Fl.3 Sofia/Bulgaria)

Responsibilities: Responsible for the approval of the business plan of the Company and the annual income and expenses budget, the operations plan and business strategy for the following financial year of the Company; opening and closure of branches and daughter companies, regardless of the amount of the capital of the daughter companies, for closing or transfer of enterprises or significant parts thereof by the Company or its subsidiaries Responsible to verify all documents, books and reports related to the business activities of the Company and to request written or oral explanations on all issues from the Management Board members and the employees of the Company.

Supervisor: Bulgarian National Bank (BNB)

 01/14 to 03/15 Member of the Supervisory Board of Ergo Asigurari de Viata S.A. Romania (Ploiesti Nr.1A Building A, Unit 4A, Sector 1, Bucharest/Romania)

Supervisor: Romanian Financial Supervision Authority

Position held in Unicredit Tiriac Bank subsidiaries:

 01/13 to 03/15 Member of Supervisory Board of UniCredit Consumer Finance IFN SA Romania

Supervisor: National Bank of Romania

03/11 to 10/12 UniCredit SpA (Piazza Gae Aulenti,3 Torre A Milano/Italy)

Head of Consumer Finance

Responsible for managing international consumer finance activities of UniCredit Group. Operations in 4 countries (Italy, Germany, Bulgaria, Romanía, overview of Russia and Poland) with over €10B in outstanding and over 1,000 people strong. Swift business turn around and record profitability levels reached in 2012 (Return on allocated capital up 2 percentage points at 11.5% and cost income down 5 percentage points at 32%)

- Launch JV in Russian automotive market between UniCredit and Renault
- Member of the Management Committee of UniCredit Group

Supervisor: Bank of Italy

06/09 to 03/11 UniCredit SpA (Piazza Gae Aulenti,3 Torre A Milano/Italy) Chief of Staff for Group CEO

Responsible for improving the decision making process within UniCredit top management. Responsible for follow up on execution of decisions taken by CEO's Team. €5B capital increase. Execution of Group Reorganization project.

 04/10 to 03/11 Member of Supervisory Board of Pioneer Investments Supervisor: Bank of Italy

04/06 to 06/09 UniCredit Consumer Financing AD (14 Gyueshevo Str. Fl.3 Sofia/Bulgaria) Chairman and Chief Executive Officer

Responsible for startup of UCFIN Bulgaria operations. After 4 years from startup, UCFin Bulgaria was the number one player in the consumer finance business in Bulgaria with over 300 employees and a Rarorac north of 60%

Supervisor: Bulgarian National Bank (BNB)

2004-2006 **MBNA** (US, UK) World largest independent credit card issuer acquired by Bank of America <u>First Vice President</u>,

Responsible for evaluating international growth opportunities in Europe. Responsible for postmerger integration (£4 Billion portfolio) of Premium Credit Limited

- Managed post-merger integration activity
- Responsible for the launch of operations in the Netherlands

2002-2004 UniCredit Clarima (Italy)

Director of Major Relations Division

Responsible for the launch and the profitability of co-branding credit/debit card programs with Major Partners.

- Head of Internet channel,
- Responsible for the launch of over 25 co-branding credit card programs in partnership with leading companies in different sectors (e.g. Lufthansa, Allianz, Tim, Rotary, and E-bay).

CONSULTING

2000-2002

McKinsey & Company (Italy)

Senior Associate

Responsible for coordinating the analysts Team to support Project manager

INDUSTRY

1997-2000

Teksid Aluminum Foundry (US)

Biggest US-based, permanent car components manufacturer. Subsidiary of FIAT

Program Manager & Process Engineer

- Responsible for the launch of the DaimlerChrysler 3.3/3.8 RS
- Responsible for the Foundry process for manufacturing cars components

LANGUAGES

French, Spanish, Italian & English - fluent; Romanian - Basic

OTHER

Participant to the 2012 Young Leader program



Graziana Mazzone

Graziana started her career in academic environment getting a doctored, during her research's activities she was focused on i) supporting primary companies decisions on relevant issues for entrepreneurial activity as of Managerial needs Measurement, Corporate Social Responsibility and Gap Analysis of stakeholder requirements, ii) coordinating several courses in Master in Business Administration at Luiss Guido Carli University and student activities (tutoring, academic programs).

Education and training

The Luiss Guido Carli University, 2004, degree in Economics. Thesis title "Stock Options Plans in main Italian listed group", chair of "Corporate Management", vote 110/110 cum laude Ph. Student. in "Information Systems and Organization" at Luiss Guido Carli, 2008. Final work on "Re-definition of enterprise boundaries. Outsourcing and New Technologies. The case of a banking group"

Other training: Managerial courses in Unicredit. Examples are the Risk Academy program, participation to Leadership courses at IMD in Lausanne

Professional Experience

name of company Unicredit SpA address: Milano, Gae Aulenti, I

sector Financial Services

supervision authority: Bank of Italy

Position held between: CEE Division, Head of Strategy,

Planning & Control (2020 - on going)

Responsibilities: Graziana is working closed to the Top Management in understanding the business results on CEE side for the full P&L responsibility (Revenues, Costs, LLPs) in strict cooperation with CEE Countries and Competence Lines (CRO, HR, COO area, Finance). She is responsible for CEE in terms of Actual, Forecast, Budget and Multi-Year Plan processes.

25/02/C)

name of company Unicredit Services address: Milano, Via Livio Cambi 1 sector Financial Services supervision authority: Bank of Italy

Position held between: Head of Planning & Control (2017 -

2020), about 100 employees part of the team

Responsibilities: Graziana worked closed to the Top

Management in steering the business on Group Costs side (IT, Real Estate, Operations). In detail, Graziana coordinated Segment Reporting activities (explanation and analysis on Profit and Loss Actual results versus Top Management), Budget and Forecast processes on costs side, Industrial Planning contents, through a working group of about 100 colleagues in several locations. She was responsible for the Cost Allocation process, in order to rebate the UCS fee to the customers and ensure transparency during the invoice process.

name of company Unicredit SpA address: Milano, Gae Aulenti, 1

sector Financial Services

supervision authority: Bank of Italy

Position held between: Head of Retail and Corporate Italy Planning & Control (2014 – 2016), about 50 employees part of the team

Responsibilities: Graziana was in charge of analysis on Profit and Loss results (Revenues, Costs, Risk), Budget and Forecast preparation and comment, Multi Year Plan elaboration, commercial and financial KPIs monitoring. In particular, she was responsible for:

- Explanation and analysis on Profit and Loss Actual results versus Top Management and commercial network
- Coordination of several local CFO team (7 different locations), supporting them in analysis on results at territorial level including SWOT analysis, benchmarking and new actions
- Forecast implementation on revenues and commercial action plan preparation to improve results
- Budget implementation at different levels (Italy, Territory, Corporate Relationship Manager, Branches)
- Commercial Planning through KPIs monitoring in order to control daily/weekly commercial productivity

name of company Unicredit SpA address: Verona, Via Garibaldi I sector Financial Services

supervision authority: Bank of Italy

Position held between: Head of North East Territory Planning

24.01/2

& Control (2010 – 2013), 3 employees part of the team Responsibilities: She served the network as Responsible for Customer Satisfaction, Territorial Marketing and Planning & Control, in charge of Budget distribution and discussion with Business Leaders. In detail, she managed the customer complaints and their satisfaction (TRI*M Index). In addition she was responsible for pricing and conditions to allow to customers on new deals and renegotiations.

name of company Unicredit SpA

address: Milan

sector Financial Services

supervision authority: Bank of Italy

Position held between: CIB Division, Customer Satisfaction CIB Strategy and Customer Analysis team (2008 – 2009)

Responsibilities: She implemented the new Customer Satisfaction tool for corporate clients: her activities covered from framework definition to the analysis and the action plans. In detail, she worked on the questionnaires to submit to customers, analysis on customer database, reporting and results presentation, business intelligence analysis (correlation among customer satisfaction results, financial results and people survey)

name of company Capitalia SpA

address: Rome

sector Financial Services

supervision authority: Bank of Italy

Position held between: Marketing Mid Corporate

Department team (2005 - 2007)

Responsibilities: She was in charge of coordinating corporate customers new products and services development. Main activities realized: i) Participation in new products and services development (InPartnership, Technological Rating); ii) Marketing plan implementation in order to launch a new corporate commercial initiative; iii) Project Management; iv) Commercial monitoring activities

Milan, 25 February 2021

UniCredit Bank Internal Use Only

Joseph Joseph

Nazan SOMER OZELGIN

Nazan Somer Ozelgin was born in

She completed her high school education in Istanbul American
Robert College. Somer Ozelgin has an undergraduate degree from the Business Administration Faculty of Bosphorus
University of Istanbul.

She joined Arthur Andersen Istanbul office as an Independent Auditor in 1988 and obtained her Certified Public Accountant Certificate in 1993. During her career with Arthur Andersen, Somer Ozeigin assumed auditing and financial consultancy responsibilities for companies in banking and finance, manufacturing, commerce, construction and tourism. Furthermore, she ran many internal control and workflow reviews, restructuring and due diligence projects as well as company valuations especially in the financial sector. She was the partner in charge of financial sector in the last two years of her career with Arthur Andersen Turkey, During this period, she also held responsibilities for financial sector clients in Bucharest and Sofia.

Somer Ozelgin joined Yapi Kredi Bank in Turkey in 2000 as Executive Vice President in charge of Individual Banking. Between 2003 and 2009, she served as Executive Vice President in charge of credit cards and consumer lending. Somer Ozelgin was the Executive Vice President in charge of Retail Banking and a member of the Executive Committee of Yapi Kredi from 2009 to 2018. She was also the acting CFO for Yapi Kredi between December 2004 and October 2005 in addition to her responsibilities as Executive Vice President in charge of credit cards and consumer lending.

Currently, Somer Ozelgin is the Chairperson of Mapfre Insurance, Turkey (subsidiary of Mapfre S.A. Spain). In addition to this responsibility, she is an Independent Supervisory Board Member of Unicredit Romania, an Independent Supervisory Board Member of Zagrebacka Banka (Unicredit Croatia) and an Independent Board Member of Worldline (HQ France). She also holds Deputy Chair responsibility in Zagrebacka Banka in addition to being a member of the Risk Committee and Audit Committee. In Unicredit Romania, in addition to being a Supervisory Board Member she is the Audit Committee Chair and Risk Committee and Nomination Committee member.

In addition to these Supervisory Board responsibilities Somer Ozelgin provides management consultancy services to some CEE banks. Furthermore, she is the Board Member and Deputy Chair of Istanbul Golf Club and as part of her social responsibility efforts holds a chair in the Advisory Committee of Darussafaka Foundation (a 157 year old Turkish foundation focusing on education of orphan children). Somer Ozelgin is also a member of International Women's Forum (IWF) Turkey and the Board of Trustees of Bosphorus University of Istanbul.

Somer Ozelgin held an independent Board Member responsibility in Ingenico Group (HQ France) between June 2019 and October 2020 as well as being a member of the Audit Committee and the Strategic Committee of the company.

Furthermore, Somer Ozelgin has been a 8oard Director of Visa Europe from May 2003 till June 2016 and a Board Director of 441 Trust Company Limited from June 2016 to December 2017. She also chaired the Turkish National Board of Visa from May 2003 to December 2017.

Somer Ozelgin has also been a member of the Board of Directors of Yapi Kredi Azerbaijan between September 2012 and 2018. She also served as a member of the Board of Directors of Tani Pazarlama A.Ş. (a Koç Holding company) between March 2014 and March 2018.

In addition to current and past Board memberships mentioned above, Somer Ozelgin has been a Board Member in the following institutions during her career.

Turkish Interbank Card Center (BKM A.S.) Board Member- (March 2003-February 2006)

Turkish Interbank Card Center (BKM A.S.) Board Member and Chairperson (March 2005-February 2006)

Turkish Credit Bureau Board Member (October 2000- February 2006)

Turkish Credit Bureau Board Member and Chairperson (March 2005- February 2006)

Yapi Kredi Pension and Life Insurance Company- Board Member (October 2000-April 2004 and March 2009-August 2009)

Vamo

Rasvan Radu

PERSONAL DETAILS

Date of Birth:

Status:

ACADEMIC QUALIFICATIONS

2000	AMP Harvard Business School
1997	MA (Economic Degree) Romanian-American University - Bucharest
1995	MBA at Conservatoire National des Arts et Métiers-Paris, Bucharest (2.5 years)
1992	Academy of Economic Studies - Foreign Exchange Relations and International Taxes (1 year)
1990	M.Sc. (Engineering Degree) Polytechnic University of Bucharest

PROFESSIONAL EXPERIENCE

Present	UniCredit Bank Romania - CEO		
	Country Chairman Romania: UniCredit Bank; UniCredit Leasing Corporation, UniCredit Consumer Finance (UCFin)		
2005 - 2007	UniCredit Romania – Executive President and Chief Executive Officer		
2001-2005	Raiffeisen Bank – EVP, Head of Retail		
2000 – 2001	Romanian Savings Bank (CEC) – EVP, Head of Retail and Restructuring		
1991 – 2000	Romanian Commercial Bank - Director		
1992-1994	Hanbet Corp USA		
1990-1991	Enterprise of Peripheral Equipment		

OTHER ACTIVITIES

- Member of the Board of Directors of Romanian Credit Bureau;
- Member of the Board of Directors of Aspen Institute Romania;
- President of the Council of Banking Employers in Romania;
- Former Member of the Board of Directors of Amundi Asset Management S.A.I. S.A.
- · Former Chairman of the Business Advisory Commission of the Prime Minister of Romania

M

PHILIPP GAMAUF

Philipp Gamauf, aged —, has graduated from the Vienna University of Economics and Business Administration, and holds a degree in Business Administration.

He joined UniCredit in 2005, building his entire professional banking career within the Group.

During the years, he accumulated a vast multicultural experience, working in several banks of the Group located in Austria, Germany and Italy, in different business areas such as Planning and Controlling, Accounting and Tax, Strategy & Data Governance.

Before coming to Romania, Philipp Gamauf was Head of Markets Planning & Controlling for UniCredit globally.

Starting January 2018, he is Chief Financial Officer – Executive Vice-President within UniCredit Bank Romania.

19/02/2021



CURRICULUM VITAE

Andrei RRATI/

PERSONAL DATA

Name: Andrei-Florin Bratu

Birthdate: .

EDUCATION

1993 - 1997

National College "St. Sava" Bucharest

1997 - 2001

Bucharest Academy of Economic Studies

BSe Finance and Banking

2001-2003

Bucharest Academy of Economic Studies

MSc Financial Management and Capital Markets

PROFFESIONAL EXPERIENCE

November 2003 - present

UNICREDIT BANK SA (Bd Expozitiei 1F, Sector 1, Bucuresti) Institution under the supervision of National Bank of Romania

Director (September 2015 – present) Mid Corporate Department

Main responsibilities:

- Coordination of the Corporate Network related to Mid Corporate segment (10 regions/21 branches);
- Participating and voting in the credit committee for sustaining the proposals comming from Mid Corporate;
- Responsible for implementation in the corporate network of the strategy for the segment;
- Main responsible for achieving the Budget as well as the main RAF (Risk Apetite Framework) indicators for Mid Corporate

Curriculum Vitas ·

19 10,2018

Director (August 2009 – August 2015) Corporate Underwriting Department

Main responsibilities:

- Coordinating the underwriting activity for Mid Corporate, Key Accounts and Real Estate;
- Participating in the Credit Committee as a voting Member;
- Ensuring the implementation of all local NBR regulations and of all Group Guidlines related to Corporate Underwriting;
- Constant comunication and allignment with UBA CEE Underwriting Department.

Interim positions (held in parallel with the base position):

- Interim Chief Risk Officer (March 2012 Sept 2012)
- Interim Retail Underwriting Director (Oct 2012 Dec 2013)

Director (June 2007 – July 2009) Specialized Lending Department

Main responsibilities:

- Coordinating the Specialized Lending Unit, Loan Markets & Syndication Unit and Financial Analysis Unit;
- Participating to the Credit Committees for sustaining the Specialized Lending transactions;
- Developing and maintaining the relationship with the other Banks in Romania related with loan syndications;
- Asuring the support for the Corporate sales departments for investment loans or structured finance, acquisition finance loans exceeding EUR 5 mio;
- Managing the overflow for loans booked by Romania in UniCredit Bank Austria;
- Managing the Financial Analysis related to key accounts and real estate.

Deputy Director (March 2006 – July 2007) Corporate Products Department

Main responsibilities:

- Coordinating the Structured Finance Unit. Cash Management Unit and Factoring Unit;
- Asuring the support for the Corporate sales departments for investment loans or structured finance, acquisition finance loans exceeding EUR 1 mio;
- Assisting coverage department is negotiating with key accounts;
- Responsible for the corporate budget in Cash Management and Factoring.

Officer / Senior Officer (Novembre 2003 – March 2006) Credit Department

19.10.2018

A starkestime Link

Main responsibilities:

- Making the risk assessment for the proposals coming from the assigned corporate branches;
- Development fo the financial models related to the investment loans and real estate transactions;
- Monitoring the relevant credit facilities from the assigned branches.

April 2003 - October 2003

BANCA DE CREDIT SI INVESTITII ROMEXTERRA SA (Soseaua Pipera 42, Globalworth Plaza, Bucuresti) Institution under the supervision of National Bank of Romania

Analyst - Network Coordination Department

Main responsibilities:

- Participating in making the banks budget as well as monitoring the achievements of the various units;
- Implementing a new monitoring and control system for the banks main indicators.

May 2000 - April 2003

S.C. VALSA CONSULTING S.A. Financial Analyst

Main responsibilities:

- Making Investments Memorandums for corporate finance and debt restructuring, financial analysis, financial forecasting and modelling, accounting restatements according to IAS.
- Making sectorial analysis and regular reports for the listed companies.

FOREIGN LANGUAGES

ENGLISH: Very Good

FRANCH: Intermediary

MISCELLANEOUS

TOEFL certificate 2002

Various training courses in:

- Structured & Project Finance SDA Bocconi, UniCredito Italiano
- Capital markets & Privatisations SDA Bocconi, UniCredito Italiano
- Acquisition finance SDA Bocconi, UniCredito Italiano
- Financial Analysis Unicredit Romania
- Credit Risk Unicredito Italiano

1910. 2014

Carredon l'un

- Banking regulations in Romnaia ARB
- International Accounting Standards KPMG

19/10/2018



PERSONAL INFORMATION DATE & PLACE OF BIRTH

ADDRESS

PHONE

MARITAL STATUS

NATIONALITY

Antoaneta Curteanu

EXPERIENCE

Head of Corporate Investment Banking and Private Banking, member of the Management board, UniCredit Bulbank (Bulgaria, 7 Sv.Nedelya sq. 1000 Sofia),

Supervision Authority - National Bank of Bulgaria, (1, Knyaz Alexander I Sq., 1000 Sofia, Bulgaria)

May 2016 - present

- Responsible for Corporate Investment Banking strategy implementation and achieving commercial results, in line with the business plan objectives set by the Supervisory Board and Unicredit Group;
- Reporting to the CEO/Deputy CEO, managing a team of 550 people;
- Supervisory Board member in UniCredit Leasing Bulgaria:
- Chairwoman of UniCredit Factoring Bulgaria responsible for coordinating and managing of the factoring company's activities and business plan fulfillment;

Chief Executive Officer, UniCredit Leasing Corporation IFN SA (Romania, 23-25 Gheţarilor Str., groundfloor, 1st, 2nd and 4th floors, sector 1, Bucharest)

Supervision Authority - National Bank of Romania

July 2010 - April 2016

- Responsible for the Company's business plan, strategy and implementation of Supervisory Board and General Assembly of Shareholders decisions.
- Managing the current activity of the company and business operations, promoting the risk awareness culture and integrating with UniCredit Bank strategy under the multi-year plans.
- Developing people, managing around 260 people, assuring customers satisfaction and sustainable results.
- Preserving the Group sound reputation and leadership market share;

Deputy Head of Corporate Investment Banking & Private Banking Division and Global Transactioning Director, UniCredit Tiriac Bank (Romania, Bd. Expozitiei nr. 1F. sector 1, Bucharest)

Supervision Authority – National Bank of Romania

June 2007 - July 2010

- Responsible for elaborating and implementing the sales and marketing strategy and Corporate Budget in direct cooperation with the responsible Board Member
- Coordinate the achievement of corporate results at network level; managing directly around 50 people (GTB);



PROFESSIONAL ACHIEVEMENTS

- Successful participation in the integration of the three banks which have formed UniCredit Tiriac since 2007.
- Implementation of the project "Corporate Boosting Revenues", together with McKinsey in 2008, contributing remarkably to the income growth over all clients segments of the division.
- Graduated the "MBA for Bankers" course held by SDA Bocconi, together with UniCredit in 2005.
- President of ALB Financial Institutions Association, 2011-2014. coordinating the members efforts towards improving the financial industry standards, code of conduct and compliance culture, representing Romania to LeaseEurope and Eurofinans European Federations
- Published the book "Factoringul in comertul international" (Factoring in international trade).
- Active member of European Professional Woman Network (EPWN) in Romania
- Successfully finalized numerous financial transactions of important projects from various sectors of activity, acquiring new corporate clients and increasing the market share of UniCredit Tiriac Bank.
- Strong supporting the development of several generations of banking specialists and successful managers

- Responsible for Corporate price policy, products, aligned with cost of risk;
- Direct coordination of the GTB (Cash Management, Factoring, Trade Finance, Financial Institutions & Correspondent Banking, Custody, Product Development, Structured Trade & Export Finance)

Executive Vice President, in charge with Corporate activity, UniCredit Romania SA (Romania, 16 Splaiul Unirii, sector 3, Bucharest

Supervision Authority - National Bank of Romania

May 2005 - June 2007

- Member of the Board of Directors of the Bank.
- Member of the Board of Directors at UniCredit Securities
- Defining the Sales strategy, responsible with achieving Corporate budget results
- In charge with increasing revenues, market share, quality of Corporate portfolio, number of clients, loans and deposits volumes

Deputy Managing Director, UniCredit Romania SA (Romania, 16 Splaiul Unirii , sector 3, Bucharest)

Supervision Authority - National Bank of Romania

October 2004 - May 2005

- Responsible with credit risk area underwriting, monitoring and workout; market, investment & operational risk - during the integation period of the bank (UniCredit/HVB/Tiriac)
- organization & procedures; internal control and compliance

Corporate Network Manager, UniCredit Romania SA (Romania, 16 Splaiul Unirii, sector 3, Bucharest)

Supervision Authority - National Bank of Romania

February 2004 - October 2004

- In charge with the expanding plan for the branch network development in the country;
- Setting up and fulfillment of the commercial targets and budget realization for corporate clients portfolio in line with the set KPI's:
- Coordination of network and responsible for financial performances on each profit center; process optimization, banking products, distribution channels as well as products sale efficiency, as per Group guidelines;

Regional Manager Bucharest, UniCredit Romania SA (Romania, 16 Splaiul Unirii, sector 3, Bucharest)

Supervision Authority - National Bank of Romania

October 2003 - February 2004

- In charge with branches coordination, implementation of

FOREIGN LANGUAGES

English: Advanced Italian: Intermediate Spanish: Intermediate

COMPUTER SKILLS

Operating Systems Windows 2000, NT, XP, Word, Excel, Power Point, E-mall, Internet

- sales and marketing strategy, increase the Bucharest branches portfolio:
- Support of current activity of Bucharest branches in order to meet planned financial indicators and preserve the expected cost of risk and portfolio quality;

Main Branch Manager, Bucharest, UniCredit Romania SA (Romania, 16 Splaiul Unirii, sector 3, Bucharest)

Supervision Authority - National Bank of Romania

February 2000 - October 2003

- In charge with coordinating the Main branch current activity and realization of commercial plan;
- Implementation of marketing strategy and branch portfolio increase in accordance with approved competencies and planned cost of risk;
- Increasing the market share in Bucharest;

Senior Relationship Manager, UniCredit Romania SA (Romania, 16 Splaiul Unirii, sector 3, Bucharest)

Supervision Authority - National Bank of Romania

April 1999 - February 2000

responsible of a portfolio of large corporate clients

Head of Documentary Credits Department, UniCredit Romania SA (former DemirBank) (Romania, 16 Splaiul Unirii, sector 3 Bucharest)

Supervision Authority - National Bank of Romania

January 1998 - April 1999

 coordinating the Letters of Credit, Letters of Guarantee and Documentary Incasso operations for the import/export activity of the bank's clients

Export Department Manager, Commercial Bank "ION TIRIAC", International Division H.O. (Romania, 4 Doamnei Street, sector 3, Bucharest)

Supervision Authority - National Bank of Romania

March 1996 - January 1998

 Managing the transactional activity regarding the export Letters of Credits (advising and confirmation) and Documentary Incasso for the Bank's clients

Documentary Credits Specialist, Commercial Bank "ION TIRIAC", International Division H.O. (Romania, 4 Doamnei Street, sector 3, Bucharest)

Supervision Authority - National Bank of Romania

September 1993 - March 1996

Responsible for the Letters of Credits and Incasso collection



Payment Order Specialist, Commercial Bank "ION TIRIAC", International Division H.O. (Romania, 4 Doamnei Street, sector 3, Bucharest)

Supervision Authority - National Bank of Romania

August 1991 - September 1993

- in charge of foreign payments transactions;

Accounting Department, METALOGLOBUS, Bucharest Factory (Romania, 38 Fantanica Street, sector 2, Bucharest)
September 1986 - August 1991

managing Cost Calculation (ante&post) at the "Toy Factory"

STUDIES

April 2017 "Business Leaders for Transform" IMD Lausanne

April - June 2016 "EMERITUS" Leadership through Values - asociatia Erudio:

Sept.-Nov. 2010 "Erisma" Leadership Creativ – asociatia Erudio

May 2003 - Feb. 2004 Master "Young Talents Programme", SDA Bocconi University and UCI Group

Feb. 1999 Risk Management on loans – Istanbul, Interconsult Ltd Sept. 1996 - Feb. 1997 English course "Money Matters" held by Linguaphone Institute London, Chamber of Commerce London/Cornelsen & Oxford

Sept. 1996 "International Payments" Seminar organized by Citibank

1994-1996 U.S.A. Graduate School of Banking at Louisiana State University, Master Degree in Banking 96

June 1994 Trust Company Bank of South Georgia, Albany GA, USA, "trainee" in various bank's departments

Nov. 1993 IBR and Deutsche Bank "Payment System" Seminar

Dec. 1992 Austria, Austrian National Bank Seminar, "Bank Marketing"

1986 - 1991 The Academy of Economic Studies, Bucharest, Finance and Accounting Faculty, Master in Finance and Accounting in 1991. Academic work: "Cost Calculation"

1982-1986 "Julia Hasdeu" High School Bucharest



BIRLOG DRAGOS – MARIAN Professional Profile



I - PERSONAL DATA

Place of birth: Date of birth: Marital status: Nationality: Address: Telephone: E-mail address:

II - EDUCATION

2013: International Diploma in Anti-Money Laundering

1 year course

International Compliance Association in collaboration with Manchester

Business School

2002-2003: Master degree in criminal law-LAW SCHOOL-"Babes-Bolyai"

University, Cluj-Napoca

1998-2002: LAW SCHOOL "Babes-Bolyai" University Cluj-Napoca 1994-1998: "Constantin Carabella" High School, Targoviste

III – JOB EXPERIENCE

August 2017 - present

UniCredit Bank – Compliance Department – Head of Compliance Responsibilities:

- Coordination of Compliance Department's activity
- Participation in selection of Complience Departmentt's personnel, performace appraisal, identification on personal development programmes for employees in Compliance Unit
- Budget management for Compliance Unit
- identification, evaluation, monitoring and control of compliance risk in accordance with the legislation, internal regulations and Group policies;
- providing advice to the management body on the provisions of the legal and regulatory framework and on the standards that a credit institution needs to

- meet and shall assess the possible impact of any changes of the legal and regulatory framework on the credit institution's activities;\
- Identification of impact of legislative changes applicable to the Bank's activities and information thereto of the heads of departments and members of the management body
- Verification of new products and internal regulations in order to ensure compliance with the legal provisions of existing laws and legal provisions that will become applicable in the future.
- Reporting of all information requested by the applicable legislation to the management body,. Group entities as well as of any compliance topic deemed relevant to the management body, Audit Committee, Risk management etc.
- Coordinating the implementation of internal regulations related to money laundering, CFT and financial sanctions;
- Elaboration of methodolgies for measuring compliance risk
- Ensuring necessary mechanisms dedicated to cooperation with other organizational structures in the Bank in order to ensure the realization of Compliance Department's mission

May 2016 - August 2017

UniCredit Bank - Compliance Department - Team Leader Compliance Office

Responsibilities:

- Coordination of Compliance Unit activity
- Participation in selection of Complience Unit's personnel, performace appraisal, identification on personal development programmes for employees in Compliance Unit
- Budget management for Compliance Unit
- Permanent contact with Head of Compliance
- identification, evaluation, monitoring and control of compliance risk in accordance with the legislation, internal regulations and Group policies, within areas under Compliance remit;
- providing advice to the management body on the provisions of the legal and regulatory framework and on the standards that a credit institution needs to meet and shall assess the possible impact of any changes of the legal and regulatory framework on the credit institution's activities;
- ensuring the implementation of compliance culture within the organization;
- elaboration of internal regulation regarding the adequate implementation of the applicable legal framework;
- providing recommendations for the correction of non-compliant situations identified:
- regular reporting to the management structure of any aspects regarding compliance risk;
- participation in projects and formlation of opinions on new products and new/amended internal regulations from a compliance risk perspective
- Responsibilities related to the position of Anti-Corruption Officer

June 12th, 2012 - May 2016

UniCredit Tiriac Bank – Compliance Department – Compliance Officer (in addition – Anti-Corruption Officer) Responsibilities

- development, implementation and oversight of an effective Anti-Corruption Programme;
- adoption of the relevant Holding Company's Global Compliance Rules and, in accordance with all relevant local legal and regulatory requirements, proposal of any supplements as required, as well as coordinating the activities directed to the correct application of such Global Compliance Rules:
- providing advice on the local Anti-Corruption Programme;
- assisting Employees with the performance of due diligence on anticorruption issues including assessment of material gained during the due diligence exercise and advice on Red Flags; and
- investigation of any reported Acts of Corruption

April 2011 – June 2012

UniCredit Tiriac Bank – Compliance Department – Compliance Officer Responsibilities

- identification, evaluation, monitoring and control of compliance risk in accordance with the legislation, internal regulations and Group policies, within areas under Compliance remit;
- providing advice to the management body on the provisions of the legal and regulatory framework and on the standards that a credit institution needs to meet and shall assess the possible impact of any changes of the legal and regulatory framework on the credit institution's activities;
- ensuring the implementation of compliance culture within the organization;
- elaboration of internal regulation regarding the adequate implementation of the applicable legal framework;
- providing recommendations for the correction of non-compliant situations identified;
- egular reporting to the management structure of any aspects regarding compliance risk;
- participation in projects and formlation of opinions on new products and new/amended internal regulations from a compliance risk perspective

April 2007 – March 2011:

UniCredit Tiriac Bank S.A., General Secretariat Department Legal Advisor – Corporate Law Advice and Shareholders Relations

Responsibilities:

- implementing Group's rules on corporate governance and ensuring compliance with applicable Group regulations
- organizing Supervisory Board's meetings, preparing necessary documents, checking compliance of documents with the provisions of applicable legislation, Constitutive Act and internal procedures
- support for the Supervisory Board members in fulfilling their attributions

- managing the Supervisory Board decisions' Register, following-up on Supervisory Board's decisions implementation
- Group Reporting
- ensuring accurate communication between corporate bodies: Supervisory Board, Management Board, General Shareholders' Meeting
- Preparing General Shareholders Meetings
- Support for the shareholders

March 2004 – April 2007: Governments' General Secretariat (SGG)

Counselor for European Affairs – Legal Department

Responsibilities:

- attributions in elaborating legal provisions (Government's Decisions, draft Laws) within area of expertise
- ensuring compliance with legal provisions on elaboration of normative acts
- issuing endorsements and recommendations on draft normative acts submitted for approval in the weekly Government's Meeting
- ensuring cooperation with foreign specialists on specific projects

November 2003- March 2004:

Mondotrans S.A. – Targoviste Legal Advisor – Legal Department

Responsibilities:

- Court representation
- Drafting necessary documents for legal representation

Carlo Driussi

Studies:

MBA at Bradford University, UK - ongoing, planned to be finished by 2019

BA in Management Engineering at FAM Faculty of Management – University Union Nikola Tesla, Serbia 2017 High school Diploma of "Ragioneria" (Accounting), at the Technical Commercial School "Globerti Q. Sella" of Rome, Italy July 1997, 60/60

Other Executive Education:

Innovation in Action @ UniCredit, in collaboration with HEC University, UniManagement Turin, Italy, 2016 Leadership Curriculum "UniFuture":

- o Oxford Leadership, UniManagement training center, Turin, 2017
- o "Transform 2019", IMD Business School, Lausanne, Switzerland, 2017 Lead the Change in UniCredit, IMD Business School, Lausanne, Switzerland, 2018

Languages

Italian, native English, 6,5 IELTS Serbian, basic

Professional Experience

UniCredit Bank Serbia JSC

Address: Rajiceva 27-29 - 11000 Belgrade, Serbia

Sector: Banking

Authority: National Bank of Serbia

Since September 2015

Head of Global Banking Service Division, UniCredit Bank of Serbia, Belgrade Permanently invited at the Board of Directors Member of the Management Team Member of the Cost Management Node

Responsible for:

non-HR cost of the Bank and the Bank's Operations (direct responsibility of 220+ people): Organization, Information Technology, Real Estate management, Cost Management and Procurement, Security, Banking Operations/Back Office activities, Data Governance, Project Portfolio Management.

Responsible for Smart Working implementation and introduction of Agile at Scale.

January 2011 - August 2015

Head of Human Resources Department, UniCredit Bank of Serbia, Belgrade Permanently invited at the Board of Directors Member of the Management Team of the Bank

Responsible for:

HR cost of the Bank, management, development, training and HR administration of the Staff of the Bank (more than 1.100 resources). Legal issues HR related.

04.01.2019 July

UniCredit S.p.A.

Address: Piazza Gae Aulenti 3 - Tower A - 20154 Milan, Italy

Sector: Banking

Authority: National Bank of Italy

October 2007 - December 2010 Global HR Business Partner, UniCredit S.p.A, Milan

Responsible for:

Management and Development of following HR Area: CFO, M&A, Management Committee Staff, Institutional and Regulatory Strategic Advisory, Group Identity and Communication (around 1.000+ people in Italy and 4.100+ worldwide).

Capitalia S.p.A.

Acquired and merged with UniCredit S.p.A.

Sector: Banking

Authority: National Bank of Italy

April 2006 – October 2007 HR Manager, Capitalia S.p.A., Rome

HR Management of Capitalia Holding.

Part of the team for merging Capitalia Holding with UniCredit Group.

Capitalia Informatica

Acquired and merged within UniCredit Group with UniCredit Services
Sector: ICT services for UniCredit Group
Authority: National Bank of Italy

February 2005 - April 2006

HR Manager, Capitalia Informatica (ICT Company of Capitalia Group), Rome

Part of the team for the start-up of the Company. HR Management of Head Office resources and Internal Communication.

Capitalia Service JV S.r.l.

Acquired by UniCredit Group and merged with UniCredit Credit Management which has been sold in October 2015. Lately the company has been merged with doBank S.p.A.

Address: Piazzetta Monte, 1 – 37121 Verona, Italy
Sector: management of Non-performing loans

Authority: National Bank of Italy

May 2003 - January 2005

HR Director, Capitalia Service JV (company for managing the non-performing loans of Capitalia Group), Rome

Responsible for:

Start-up of the Company in Joint Venture with Archon Group (Goldman Sachs) with responsibility for all HR activities, industrial Relations, Management and Development, HR Administration and Labor law related activities.

07.01.2019 July Kuh

Capitalia S.p.A.

Acquired and merged with UniCredit S.p.A.

Sector: Banking

Authority: National Bank of Italy

July 2002 – April 2003 HR Business Partner, Capitalia Holding, Rome

Start-up of the HR office, with focus on HR management and development.

Banca di Roma S.p.A.

Acquired and merged with UniCredit S.p.A.

Sector: Banking

Authority: National Bank of Italy

May 2000 – June 2002 Business Assistant of Area Manager, Banca di Roma, Rome

Responsible for:

Business Assistant of the Area Manager.

Responsible for HR Management (900+ resources) and for planning and control of the network (54 branches).

MedioCredito Centrale 5.p.A.

Acquired by Banca di Roma and then by UniCredit Group, sold in 2011, today the company has as unique shareholder a state company named Invitalia.

Address: Viale America, 351 - 00144 Rome, Italy

Sector: credit management and management of state subsidized credits to corporate companies Authority: National Bank of Italy

April 1999 – May 2000 Internal Audit staff member, MedioCredito Centrale, Roma

Competencies in:

Internal Audit management.

September 1997 – April 1999 Back Office staff member, MedioCredito Centrale, Roma

Intra-banking operations management.

I hereby give consent for my personal data to be processed.

Carlo Driussi

> 07.01.2019

DIANA CIUBOTARIU

DIRECTOR OF LEGAL & CORPORATE GOVERNANCE

Structuring and Management of Banking & Non-Banking Legal Support, Redesigning of Corporate Governance Set-up, Implementation of Regulatory Requirements, Litigations Management

Structuring and adapt overall legal support to the changing needs of the organization, acting as a strategic senior manager. More than 10 years of experience in in-house legal counseling within the banking sector. Translatable skills and portable experience in any business field requiring effective and efficient management of legal and corporate governance activities, management of complex and challenging legal processes, strategic reorganization, design or improvement of internal procedures, organizational changes.

PROFESSIONAL EXPERIENCE

UniCredit Bank S.A., Bucharest

May 2016* - Present

LEGAL DIRECTOR

- Organization, management and coordination of directly subordinated Legal Division units: General Legal Assistance and Corporate Governance Unit (including General Secretariat), Corporate Legal Unit, Retail Legal Unit and Litigations Team, so as to ensure effective management of legal and contractual risks.
- Overall monitoring of legal activities carried on within the Bank's subsidiaries.
- Provide in-house legal counselling on corporate governance and regulatory issues.
- Provide and interpret legal information, provide legal protection and risk management advice to the bank's management.
- Deal with complex and significant legal matters.
- Liaise with relevant internal units so as to ensure that identified legal risks are mitigated by appropriate courses of action.
- Managing institutional relationship between the bank, on the one side and the National Bank of Romania, the Romanian Banking Association and the Romanian Banking Patronate, on the other side.

Banca Transilvania S.A., Bucharest SENIOR COUNSEL

December 2015 - May 2016

- Managing institutional relationship between the bank, on the one side and the National Bank of Romania, the Romanian Banking Association and the Romanian Banking Patronate, on the other side.
- Ensuring legal assistance during the implementation processes related to changes in the consumer protection legislation.
- Monitoring legal initiatives and changes in the legislative framework applicable to credit
 institutions and informing the management on such.

2

1

DIRECTOR OF THE LEGAL & CORPORATE GOVERNANCE DIVISION

- Organization, management and coordination of directly subordinated division departments: General Affairs Legal Department, Business Affairs Legal Department (addressing both Retail and Corporate business), Litigations Legal Department, General Secretariat Department.
- Management and coordination of the entire pool of legal services required throughout the organization, leading a team of 40 legal advisers and paralegals, so as to ensure effective management of legal and contractual risks.
- Provide in-house legal counselling on corporate governance and regulatory issues.
- Define and constantly reshuffle the bank's litigations strategy so as to cope with significant volumes of consumer protection related court claims.
- Provide and interpret legal information, provide legal protection and risk management advice to the bank's management.
- Deal with complex and significant legal matters.
- Liaise with relevant internal units so as to ensure that identified legal risks are mitigated by appropriate courses of action.
- Liaise with the National Bank of Romania on issues related to authorization and notification procedures provided for in the applicable legislation.
- Elaborate legal budgets of expenses and resources / monitoring of legal budgets execution.
- Structure procurement processes for the outsourced legal services, liaise with and follow-up on the activity of the external lawyers.
- Report to the bank's management on all-important legal issues.

Volksbank Romania, Bucharest

2009 - 2011

HEAD OF THE LEGAL DEPARTMENT

- Organization, management and coordination of a team of 7 legal advisers providing in-house legal services on non-banking and corporate governance matters and of a team of 5 bank executors in charge with the forced execution activity within the bank.
- Provide in-house legal counselling on corporate governance, regulatory and enforcement issues.
- Provide in-house legal support for and during decisional processes as regards the development and implementation of the Bank's new products and services connected to the realization of the bank's strategic objectives.
- Drawing-up of agreements, memorandums, claims, reports, opinions as well as of a wide range of legal acts related to the specific banking filed, general commercial, civil and labor field.
- Liaise with relevant internal units so as to ensure that identified legal risks are mitigated by appropriate courses of action.
- Liaise with the National Bank of Romania on issues related to authorization and notification procedures provided for in the applicable legislation.

Volksbank Romania, Bucharest

2006 - 2009

DEPUTY HEAD OF THE LEGAL DEPARTMENT

 Management and coordination of a team of 3 legal advisers providing in-house legal services on HR, marketing, procurement, data protection and know your customer matters, as well as on Trade Registry related formalities.



- Drawing-up of agreements, memorandums, claims, reports, opinions as well as of a wide range of legal acts related to the specific banking filed, general commercial, civil and labor field.
- Implementing amendments to the bank's Articles of Association and drawing-up corporate decisions, e.g. Shareholders' Decisions, Board of Administration Decisions.
- Liaise with the National Bank of Romania on issues related to authorization and notification procedures provided for in the applicable legislation.

Volksbank Romania, Bucharest

2005 - 2006

LEGAL ADVISER

- Drawing up and negotiating lease agreements for new branches locations, supporting the organic growth process of the bank.
- Drawing up and negotiating different types of contracts and protocols.
- Drawing up corporate decisions, e.g. Shareholders' Decisions, Board of Administration Decisions.
- Perform Trade Registry publicity formalities as well as notification formalities with the National Bank of Romania.

Trimarin SRL, Bucharest

2002 - 2005

LEGAL ADVISER

- Ensuring the necessary legal assistance during negotiating, signing and executing contracts related to services having as ultimate beneficiary mainly the Romanian Ministry of Interior.
- Providing legal opinions on the application of commercial, civil as well as labor laws and giving advice on all types of legal matters.
- Implementing amendments to the bank's Articles of Association, drawing-up corporate decisions, e.g. Shareholders' Decisions, Board of Administration Decisions and perform Trade Registry publicity formalities.
- Reporting to management on legislative changes and corresponding impact.
- Preparing the necessary documentation for participating to different tenders organized for awarding of public acquisition contracts.

Sirbu Benedict Law-Office, Bucharest

2000 -- 2002

3

LEGAL ASSISTANT

(Foreign Languages profile)

- Assisting the lawyer in all daily matters.
- Registering and keeping in order the legal consultancy and litigation files.
- Establishing and assuring the communication between the office and its clients.

E	DI	JC.	AT	ΊQ	N
---	----	-----	----	----	---

Law School 1997 - 2001 (Bachelor Degree in Law, University of Bucharest) National College "Iulia Hasdeu", Bucharest

1993 - 1997



TRAINING AND CERTIFICATION

Volksbank Akademie Management Development CEE Program (Viena)	2006 – 2008
Management Development Program Strategy Human Invest / Trainer: Sandy Vaci	2013
National Bank of Romania Approval for exercising responsibilities as coordinator of legal activities within Volksbank Romania S.A.	2015
Romanian Banking Association Award for special contribution and active involvement in supporting the banking comm	2015 unity objectives
UniCredit - Group - Leadership Curriculum First Vice-President Onboarding Program "Making the difference" (Turin) National Bank of Romania Approval for exercising responsibilities as coordinator of legal activities within UniCredit Bank S.A.	2016 2016

LANGUAGE SKILLS

English: fluent French: good Romanian: mother tongue

PERSONAL & PROFESSIONAL DIFFERENTIATORS

- Professional attitude and vertical behavior at all times
- ✓ Oriented towards finding solutions, combining professional legal knowledge with analytical skills and the personal ability and determination to achieve expected results within very tight deadlines
- ✓ Proven leadership, planning and coordination abilities
- ✓ Capability to make decisions and assume responsibility in decision-making process

PERSONAL DATA

15.02.2021

NICOLA LONGO DENTE

Nicola Longo Dente, ; , studied at the Catholic University of Sacred Heart Milan and holds a degree in Economic and Banking Sciences.

He has a vast professional experience in UniCredit Group, where he started his career in the Italian network in the early 80s, shortly after embracing an international career in corporate banking moving to Chicago, Hong Kong and New York offices, where he became Deputy Head for the group corporate banking business.

In 2008, he moved to UniCredit CEE Division taking his first assignment at Ukrsotsbank Ukraine assuming the responsibility for International & Multinational clients' business.

In 2011 he was appointed Head of International & Multinational Banking at Yapi Kredi Bankasi Turkey until December 2017.

Starting from 2018, he took over the position of Executive Vice President CIB in UniCredit Bank Romania.

Nicola has also accomplished various professional training programs in international banking, capital markets, and business management in New York, London, Turin, Milan and Lausanne.

(M).

Curriculum Vitae Tsvetanka Mintcheva

Personal data

- Date of birth
- AddressE-mail
- Phone number
- Citizenship



Education

2002–2003 MIB School of management

MBA in International business

- Certificated by AMBA, ASFOR, member of EFMD and CEEMAN
- An entrance scholarship awarded by Italian International trade commission (ICE)

1997–2001 University of National and World Economy Bachelor's Degree in Economics Major: Accounting and control

- Bachelor's Thesis: "The letter of credit as a form of payment and its reporting in banks' financial statements"
- GPA of the examinations through the course of study 5.60/6

1994 Sofia School of Mathematics

Address: Bulgaria, 1000 Sofia, 61, Iskar str.

Vote 5.90/6

Other Education

12/2018-02/2019 EMERITUS institute of Management in collaboration with MIT Management Executive education Platform strategies for success

2017 IMD

SVP Leadership Program 2017

09/2015 -11/2015 INSEAD

SVP leadership Program Creating value for the organization

Professional experience

07/2020- present Deputy CEO **UniCredit Bank SA**

Bucharest, Romania

12/2017- 03/2020

UniCredit Bulbank AD

Sofia, Bulgaria

MB member and Head of Global Banking Services Division

- Leading 700 + people working for delivery and back office functions of the bank including: ICT, Real Estate, Operations (incl. back and middle offices), Organization (incl. Project delivery), Procurement, Chief Data Office and Security
- Managing the governance and delivery of 50+ parallel projects and programs, including major change of the bank's core banking system from Flex Cube 7 to Flex

- cube 12.4 (delivered in 08/2019); PSD2, MIFID, GDPR related projects as well as major security and compliance related initiatives
- Managing strategy and operation of 200 + team of IT people, in line with high level market innovation and group standards and ensuring stable operations of the bank with critical system availability >99.9 %
- Manage daily operations and back office activities according to SLA standards, while working in parallel on strategic initiatives to improve efficiency of FTEs and cost through programs for centralizations and automation
- Steering investment and operational (non HR) expenses of the bank, ensuring sustainable support to business as well as efficiency at maximum industry standards
- Maintaining Real estate and facilities of the bank in efficient way, ensuring best condition to work and perform operations
- Delivery of series of project and programs in the area of ICT security, e.g. IAM, DLP, Transaction monitoring, Data masking etc.

Professional experience

Sofia, Bulgaria

MB member and Head of Retail banking division

- Leading Retail banking business of UniCredit Bulbank with full perimeter and budget responsibility, achieving significant growth in customer and revenue base and bringing retail market shares to number 2 market position
- Covering product, marketing, sales, physical and digital networks, call centre, business communications, cards product factory, process innovation, third party partnership networks and other
- Physical network of 160 + branches and 2000+ employees
- Definition and implementation of strategic direction of Retail business model in line with group risk policies and group corporate and integrity values and strategic direction
- Steering of daily operations and strategic initiatives for transformation and business development: launch of new business model, Roll out of Branch of the future concept for Bulgaria, Boost digital channels and sales, product innovation: e.g Modula and other
- Functionally coordinating and acting at the MB board of Consumer financing subsidiary UniCredit Consumer Financing
- Working together with I&C on bank's external image as innovative retail business and representing the company at multiple innovation and business forums as well as NGO initiatives

Sofia, Bulgaria

Deputy Head of Retail banking division

- Cooperates with Head of Division to develop and sustain a retail business, based on customer satisfaction standards, group risk policies and group corporate and integrity values, for playing a major and leading role on the retail market, increasing value for shareholders and local community
- Cooperates with the Director of Retail Banking Division to define and manage the distribution models (alternative channel and branch network);
- Responsible for development and innovation of the multi-channel offer (direct banking channels, customer contact centre, self-service zones, remote terminals and third party distributors)
- Leading role in Branch of the future pilot set up in Bulgaria

Sofia, Bulgaria

Head of Alternative distribution channels, Retail banking division

- Developing and managing the different retail channels, except the network one incl.: Mobile agents and third party distributors, Customer Contact Center, Electronic and Internet banking, Mobile banking and other.
- Managing projects related to the innovation and new service, functionalities development in the channels area

09/2006– 07/2007 Integration program UniCredit / **HVB** Sofia, Bulgaria *Project assignment within the triple merger program between Bulbank AD, HVB Bank Biochim and Hebros bank with the following responsibilities during the project timeline:*

Roll out Workstream manager / IT and ORGA cluster

 Managing the Roll out of Flex Cube 7.1(I-Flex) and new organizational model in the integration program for the triple merger between the banks owned by UniCredit and HVB in Bulgaria; app. 200 team members

Professional experience

Projects included in the WS manager responsibility:

- Training of all employees on the new procedures and systems (4000 employees);
- User acceptance test of the application portfolio incl. core banking and satellites;
- Data quality assurance and Reconciliation after each migration cycle;
- Assistance of the users after each of the three Go lives establishment of Centralized Help desk and On - site assistance approach for the 300 branches

Workstream manager Alternative Distribution channels/ Retail cluster Projects included in the WS manager responsibility:

- Customer Contact center development project establishment of sales oriented fully fledged Call center for the biggest bank in Bulgaria
- Mobile sales force project establishment and concept creation

07/2004– 04/2006 Bulbank AD, UniCredit Group Plovdiv, Bulgaria **Branch Manager**

- Managing a team of 80 persons in one of the biggest Bulbank's branches
- Managing all commercial and operational activities related to the retail clients and SME companies

12/2003– 06/2004 Bulbank AD, UniCredit Group Sofia, Bulgaria *Head of Family banking section, Retail banking division*

 Coordination of the sales forces through the territory; Developing of the budget and the personal goals and objectives for the sales staff; creating a reporting system and monitoring the sales activities; Introduction of new products, Commercial and marketing campaigns etc.

05/2003–11/2003 Merloni Elettrodomestici Fabriano (AN), Italy **Stage, Sourcing Platform**

Project management activities for the introduction of new suppliers

06/2001–08/2002 Bulbank AD, UniCredito Italiano Group Bulgaria **Seller, Account manager, Hunter**

Board 07/2020 – actual UniCredit Bank SA Memberships: *MB Member and Deputy CEO*

10/2020 – actual UniCredit Leasing Romania

Supervisory Board member

10/2020 – actual UniCredit Consumer Financing Romania

Supervisory Board member

01/2017-03/2020 UniCredit Bulbank

MB Member and Head of Global Banking Services division

12/2013-12/2017 UniCredit Bulbank

MB Member and Head of Retail banking division

04/2014-03/2018 UniCredit Consumer Financing Bulgaria

MB Member and Deputy chairman

09/2014-in exit Cash Servicing Company

MB Member

A joint venture between UniCredit Bulbank (25%), DSK bank (part of OTP group, 25%), UBB bank (part of KBC group, 25 %) and Bulgarian National bank (25 %)

04/2016– 08/2020 Council of Women in Business in Bulgaria (NGO) *MB Member, Leading working group for the Leadership academy*

Languages

Bulgarian - Native; English - Fluent; Italian - Fluent; Russian - Basic;

Professional interests:

- Business strategy and management
- · Communication, People development and training
- Innovation in banking
- Women in business



Feza Tan

CEO and Chairwoman of Management Board UniCredit Bank Serbia

Contact

Name at birth: Feza Tan

Gender:

Date & place of birth:

Address:

Nationality:

Email:

Mobile: Mobile:

LN profile:

Summary

Business turnaround leader with an extensive career path of nearly 27 years of professional experience in banking, including risk management, corporate and investment banking, and strategic planning lead to substantial managerial experience with more than 14 years holding executive positions including CEO position in international environment.

Progressed through roles consistently, deepened capability with successful tracks record. Passionately focused on developing and implementing business strategy, business improvement, specialized in creating value through change and transformation, innovation and enhancing performance.

Successful change and transformation manager, results-oriented with a proven record of accomplishment in delivering sustainable, bottomline results.

Recognized for business leadership, team creation, analytic skills and cultural adaptability. Adept in the following skills:

- Business Strategy
- Strategic Planning
- Profitability Improvement
- Risk Management
- Corporate Finance
- Investment Banking
- Retail Banking
- People Development
- Operations Management and Leadership
- Change Management & Transformation

Top Skills

Corporate & Investment Banking Corporate Finance Risk Management Retail Banking Strategic Planning

Education

Manchester Business School

Risk Management Program Risk Management Program Diploma Manchester, England (January – April 1996)

Boğaziçi University

Bachelor in Economics Istanbul, Turkey (1988-1993)

Certifications

Risk Compliance Audit & Regulatory Affairs Program

(November - December 2020)

London Business School

Leading Business in the Future Program (19-25 November 2018)

Experience

UniCredit Bank Serbia JSC

Chief Executive Officer

Chairwoman of Executive Committee

Reasoning for changing position: due to another appointment within UniCredit Group, as of 01.09.2021.

April 2018 - Present

Responsible primarily for: UniCredit Bank Serbia JSC operations, corporate, commercial banking, PI & SME retail business (Total revenue consolidated MEUR 160.6, as of 2020 second largest bank in terms of assets 10.5% market share, 72 branches, 1314 employees).

With other Management Board members the competence is related to organization and supervision the Bank's daily operations and is responsible for implementing the internal controls system and for the functioning for that system. Decisions of the Management Board shall be deemed adopted by majority of votes of the total Management Board members.

Key accomplishments:

- Driving forward the digital transformation of banking business and exploit modern technology with aim to stay close to customers and provide them with excellent experience;
- Introduction of first robot software in Serbia which speeded up certain processes up to 5 times;
- Development and deploy of unique branch frontend system decreasing administrative work in retail, reduced time to open / serve client, more secure account management, better overview of clients data, integrated AML;
- Development of paperless cash transactions and account opening in branches project - making branches paper free, along with signing the documents using tablets, digital signature added using ID certificate or similar:
- Development of new PI UW tool simplifying lending products process for PIs, automated decision making, reducing time for credit applications processing, increasing and improving cross-selling, setting up the basis for further development of digital sales;
- Introduction of Instant payments system within the bank, part of national project of NBS in Serbia;
- Successful implementation of several regulatory initiatives (moratoria, state guarantee scheme, GDPR, etc.);
- International awards: The Bank of the Year in Serbia by Euromoney and Bank of the year in Serbia by The Banker. The first bank in Serbia with Top Employer Certificate by Top Employers Institute. Numerous international recognitions for trade finance, Best cash management, Best Trade Finance and Best sub - custodian Bank rewards by renowned magazines such Euromoney and Global Finance.

Yapı ve Kredi Bankası A.Ş. Head of Corporate and Investment Banking Executive Committee Member

February 2013 - April 2018

Reasoning for changing position: Promotion to CEO UniCredit Bank Serbia JSC

Unicredit SVP Leadership Program (2016)

Lead-BeGlobal Silicon Valley (2016)

UniCredit Unifuture (2012)

Professional & Civic Affiliations

Board of Directors Member

Association of Serbian Banks 2018 - present

Responsible primarily for: Corporate, commercial and multinational companies (17 cities, clients over 10 MN USD turnover, 51 branches in total, 645 sales force, 22.000 active clients).

These responsibilities included following areas:

- Project Finance (3# in Turkey);
- Strategy and marketing activities
- Cash Management & Trade Finance (1# and last 4 years Euromoney winner in Turkey)
- Investment Banking (3# M&A, sole PPP financial advisor, unique Capital Structure Advisory in Turkey)
- Bank's Repositioning on 2nd rank among the private banks in total cash
 8 non-cash loan in related segments 47 BL USD
- Subsidiaries of YapiKredi (Total Asset: Factoring: 834 MN USD, Leasing: 2.9 BN USD, Nederland: 2.4 BN USD, Azerbaijan: 243 MN USD, Malta: 176 MN USD).
- Credit Committee & Board Member (excluding Board Member position in NV)
- First Automatic Financial Analysis tool based on AI, which has been recognized and awarded both in international and local markets.

Key Accomplishments:

- Leading 1.458 people at Corporate and Commercial Banking Management and related subsidiaries. Further upgrade of client offer, maximizing cross selling and value creation throughout the bank and its subsidiaries as well as driving high quality client service approach via employee, products and process digitalization.
- Establishment of new bank in Malta (subs. of Yapı Kredi Bank)
- Managing the selling process of a bank in Russia (subs. of Yapı Kredi Bank)

Vice General Manager Head of Corporate and Commercial Credit Department

(2009-2013)

Reasoning for changing position: Promotion to next role within Yapı ve Kredl Bankası A.Ş.

Responsible primarily for: Managing the implementation of all aspects of the risk function, including implementation of processes, tools and systems to identify, assess, measure, manage, monitor and report risks.

Further area of responsibilities were:

- Assist in the development of and manage processes to identify and evaluate business areas' risks and control self-assessments
- Manage the process for developing risk policies and procedures, risk limits and approval authorities
- Monitor major and critical risk issues
- Manage the corporate risk and control assessment reporting process as well as manage industrial & country risks
- In charge of orchestrating the management and disposals of Non-Performing Loans, Bad Loans and any Distressed Assets.

Group Head of Corporate & Commercial Credit Underwriting (2001-2009)

Reasoning for changing position: Promotion to next role within Yapı ve Kredi Bankası A.Ş.

- Manage evaluation of the credit limit and terms conditions of the clients which have turnover above 10 MN USD
- Obtained authorization approval limit level up to 20 MN USD

Corporate and Project Finance Underwriting Manager

Yapi ve Kredi Bankasi A.S.

(1997 - 2001)

Reasoning for changing position: Promotion to next role within Yapı ve Kredi Bankası A.Ş.

 Establish first project finance team in Commercial Banking system inTurkey (1997)

Corporate Credits Analyst

Yapi ve Kredi Bankasi A.S. (1994-1997)

Reasoning for changing position: Promotion to next role within Yapı ve Kredi Bankası A.Ş.

Management trainee programme

Yapi ve Kredi Bankasi A.S.

(1993-1994)

Reasoning for changing position: Promotion to next role within Yapı ve Kredi Bankası A.Ş.

Date: 13.07. Jal1.

Annex 6:

Annexes related to changes in Supervisory Board and Management Board composition



BANCA NATIONALĂ A ROMÂNIEI

FLORIN GEORGESCU Prim-viceguvernator

Nr./FG/ 733/24.11.2021

UniCredit Bank S.A.

2 6 NOV 2021

39 INTRARE N 379491

Domnului CĂTĂLIN RĂSVAN RADU Președinte executiv
UniCredit Bank S.A.

Domnule Președinte executiv,

În temeiul prevederilor art.108 alin.(3) din Ordonanța de urgență a Guvernului nr.99/2006 privind instituțiile de credit și adecvarea capitalului, aprobată cu modificări și completări prin Legea nr.227/2007, cu modificările și completările ulterioare, precum și ale art.104 alin.(1) lit.b) și art.109 alin.(1) din Regulamentul Băncii Naționale a României nr.12/2020 privind autorizarea instituțiilor de credit și modificările în situația acestora, Banca Națională a României a aprobat numirea doamnei Feza Tan în calitate de conducător, în funcția de Prim-Vicepreședinte executiv al UniCredit Bank S.A., coordonator al ariilor de activitate desfășurate în cadrul: Diviziei Resurse Umane (având în subordine Departamentul Business Partners (Parteneri arii business) Resurse Umane, Departamentul Planificare, recompensare și administrare Resurse Umane și Departamentul Dezvoltarea Resurselor Umane), Departamentului Experiența Clientului, Structurii tehnice Parteneriate Strategice & Dezvoltarea Afacerii privind Asigurările și Departamentului Transformation Office.

Banca Națională a României, în calitate de operator de date cu caracter personal, prelucreză datele cu caracter personal care au fost obținute direct de la persoana vizată sau indirect de la un alt operator de date cu caracter personal, în confarmitate cu prevederile legislației naționale în vigoare aplicabile și ale Regulamentului (UE) 679/2016 privind protecția persoanelor fizice în ceea ce privește prelucrarea datelor cu caracter personal și privind libera circulație a acestor date și de abrogare a Directivei 95/46/CE (Regulamentul general privind protecția datelor - RGPD). Mai multe informații cu privire la prelucrarea datelor cu caracter personal de către Banca Națianală a României puteți afla accesând pagina web www.bnp.ro/Date-cu-caracter-personal-17892.aspx.

O copie certificată de pe certificatul de înregistrare a mențiunilor înscrise la Oficiul Registrului Comerțului privind această modificare în situația băncii, va fi transmisă Băncii Naționale a României în termen de 20 zile de la data efectuării înregistrării.

Rheor

Cu stimă,

Banca Națională a României, în colitate de operator de date cu caracter personal, prelucrează datele cu caracter personal care au fost obținute direct de la persoana vizată sau indirect de la un alt operator de date cu caracter personal, în conformitate cu prevederile legislației naționale în vigoare aplicabile și ale Regulamentului (UE) 679/2016 privind protecția persoanelar fizice în ceea ce privește prelucrarea datelor cu caracter personal și privind libera circulație a acestar date și de abragare a Directivei 95/46/CE (Regulamentul general privind protecția datelor – RGPD). Mai multe infarmații cu privire la prelucrarea datelor cu caracter personal de către Banca Națională a României puteți afla accesând pagina web www.bnr.ro/Date-cu-caracter-personal-17892.aspx.

MINISTERUL JUSTITIEI - OFICIUL NATIONAL AL REGISTRULUI COMERTULUI OFICIUL REGISTRULUI COMERȚULUI de pe lângă TRIBUNALUL BUCUREȘTI


Exemplar nr. 1

CERTIFICAT DE ÎNREGISTRARE MENȚIUNI

AL REGISTRULUI COMERȚULUI
ngă TRIBUNALUL BUCUREȘTI
Număr de ordine în registrul comerțului
140/7706/1991
Cod unic de înregistrare
361536
Identificator unic la nivel curopean
ROONRC.J40/7706/1991

cuprinse în extras din hotararea consiliului de supraveghere din 15.07.2021 este înscrisă în registrul Mențiunea nr. 738038 din 21.12.2021 având ca obiect înregistrarea modificărilor privind comerțului la data de 23.12.2021 în baza rezoluției nr. 181569 din 22.12.2021. UNICREDIT BANK S.A.

Data eliberarii: 23.12.2021 Anexe: Rezoluție



J40/7706/1991 EUID - ROONRC.J40/7706/1991 CUI - 361536

ROMÂNIA MINISTERUL JUSTIȚIEI OFICIUL NAȚIONAL AL REGISTRULUI COMERȚULUI Oficiul Registrului Comerțului de pe lângă Tribunalul București DOSAR NR. 738038/21.12.2021 R E Z O L U T I A nr. 181569 /22.12.2021

Pronunțată în ședința din data de: 22.12.2021

Nicoleta Vlase – PERSOANA DESEMNATA conform art. 11 alin. (1) din O.U.G. nr. 116/2009 pentru instituirea unor măsuri privind activitatea de înregistrare în registrul comerțului, aprobată cu modificări și completări prin Legea nr. 84/2010, cu modificările și completările ulterioare,

Pe rol fiind soluționarea cererii de înregistrare nr. 738038 din data de 21.12.2021 pentru UNICREDIT BANK S.A., cod unic de înregistrare: 361536, număr de ordine în registrul comerțului: J40/7706/1991, identificator unic la nivel european: ROONRC.J40/7706/1991.

PERSOANA DESEMNATĂ

Asupra cererii de față:

Prin cererea înregistrată sub nr. 738038 din data de 21.12.2021 s-a solicitat, înregistrarea în registrul comerțului a unor modificări referitoare la: numire persoane împuternicite.

În susținerea cererii au fost depuse înscrisurile menționate în cererea de înregistrare.

Examinând înscrisurile menționate PERSOANA DESEMNATĂ, constatând că sunt îndeplinite cerințele legale, în conformitate cu art. 1,2 și 6 din O.U.G. 116/2009, aprobată cu modificării și completări prin Legea nr. 84/2010, cu modificările ulterioare, ale Legii societăților nr. 31/1990, republicată, cu modificările și completările ulterioare, ale Legii nr. 26/1990 privind registrul comerțului, republicată, cu modificările și completările ulterioare, precum și ale Legii 359/2004 cu modificările și completările ulterioare urmează a admite prezenta cerere privind înregistrarea în registrul comerțului a modificărilor solicitate.

PENTRU ACESTE MOTIVE ÎN CONDIȚIILE LEGII DISPUNE

Admite cererea de înregistrare așa cum a fost formulată și dispune înregistrarea în registrul comerțului a mențiunilor cu privire la: numire persoane împuternicite, potrivit datelor din: Extras din hotararea consiliului de supraveghere din 15.07.2021.

Dispune publicarea în Monitorul Oficial al României, Partea a IV-a, a urmatoarelor acte: Extras din hotararea consiliului de supraveghere din 15.07.2021.


Executorie de drept.

Cu drept de plângere, în termen de 15 zile, la Tribunalul București în condițiile art. 6 alin. (3) - (5) și următoarele din O.U.G. 116/2009, aprobată cu modificări și completări prin Legea nr. 84/2010, cu modificările ulterioare.

PERSOANA DESEMNATA,

Pronunțată în ședința din data de: 22.12.2021

Referent/Redactar, S.A.





FLORIN GEORGESCU Prim-viceguvernator Nr./FG/ 383 [10.06.202]

Domnului CĂTĂLIN RĂSVAN RADU Președinte executiv UniCredit Bank S.A.

UniCredit Bank S.A.

1 5 JUN 2021

39 INTRARE No. AG3029

Domnule Președinte executiv,

Referitor la solicitarea dvs. formulată prin scrisoarea nr. 34737/23.03.2021, în temeiul prevederilor art.108 alin.3 din Ordonanța de urgență a Guvernului nr.99/2006 privind instituțiile de credit și adecvarea capitalului, aprobată cu modificări și completări prin Legea nr.227/2007, cu modificările și completările ulterioare și ale art.104 alin.1 lit.b) și art.109 alin.1 din Regulamentul Băncii Naționale a României nr.12/2020 privind autorizarea instituțiilor de credit și modificările în situația acestora, vă comunicăm aprobarea prealabilă a Băncii Naționale a României pentru domnul Dragoș-Marian Bîrlog, în calitate de conducător al UniCredit Bank S.A., membru al Directoratului, respectiv Vicepreședinte Executiv, Coordonator al Diviziei Conformitate.

În conformitate cu prevederile art.104 alin.3 din Regulamentul Băncii Naționale a României nr.12/2020 privind autorizarea instituțiilor de credit și modificările în situația acestora, veți notifica Băncii Naționale a României înregistrarea modificării intervenite în situația băncii la Oficiul Registrului Comerțului, în termen de 20 zile de la data realizării acesteia.

Cu stimă,

Flacing

Banca Națională a României, în calitate de operator de date cu caracter personal, prelucrează datele cu caracter personal care au fost obținute direct de la persoana vizată sau indirect de la un alt operator de date cu caracter personal, în conformitate cu prevederile legislației naționale în vigodre aplicabile și ale Regulamentului (UE) 679/2016 privind protecția persoanelor fizice în ceea ce privește prelucrarea datelor cu caracter personal și privind libera circulație a acestor date și de abrogare a Directivei 95/46/CE (Regulamentul general privind protecția datelor – RGPD). Mai multe informații cu privire la prelucrarea datelor cu caracter personal de către Banca Națională a României puteți afla accesând pagina web www.bnr.ro/Date-cu-caracter-personal-17892.aspx.



EXTRAS DIN DECIZIA CONSILIULUI DE SUPRAVEGHERE AL UNICREDIT BANK S.A. **DIN DATA DE 30.09.2021**

EXTRACT FROM THE DECISION OF THE SUPERVISORY BOARD OF UNICREDIT BANK S.A. AS OF 30.09.2021

Consiliul de Supraveghere al UniCredit Bank S.A. The Supervisory Board of UniCredit Bank S.A. ('the Băncii și a dispozițiilor legale în vigoare și în of the Bank and on the legal provisions in force and in conformitate cu informațiile prezentate în cadrul accordance with the information presented during the ședinței care a avut loc în data de 30.09.2021,

("Banca"), în baza prevederilor Actului Constitutiv al Bank'), based on the provisions of the Constitutive Act meeting held on 30.09.2021,

Referitor la punctul nr. 5 de pe agendă

Regarding point no. 5 on the agenda

Decide în unanimitate după cum urmează:

Consiliului de Supraveghere al Băncii al dlui Niccolo Ubertalli, începând cu data de 07.09.2021, și de activarea de către Comitetul de Nominalizare a planului de succesiune pentru ocuparea poziției devenită vacantă.

Unanimously decides as follows:

Se ia act de încetarea mandantului de Membru al Acknowledges the termination of the mandate of Mr. Niccolo Ubertalli as Member of the Supervisory Board of the Bank, starting with 07.09.2021, and the activation by the Nomination Committee of the succession planning for the position which became vacant.

Presedinte al Consiliului de Supraveghere / President of the Supervisory Board

Pasquale GIAMBOI

Secretar de sedință / Secretary of the meeting

Loredana PANCULESCU

MINISTERUL JUSTIȚIEI - OFICIUL NAȚIONAL AL REGISTRULUI COMERȚULUI OFICIUL REGISTRULUI COMERȚULUI de pe lângă TRIBUNALUL BUCUREȘTI

CERTIFICAT Exemplar nr: 1


DE ÎNREGISTRARE MENȚIUNI

Număr de ordine în registrul comerțului Identificator unic la nivel european Cod unic de înregistrare ROONRC.J40/7706/1991 140/7706/1991 361536

Mențiunea nr. 651032 din 19.10.2021 având ca obiect înregistrarea modificărilor privind UNICREDIT BANK S.A.

cuprinse în extras din hotararea consiliului de supraveghere din 30.09.2021 este înscrisă în registrul comerțului la data de 21.10.2021 în baza-rezoluției nr. 147086 din 20.10.2021.





J40/7706/1991 EUID - ROONRC.J40/7706/1991 CUI - 361536

ROMÂNIA MINISTERUL JUSTIȚIEI OFICIUL NAȚIONAL AL REGISTRULUI COMERȚULUI Oficiul Registrului Comerțului de pe lângă Tribunalul București DOSAR NR. 651032/19.10.2021 R E Z O L U Ț I A nr. 147086 /20.10.2021 Pronuntată în sedinta din data de: 20.10.2021

Virginica Clipici – PERSOANA DESEMNATA conform art. 11 alin. (1) din O.U.G. nr. 116/2009 pentru instituirea unor măsuri privind activitatea de înregistrare în registrul comerțului, aprobată cu modificări și completări prin Legea nr. 84/2010, cu modificările și completările ulterioare,

Pe rol fiind soluționarea cererii de înregistrare nr. 651032 din data de 19.10.2021 pentru UNICREDIT BANK S.A., cod unic de înregistrare: 361536, număr de ordine în registrul comerțului: J40/7706/1991, identificator unic la nivel european: ROONRC.J40/7706/1991.

PERSOANA DESEMNATĂ

Asupra cererii de față:

Prin cererea înregistrată sub nr. 651032 din data de 19.10.2021 s-a solicitat, înregistrarea în registrul comerțului a unor modificări referitoare la: încetare mandat persoane împuternicite .

În susținerea cererii au fost depuse înscrisurile menționate în cererea de înregistrare.

Examinând înscrisurile menționate PERSOANA DESEMNATĂ, constatând că sunt îndeplinite cerințele legale, în conformitate cu art. 1,2 și 6 din O.U.G. 116/2009, aprobată cu modificări și completări prin Legea nr. 84/2010, cu modificările ulterioare, ale Legii societăților nr. 31/1990, republicată, cu modificările și completările ulterioare, ale Legii nr. 26/1990 privind registrul comerțului, republicată, cu modificările și completările ulterioare, precum și ale Legii 359/2004 cu modificările și completările ulterioare urmează a admite prezenta cerere privind înregistrarea în registrul comerțului a modificărilor solicitate.

PENTRU ACESTE MOTIVE ÎN CONDIȚIILE LEGII DISPUNE

Admite cererea de înregistrare așa cum a fost formulată și dispune înregistrarea în registrul comerțului a mențiunilor cu privire la: încetare mandat persoane împuternicite, potrivit datelor din: Extras din hotararea consiliului de supraveghere din 30.09.2021.

Dispune publicarea în Monitorul Oficial al României, Partea a IV-a, a urmatoarelor acte: Extras din hotararea consiliului de supraveghere din 30.09.2021.


Executorie de drept.

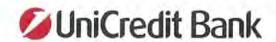
Cu drept de plângere, în termen de 15 zile, la Tribunalul București în condițiile art. 6 alin. (3) - (5) și următoarele din O.U.G. 116/2009, aprobată cu modificări și completări prin Legea nr. 84/2010, cu modificările ulterioare.

Pronunțată în ședința din data de: 20.10.2021

PERSOANA DESEMNATA,
Virginica Clinicis

Referent/Redactat/B.M. 2 ex.





EXTRAS DIN DECIZIA CONSILIULUI DE SUPRAVEGHERE AL UNICREDIT BANK S.A. DIN DATA DE 24.06.2021

EXTRACT FROM THE DECISION OF THE SUPERVISORY BOARD OF UNICREDIT BANK S.A. AS OF 24.06.2021

Consiliul de Supraveghere al UniCredit Bank S.A. ("Banca"), în baza prevederilor Actului Constitutiv al Băncii și a dispozițiilor legale în vigoare și în conformitate cu informațiile prezentate în cadrul ședinței care a avut loc în data de 24.06.2021,

The Supervisory Board of UniCredit Bank S.A. ('the Bank'), based on the provisions of the Constitutive Act of the Bank and on the legal provisions in force and in accordance with the information presented during the meeting held on 24.06.2021,

Referitor la punctul nr. 6.6. de pe agendă

Regarding point no. 6.6. on the agenda

Decide în unanimitate după cum urmează:

Se ia act de încetarea mandantului de Membru al Directoratului Băncii al dnei Tzvetanka Gueorguieva Mintcheva și pe cale de consecință, de retragerea sa din funcția de Prim-Viceporeședinte Executiv al Directoratului Băncii, începând cu data de 01.07.2021.

Unanimously decides as follows:

Acknowledges the termination of the mandate of Mrs. Tzvetanka Gueorguieva Mintcheva as Member of Management Board of the Bank and as a consequence, of her withdrawal from the position of First Executive Vice-President of Management Board of the Bank, starting with 01.07.2021.

Președinte al Consiliului de Supraveghere / President of the Supervisory Board

Pasquale GIAMBOI

Secretar de sedintă / Secretary of the meeting

Loredana PĂNCULESCU



EXTRAS DIN DECIZIA CONSILIULUI DE SUPRAVEGHERE AL UNICREDIT BANK S.A. DIN DATA DE 15.07.2021

EXTRACT FROM THE DECISION OF THE SUPERVISORY BOARD OF UNICREDIT BANK S.A. AS OF 15.07.2021

Consiliul de Supraveghere al UniCredit Bank S.A. The Supervisory Board of UniCredit Bank S.A. ('the ("Banca"), în baza prevederilor Actului Constitutiv al Băncii si a dispozitiilor legale în vigoare si în conformitate cu informațiile prezentate în cadrul ședinței care a avut loc în data de 15.07.2021,

Referitor la punctul nr. 4 de pe agendă "Aprobarea numirii noului membru propus al Directoratului UniCredit Bank S.A."

Având în vedere poziția vacantă Vicepresedinte Executiv al Directoratului Băncii. rezultată ca urmare a încetării mandantului de Membru al Directoratului Băncii a dnei Tzvetanka Gueorguieva Mintcheva prin retragerea sa din funcție,

Decide în unanimitate după cum urmează:

- funcția de Membru al Directoratului Băncii, Prim Vicepresedinte Executiv, dna Feza Tan, cetățean
- durata rămasă până la expirarea mandantului Directoratului Băncii, respectiv până la data de 17.04.2023.
- 3. Dna Feza Tan va începe să-si exercite atributiile de 3. Mrs. Feza Tan will start exercising Membru Directoratului Băncii, Prim Vicepreședinte Executiv, numai începând de la data primirii aprobării prealabile din partea Băncii Nationale a României.

Bank'), based on the provisions of the Constitutive Act of the Bank and on the legal provisions in force and in accordance with the information presented during the meeting held on 15.07.2021,

Regarding point no. 4 on the agenda 'Approval of the appointment of the newly proposed Member of the Management Board of UniCredit Bank S.A'

Having in view the vacant position as First Executive Vice-President of the Bank's Management Board. resulted following to the termination of the mandate as Management Board Member of Mrs. Tzvetanka Gueorguieva Mintcheva as result of her withdrawal from the position,

Unanimously decides as follows:

- 1. Se numește începând cu data de 01.09.2021, în 1. Starting with the date of 01.09.2021, Mrs. Feza Tan,
- 2. Durata mandantului dnei Feza Tan va fi eqală cu 2. The duration of the mandate of Mrs. Feza Tan shall be equal with the duration left until the expiration of the mandate of the Bank's Management Board, respectively until 17.04.2023.
 - responsibilities as Member of the Bank's Management Board, First Executive Vice-President, only after receiving the prior approval of the National Bank of Romania.



- 4. Pentru a se asigura gestionarea adecvată a 4. In order to ensure the proper management of the activitătilor în domeniile de activitate corespunzătoare, dacă este cazul, până la data la care dna Feza Tan, va primi aprobarea prealabilă a Băncii Naționale a României, dl. Cătălin Răsvan Radu, Președinte Executiv al Directoratului Băncii, va exercita în mod valabil oricare și toate competențele interne de decizie/ drepturile de semnătură ce aparțin Prim Vicepreședintelui Executiv al Directoratului Băncii.
 - activities in the corresponding domains of activity, if the case, until the date on which Mrs. Feza Tan will receive the prior approval of the National Bank of Romania, Mr. Cătălin Răsvan Radu, Executive President of the Management Board of the Bank shall validly exercise any and all internal decision competencies/ signature rights corresponding to the position of First Executive Vice-President of the Management Board.

Președinte al Consiliului de Supraveghere / President of the Supervisory Board

Pasquale GIAMBOI

Secretar de sedintă / Secretary of the meeting

Loredana PĂNCULESCU



EXTRAS DIN DECIZIA CONSILIULUI DE SUPRAVEGHERE AL UNICREDIT BANK S.A. DIN DATA DE 02.03.2021

EXTRACT FROM THE DECISION OF THE SUPERVISORY BOARD OF UNICREDIT BANK S.A. AS OF 02.03.2021

Consiliul de Supraveghere al UniCredit Bank S.A. ("Banca"), în baza prevederilor Actului Constitutiv al Băncii și a dispozițiilor legale în vigoare și în conformitate cu informațiile prezentate în cadrul ședinței care a avut loc în data de 02.03.2021,

The Supervisory Board of UniCredit Bank S.A. ('the Bank'), based on the provisions of the Constitutive Act of the Bank and on the legal provisions in force and in accordance with the information presented during the meeting held on 02.03.2021,

Referitor la punctul nr. 9 de pe agendă "Aprobarea modificărilor în componența Directoratului UniCredit Bank S.A."

Regarding point no. 9 on the agenda

'Approval of changes within the composition of the
Management Board of UniCredit Bank S.A.'

Decide în unanimitate după cum urmează:

Unanimously decides as follows:

- Se numește începând cu data de 08.03.2021, în funcția de Membru al Directoratului Băncii. Vicepreședinte Executiv, Coordonator al Diviziei Conformitate, dl Dragoș-Marian Bîrlog, cetățean
- It is appointed, starting with the date of 08.03.2021, as Member of the Bank's Management Board, Executive Vice-President, Coordinator of the Compliance Division, Mr. Dragos-Marian Birlog,
- Durata mandantului dlui Dragoș-Marian Bîrlog va fi 2. egală cu durata rămasă până la expirarea mandantului Directoratului Băncii, respectiv până la data de 17.04.2023.
- Dl Dragoş-Marian Bîrlog va începe să-şi exercite atribuţiile de Membru al Directoratului Băncii, Vicepreşedinte Executiv, Coordonator al Diviziei Conformitate, numai începând de la data primirii aprobării prealabile din partea Băncii Naţionale a României.
- The duration of the mandate of Mr. Dragoş-Marian Bîrlog shall be equal with the duration left until the expiration of the mandate of the Bank's Management Board, respectively until 17.04.2023.
- Mr. Dragoş-Marian Bîrlog will start exercising his responsibilities as Member of the Bank's Management Board, Executive Vice-President, Coordinator of the Compliance Division, only after receiving the prior approval of the National Bank of Romania.

Presedinte al Consiliului de Supraveghere / President of the Supervisory Board

Pasquale GIAMBOI

Secretar de sedință / Secretary of the meeting

Loredana, PĂNCULESCU

UniCredit Bank S.A.

Bulevardul Expozitiei nr. 1F, Sector 1, Bucuresti Tel +40 21 200 2020 e-mail: *infocenter@unicredit.ra* Banca membra a Unicredit Group - NY de ordine în Registrut Bancar RB-PIR-40-011/ 18-02-1999 Capital social 455-219-478-30 RON Nº de Ordine în registrul Comertului JAU/7706/1991 - Cod unic de îngeptoare 3615-6 - Euiti ROONBC-J40/7706/1991 Deerator de date cu caracter personal mi. 1090-4. Societate administrată în sistem qualist, Cod Switt-BACKROBU

MINISTERUL JUSTIȚIEI - OFICIUL NAȚIONAL AL REGISTRULUI COMERȚULUI OFICIUL REGISTRULUI COMERȚULUI de pe lângă TRIBUNALUL BUCUREȘTI

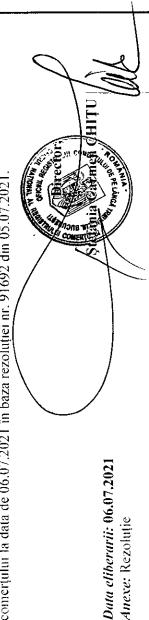
Exemplar nr.


DE ÎNREGISTRARE MENȚIUNI CERTIFICAT

Număr de ordine în registrul comerțului Identificator unic la nivei european ROONRC, J40/7706/1991 Cod unic de înregistrare 140/7706/1991 361536

Mențiunea nr. 397516 din 02.07.2021 având ca obiect înregistrarea modificărilor privind UNICREDIT BANK S.A.

cuprinse în extras din hotararea consiliului de supraveghere din 24.06.2021 este înscrisă în registrul comerțului la data de 06.07.2021 în baza rezoluției nr. 91692 din 05.07.2021





J40/7706/1991 EUID - ROONRC.J40/7706/1991 CUI - 361536

ROMÂNIA MINISTERUL JUSTIȚIEI OFICIUL NAȚIONAL AL REGISTRULUI COMERȚULUI Oficiul Registrului Comerțului de pe lângă Tribunalul București DOSAR NR. 397516/02.07.2021 R E Z O L U Ţ I A nr. 91692 /05.07.2021 Pronunțată în sedința din data de: 05.07.2021

Marilena Ortansa Popescu – PERSOANA DESEMNATA conform art. 11 alin. (1) din O.U.G. nr. 116/2009 pentru instituirea unor măsuri privind activitatea de înregistrare în registrul comerțului, aprobată cu modificări și completări prin Legea nr. 84/2010, cu modificările și completările ulterioare,

Pe rol fiind soluționarea cererii de înregistrare nr. 397516 din data de 02.07.2021 pentru UNICREDIT BANK S.A., cod unic de înregistrare: 361536, număr de ordine în registrul comerțului: J40/7706/1991, identificator unic la nivel european: ROONRC.J40/7706/1991.

PERSOANA DESEMNATĂ

Asupra cererii de față:

Prin cererea înregistrată sub nr. 397516 din data de 02.07.2021 s-a solicitat, înregistrarea în registrul comerțului a unor modificări referitoare la: încetare mandat persoane împuternicite .

În susținerea cererii au fost depuse înscrisurile menționate în cererea de înregistrare.

Examinând înscrisurile menționate PERSOANA DESEMNATĂ, constatând că sunt îndeplinite cerințele legale, în conformitate cu art. 1,2 și 6 din O.U.G. 116/2009, aprobată cu modificări și completări prin Legea nr. 84/2010, cu modificările ulterioare, ale Legii societăților nr. 31/1990, republicată, cu modificările și completările ulterioare, ale Legii nr. 26/1990 privind registrul comerțului, republicată, cu modificările și completările ulterioare, precum și ale Legii 359/2004 cu modificările și completările ulterioare urmează a admite prezenta cerere privind înregistrarea în registrul comerțului a modificărilor solicitate.

PENTRU ACESTE MOTIVE ÎN CONDIȚIILE LEGII DISPUNE

Admite cererea de înregistrare așa cum a fost formulată și dispune înregistrarea în registrul comerțului a mențiunilor cu privire la: încetare mandat persoane împuternicite, potrivit datelor din: Extras din hotararea consiliului de supraveghere din 24.06.2021.

Dispune publicarea în Monitorul Oficial al României, Partea a IV-a, a urmatoarelor acte: Extras din hotararea consiliului de supraveghere din 24.06.2021.

Executorie de drept.

Cu drept de plângere, în termen de 15 zile, la Tribunalul București în condițiile art. 6 alin. (3) - (5) și următoarele din O.U.G. 116/2009, aprobată cu modificări și completări prin Legea nr. 84/2010, cu modificările ulterioare.

Pronuntată în sedinta din data de: 05.07.2021

PERSOANA DESEMNATA, Marilena Ortansa Popescu

Referent/Redactat: |

2 ex.

. .

MINISTERUL JUSTIȚIEI - OFICIUL NAȚIONAL AL REGISTRULUI COMERȚULUI

OFICIUL REGISTRULUI COMERȚULUI de pe lângă TRIBUNALUL BUCUREȘTI Exemplar nr. 🖡

DE ÎNREGISTRARE MENȚIUNI CERTIFICAT


Identificator unic la nivel european Cod unic de înregistrare ROONRC, J40/7706/1991 140/7706/1991 361536


Număr de ordine în registrul comerțului

Mențiunea nr. 389697 din 28.06.2021 având ca obiect înregistrarea modificărilor privind UNICREDIT BANK S.A.

cuprinse în extras din hotararea consiliului de supraveghere din 02.03.2021 este înscrisă în registrul comerțului la data de 30.06.2021 în baza rezoluției nr. 88805 din 29.06.2021

Data eliberarii: 30.06.2021 Anexe: Rezolutie





J40/7706/1991 EUID - ROONRC.J40/7706/1991 CUI - 361536

ROMÂNIA MINISTERUL JUSTIȚIEI

OFICIUL NAȚIONAL AL REGISTRULUI COMERȚULUI

Oficiul Registrului Comerțului de pe lângă Tribunalul București

DOSAR NR. 389697/28.06.2021 REZOLUȚIAnr /29.06.2021

Pronunțată în ședința din data de: 29.06.2021

Radu Alina

– PERSOANĂ DESEMNATĂ conform art. 11 alin. (1) din O.U.G. nr. 116/2009 pentru instituirea unor măsuri privind activitatea de înregistrare în registrul comerțului, aprobată cu modificări și completări prin Legea nr. 84/2010, cu modificările și completările ulterioare,

Pe rol fiind soluționarea cererii de înregistrare nr. 389697 din data de 28.06.2021 pentru UNICREDIT BANK S.A., cod unic de înregistrare: 361536, număr de ordine în registrul comerțului: J40/7706/1991, identificator unic la nivel european: ROONRC.J40/7706/1991.

PERSOANA DESEMNATĂ

Asupra cererii de față:

Prin cererea înregistrată sub nr. 389697 din data de 28.06.2021 s-a solicitat, înregistrarea în registrul comerțului a unor modificări referitoare la: numire persoane împuternicite .

În susținerea cererii au fost depuse înscrisurile menționate în cererea de înregistrare.

Examinând înscrisurile menționate PERSOANA DESEMNATĂ, constatând că sunt îndeplinite cerințele legale, în conformitate cu art. 1,2 și 6 din O.U.G. 116/2009, aprobată cu modificării și completări prin Legea nr. 84/2010, cu modificările ulterioare, ale Legii societăților nr. 31/1990, republicată, cu modificările și completările ulterioare, ale Legii nr. 26/1990 privind registrul comerțului, republicată, cu modificările și completările ulterioare, precum și ale Legii 359/2004 cu modificările și completările ulterioare urmează a admite prezenta cerere privind înregistrarea în registrul comerțului a modificărilor solicitate.

PENTRU ACESTE MOTIVE ÎN CONDIȚIILE LEGII DISPUNE

Admite cererea de înregistrare așa cum a fost formulată și dispune înregistrarea în registrul comerțului a mențiunilor cu privire la: numire persoane împuternicite, potrivit datelor din: Extras din hotararea consiliului de supraveghere din 02.03.2021.

Dispune publicarea în Monitorul Oficial al României, Partea a IV-a, a urmatoarelor acte: Extras din hotararea consiliului de supraveghere din 02.03.2021.

Executorie de drept.

Cu drept de plângere, în termen de 15 zile, la Tribunalul București în condițiile art. 6 alin. (3) - (5) și următoarele din O.U.G. 116/2009, aprobată cu modificări și completări prin Legea nr. 84/2010, cu modificările ulterioare.

PERSOANA DESEMI

Pronunțată în ședința din data de: 29.06.2021

Referent/Redactat: M

2 ex.

.

Annex 7: Compliance statement



STATEMENT

According to the provisions of article 31 of Accounting Lawno. 82/1991

"The Consolidated and Separate Financial Statements" of UniCredit Bank S.A. Group ("the Group") at 31st December 2021 have been drawn in accordance with the provisions of the National Bank of Romania Order no 27/2010 regarding the approval of the Accounting Regulations in accordance to the European Directives, with subsequent updates, for:

Legal Entity: UNICREDIT BANK S.A.

County: 41 - Directia Generala de Administrare Mari Contribuabili, MUN.BUCURESTI

Address: Bucharest, district 1, Expozitiei 1F, tel. 021/200.20.00

Trade Register Number: J40/7706/1991 Ownership type: 34 – Stock company

Main activity (NACE Code): 6419 – Other monetary intermediation

Fiscal Identification Code: RO 361536.

The persons responsible for the management of the Group assume responsibility for the production of the "Consolidated and Separate Financial Statements" at 31st December 2021.

The financial statements have been drawn in accordance with National Bank of Romania Order no 27/2010 regarding the approval of the Accounting Regulations in accordance to the European Directives, with subsequent updates and we confirm that:

- a) the accounting policies applied for the production of the annual consolidated and separate financial statements are in accordance with the applicable accounting regulations;
- b) the annual consolidated and separate financial statements offer a true and fair view of the financial position, of the financial performance and of the other information regarding the activity of the Group.

Executive President,

Catalin Rasvan Radu

Executive Vicepresident,

Philipp Gamauf

Annex 8: Financial statements and auditor's report

Unlock your potential 2021 Consolidated and Separate Financial Statements for the financial year ended 31 December 2021 Prepared in accordance with International Financial Reporting Standards as endorsed by European Union Empowering UniCredit

The emissions related to the printing and distribution of the 2021 Annual Report and Accounts and the 2021 Integrated Report have been compensated with the support of Officinæ Verdi, which uses Gold Standard credits gained through the development of a landfill gas capture project in China.

The Gold Standard is supported by WWF as it is the most rigorous global certification standard for carbon offset projects.





Climate Security & Sustainable Development













UniCredit Bank S.A.

Consolidated and Separate Financial Statements for the financial year ended 31 December 2021

prepared in accordance with International Financial Reporting Standards as endorsed by European Union

Contents

	Independent auditor's report	
	Consolidated and separate statement of comprehensive income	
	Consolidated and separate statement of financial position	
	Consolidated and separate statement of changes in shareholders' equity	
	Consolidated and separate statement of cash flows	
	Notes to financial statements	
1.	REPORTING ENTITY	
2.	BASIS OF PREPARATION	
3.	SIGNIFICANT ACCOUNTING POLICIES	
	RISK MANAGEMENT	
5.	USE OF ESTIMATES AND JUDGEMENTS	117
	ACCOUNTING CLASSIFICATION AND FAIR VALUE OF FINANCIAL ASSETS/LIABILITIES	
	NET INTEREST INCOME	
8.	NET FEES AND COMMISSIONS INCOME	133
	NET INCOME FROM TRADING AND OTHER FINANCIAL INSTRUMENTS AT FAIR VALUE THROUGH PROFIT AND LOSS	
	DIVIDENDS INCOME	
	PERSONNEL EXPENSES.	
12.	DEPRECIATION AND AMORTISATION	134
	OTHER ADMINISTRATIVE COSTS	
14.	OTHER OPERATING EXPENSES	136
	NET IMPAIRMENT LOSSES ON FINANCIAL ASSETS	
16.	NET PROVISIONS LOSSES	136
1/.	NET GAINS / (LOSSES) ON OTHER INVESTMENTS	136
	INCOME TAX	
	CASH AND CASH EQUIVALENTS	
	DERIVATIVE ASSETS/LIABILITIES AT FAIR VALUE THROUGH PROFIT OR LOSS	
	LOANS AND ADVANCES TO SURTOMERS	
	LOANS AND ADVANCES TO CUSTOMERS	
	FINANCIAL ASSETS HELD AT FAIR VALUE THROUGH OTHER COMPREHENSIVE INCOME	
	FINANCIAL ASSETS HELD AT PAIR VALUE THROUGH OTHER COMPREHENSIVE INCOME	
	INVESTMENTS IN SUBSIDIARIES	
	PROPERTY, PLANT AND EQUIPMENT	
	INTANGIBLE ASSETS DEFERRED TAX ASSETS AND LIABILITIES	
	OTHER FINANCIAL AND NON-FINANCIAL ASSETS	
3U. 31	DERIVATIVES ASSETS/LIABILITIES DESIGNATED AS HEDGING INSTRUMENTS	157
οn.	DEPOSITS FROM BANKS	150
22.	LOANS FROM BANKS AND OTHER FINANCIAL INSTITUTIONS	1 = 0
	DEBTS ARISING FROM FINANCING ACTIVITIES	
	DEPOSITS FROM CUSTOMERS	
	DEBT SECURITIES ISSUED	
	SUBORDINATED LIABILITIES	
	PROVISIONS	
	OTHER LIABILITIES	
	ISSUED CAPITAL	
	OTHER RESERVES	
	RELATED PARTY TRANSACTIONS	
	COMMITMENTS AND CONTINGENCIES	
	OPERATING SEGMENTS	
	IFRS 16 - "LEASE" (GROUP AS LESSEE)	
	COVID IMPACT	
	SUBSEQUENT EVENTS	
	•	
Mai	nagement Board's Report	1-43



Deloitte Audit S.R.L. Clădirea The Mark Tower, Calea Griviței nr. 82-98, Sector 1, 010735 București, România

Tel: +40 21 222 16 61 Fax: +40 21 222 16 60

www.deloitte.ro

INDEPENDENT AUDITOR'S REPORT

To the Shareholders of UniCredit Bank S.A.

Report on the Audit of the financial statements

Opinion

- 1. We have audited the separate and consolidated financial statements of UniCredit Bank S.A. (the "Bank") and its subsidiaries (together "the Group"), with registered office in 1F, Expozitiei Boulevard, District 1, Bucharest, Romania, identified by the unique tax registration code RO 361536 which comprise the separate and consolidated statement of financial position as at December 31, 2021, and the separate and consolidated statement of comprehensive income, statement of changes in equity and the separate and consolidated statement of cash flows for the year then ended, including a summary of significant accounting policies and notes to the financial statements.
- 2. The financial statements as at December 31, 2021 are identified as follows:

Separate financial statements

Equity

Net profit for the financial year

5,896,819 RON thousand 639,306 RON thousand

Consolidated financial statements

Equity

• Net profit for the financial year

6,544,747 RON thousand 805,651 RON thousand

3. In our opinion:

- the accompanying separate financial statements present fairly, in all material respects, the separate financial position of the
 Bank as at December 31, 2021, and its separate financial performance and its separate cash flows for the year then ended in
 accordance with International Financial Reporting Standards as adopted by the European Union ("IFRS") and National Bank of
 Romania Order no. 27/2010 for the approval of Accounting regulation in accordance with International Financial Reporting
 Standards as adopted by the European Union, with subsequent amendments ("Order 27/2010").
- the accompanying consolidated financial statements present fairly, in all material respects, the consolidated financial position
 of the Group as at 31 December 2021, and its consolidated financial performance and its consolidated cash flows for the year
 then ended in accordance with IFRS and Order 27/2010.

Basis for Opinion

4. We conducted our audit in accordance with International Standards on Auditing (ISAs), Regulation (EU) No. 537/2014 of the European Parliament and the Council (forth named The "Regulation") and Law 162/2017 ("the Law"). Our responsibilities under those standards are further described in the Auditor's Responsibilities for the Audit of the Financial Statements section of our report. We are independent of the Group in accordance with the International Ethics Standards Board for Accountants' Code of Ethics for Professional Accountants (IESBA Code), in accordance with ethical requirements relevant for the audit of the financial statements in Romania including the Regulation and the Law, and we have fulfilled our other ethical responsibilities in accordance with these requirements and the IESBA Code. We believe that the audit evidence we have obtained is sufficient and appropriate to provide a basis for our opinion.

Key Audit Matters

5. Key audit matters are those matters that, in our professional judgment, were of most significance in our audit of the separate and consolidated financial statements of the current period. These matters were addressed in the context of our audit of the separate and consolidated financial statements as a whole, and in forming our opinion thereon, and we do not provide a separate opinion on these matters.

Numele Deloitte se referă la organizația Deloitte Touche Tohmatsu Limited, o companie cu răspundere limitată din Marea Britanie, la firmele membre ale acesteia, în cadrul căreia fiecare firmă membră este o persoană juridică independentă. Pentru o descriere amănunțită a structurii legale a Deloitte Touche Tohmatsu Limited și a firmelor membre, vă rugăm să accesați www.deloitte.com/ro/despre.

Deloitte

Nature of the area of focus How our audit addressed the key audit matter Collective impairment of loans and advances to customers Following the adoption of IFRS 9, the Group accounts for credit Based on our risk assessment and industry knowledge, with the losses based on expected credit losses (ECL): for a period up to support of our Credit risk experts, we have examined the 12 month for credit exposures for which the credit risk did not impairment charges for loans and lease receivables and evaluated increase significantly since origination and for credit life time the methodology applied as well as the key assumptions and for those with significant increase in credit risk, as detailed in source data used by the Management according to the description impairment policy from Note 3(g) to the financial statements. of the key audit matter. As at 31 December 2021, the Group's key financial statements Our procedures included the following elements: lines with significant impact from IFRS 9 requirements are Loans and advances to customers amounting to KRON Testing of key controls in respect of: 29,395,410 (net of the related impairment allowances amount to KRON 1,869,059) and Net lease receivables amounting to quality assurance of the source data used in developing KRON 3,722,302 (net of the related impairment allowances professional judgements and ECL related models; amount to KRON 276,006). timely identification of impairment triggers, including significant increase in credit risk; The Group exercises significant judgement using different debtors' financial performance assessment and assumptions over both when and how much to record as estimation of future cash flow; impairment for loans and advances to customers (including the governance processes in place for credit models, lease receivables). Since determination of appropriate inputs and overlays, review of ECLs. impairment allowances for expected credit losses on loans and advances to customers (including lease receivables) requires Obtaining and analysing the information to support the use of complex models (generally dependent on IT elements) assumptions used in: and significant judgement from the Management, process of measuring expected credit losses may be exposed to development of the models for computation of the key management bias. Because loans and advances to customers risk parameters (12 month Probability of default, (including lease receivables) form a major portion of the Lifetime Probability of default and Loss Given Default), Group's assets, and due to the significance of the Management including performing procedures on the source data professional judgments applied in classifying loans and quality; advances to customers (including lease receivables) into various stages stipulated in IFRS 9 and determining related development of the expected credit loss models; impairment requirements, this audit area is considered a key audit matter. development and appropriateness of the stage allocation and criteria used for determination of significant increase in credit risk; Key areas of professional judgment exercised by the Management included: development of models to reflect the potential impact of future economic conditions in the ECL computation; the use of historic data in the process of determining risk parameters; the interpretation of the requirements to determine receivables impairment under application of IFRS 9. which is reflected in the expected credit loss model; assumptions used in the expected credit loss models to assess the credit risk related to the exposure and the expected future cash flows of the customers; timely identification of exposures with a significant increase in credit risk and credit impairment;

Deloitte.

Nature of the area of focus	How our audit addressed the key audit matter
Collective impairment of loans and advances to customers	
the assessment of the forward-looking information.	For all of the above procedures, we involved credit risk specialists to review the ECL model development, forward-looking models and code to test whether these appropriately reflected the Group's policies and methodologies. Verifying the accurate implementation of the ECL computation methodology into the IT computation systems, including: test the general IT controls related to the data sources and computations of ECL; assessment on a sample basis of the credit quality and stage allocation; test on a sample basis the ECL computations.
Interest and Fee Income Recognition	
Refer to Note 7 and 8 of the consolidated financial statements	We have tested the design and operating effectiveness of the key internal controls and focused on:
For the year ended 31 December 2021 the Group interest income represents KRON 1,693,527 and Group fee and commission income represents KRON 574,290, the main source being loans to customers (including lease receivables). These are the main contributors to the operating income of the Group affecting the Group's profitability. While interest income is accrued over the expected life of the financial instrument using the effective interest rate, the recognition of fee income depends on the nature of the fees as follows:	 interest/fee data input on loans and advances to customers and lease receivables; recording/changes of fees and interest rates data; management oversight and control on interest and fee income results, including budget monitoring; IT controls relating to access rights and change management of relevant automated controls, with the assistance of our IT specialists.
 fees that are directly attributable to the financial instrument are part of the effective interest rate and accrued over the expected life of such an instrument and are presented as interest income; fees for services provided are recognized when service is provided and are presented as fee and commission income; fees for the execution of an act are recognized when the act has been completed and are presented as fee and commission income. Revenue recognition specifics, a high volume of individually small transactions which depends on data quality of interest and fee inputs and on IT solutions for their recording, resulted in this matter being identified as a key audit matter. 	We performed also the following procedures with regard to interest and fees revenue recognition: - We evaluated the accounting treatment in respect of fees charged to clients to determine whether the methodology complies with the requirement of the relevant accounting standard. We have focused our testing on challenging the correct classification of: • fees that are identified as directly attributable to the financial instrument and are part of the effective interest rate; • fees that are not identified as directly attributable to the financial instrument. - We assessed the completeness and accuracy of data used for the calculation of interest and fee income. - We evaluated the mathematical formula used for accruing the relevant income over expected life of the loan.



Other information- Administrator's Report

6. Management is responsible for preparation and presentation of the other information. The other information comprises the Administrator' report which includes the non-financial information declaration, but does not include the separate and consolidated financial statements and our auditors report thereon.

Our opinion on the separate and consolidated financial statements does not cover the other information and we do not express any form of assurance conclusion thereon.

In connection with our audit of the separate and consolidated financial statements for the year ended 31 December 2021, our responsibility is to read the other information and, in doing so, consider whether the other information is materially inconsistent with the financial statements or our knowledge obtained in the audit or otherwise appears to be materially misstated.

With respect to the Administrator's separate and consolidated report ("Administrator's report"), we read and report if this has been prepared, in all material respects, in accordance with the provisions of the National Bank of Romania Order no. 27/2010, articles 12-16 and articles 32-33.

On the sole basis of the procedures performed within the audit of the separate and consolidated financial statements, in our opinion:

- a) The information included in the administrators' report for the financial year for which the separate and consolidated financial statements have been prepared are consistent, in all material respects, with these separate and consolidated financial statements;
- b) The administrators' report has been prepared, in all material respects, in accordance with the provisions of the National Bank of Romania Order no. 27/2010, articles 12-16 and articles 32-33.

Moreover, based on our knowledge and understanding concerning the Group and its environment gained during the audit on the separate and consolidated financial statements prepared as at 31 December 2021, we are required to report if we have identified a material misstatement of this Administrator's report. We have nothing to report in this regard.

Responsibilities of Management and Those Charged with Governance for the Financial Statements

- 7. Management is responsible for the preparation and fair presentation of the separate and consolidated financial statements in accordance with Order 27/2010 and for such internal control as management determines is necessary to enable the preparation of financial statements that are free from material misstatement, whether due to fraud or error.
- 8. In preparing the financial statements, management is responsible for assessing the Group's ability to continue as a going concern, disclosing, as applicable, matters related to going concern and using the going concern basis of accounting unless management either intends to liquidate the Group or to cease operations, or has no realistic alternative but to do so.
- 9. Those charged with governance are responsible for overseeing the Group's financial reporting process.

Auditor's Responsibilities for the Audit of the Financial Statements

- 10. Our objectives are to obtain reasonable assurance about whether the financial statements as a whole are free from material misstatement, whether due to fraud or error, and to issue an auditor's report that includes our opinion. Reasonable assurance is a high level of assurance, but is not a guarantee that an audit conducted in accordance with ISAs will always detect a material misstatement when it exists. Misstatements can arise from fraud or error and are considered material if, individually or in the aggregate, they could reasonably be expected to influence the economic decisions of users taken on the basis of these financial statements.
- 11. As part of an audit in accordance with ISAs, we exercise professional judgment and maintain professional skepticism throughout the audit. We also:
 - Identify and assess the risks of material misstatement of the financial statements, whether due to fraud or error, design and perform audit procedures responsive to those risks, and obtain audit evidence that is sufficient and appropriate to provide a basis for our opinion. The risk of not detecting a material misstatement resulting from fraud is higher than for one resulting from error, as fraud may involve collusion, forgery, intentional omissions, misrepresentations, or the override of internal control
 - Obtain an understanding of internal control relevant to the audit in order to design audit procedures that are appropriate in the circumstances, but not for the purpose of expressing an opinion on the effectiveness of the Group's internal control.
 - Evaluate the appropriateness of accounting policies used and the reasonableness of accounting estimates and related disclosures made by management.

Deloitte

- Conclude on the appropriateness of management's use of the going concern basis of accounting and, based on the audit evidence obtained, whether a material uncertainty exists related to events or conditions that may cast significant doubt on the Group's ability to continue as a going concern. If we conclude that a material uncertainty exists, we are required to draw attention in our auditor's report to the related disclosures in the financial statements or, if such disclosures are inadequate, to modify our opinion. Our conclusions are based on the audit evidence obtained up to the date of our auditor's report. However, future events or conditions may cause the Group to cease to continue as a going concern.
- Evaluate the overall presentation, structure and content of the financial statements, including the disclosures, and whether the financial statements represent the underlying transactions and events in a manner that achieves fair presentation.
- Obtain sufficient appropriate audit evidence regarding the financial information of the entities or business activities within the Group to express an opinion on the consolidated financial statements. We are responsible for the direction, supervision and performance of the Group audit. We remain solely responsible for our audit opinion.
- 12. We communicate with those charged with governance regarding, among other matters, the planned scope and timing of the audit and significant audit findings, including any significant deficiencies in internal control that we identify during our audit.
- 13. We also provide those charged with governance with a statement that we have complied with relevant ethical requirements regarding independence, and to communicate with them all relationships and other matters that may reasonably be thought to bear on our independence, and where applicable, related safeguards.
- 14. From the matters communicated with those charged with governance, we determine those matters that were of most significance in the audit of the financial statements of the current period and are therefore the key audit matters. We describe these matters in our auditor's report unless law or regulation precludes public disclosure about the matter or when, in extremely rare circumstances, we determine that a matter should not be communicated in our report because the adverse consequences of doing so would reasonably be expected to outweigh the public interest benefits of such communication.

Report on Other Legal and Regulatory Requirements

Requirements for audits of public interest entities

15. We have been appointed by the General Assembly of Shareholders dated 14 April 2021 to audit the separate and consolidated financial statements of UniCredit Bank S.A. for the financial year ended December 31, 2021. The uninterrupted total duration of our commitment is 9 years, covering the financial years ended 31 December 2013 until the 31 December 2021.

We confirm that:

- Our audit opinion is consistent with the additional report submitted to the Audit Committee of the Bank that we issued the same date we issued this report. Also, in conducting our audit, we have retained our independence from the Group.
- No non-audit services referred to in Artícle 5 (1) of EU Regulation No.537 / 2014 were provided.

The engagement partner on the audit resulting in this independent auditor's report is Claudiu Ghiurluc.

Report on compliance with the Commission Delegated Regulation (EU) 2018/815 on the European Single Electronic Format Regulatory Technical Standard ("ESEF")

We have undertaken a reasonable assurance engagement on the compliance with Commission Delegated Regulation (EU) 2019/815 applicable to the financial statements included in the annual financial report of UniCredit Bank S.A as presented in the digital files 5493003BDYD5VPGUQS04 (the "digital files").

(I) UniCredit Bank S.A.'s Management Responsibility for the Digital files prepared in compliance with the ESEF

UniCredit Bank S.A.'s management is responsible for preparing digital files that comply with the ESEF. This responsibility includes:

- the design, implementation and maintenance of internal control relevant to the application of the ESEF
- the selection and application of appropriate iXBRL mark ups;
- ensuring consistency between the Digital Files and the consolidated financial statements to be submitted in accordance with Order 27/2010;

Those charged with governance are responsible for overseeing the preparation of digital files that comply with the ESEF.

Deloitte

(II) Auditor's Responsibilities for Audit of the Digital Files

Our responsibility is to express a conclusion on whether the financial statements included in the annual financial report complies in all material respects with the requirements of ESEF based on the evidence we have obtained. We conducted our reasonable assurance engagement in accordance with International Standard on Assurance Engagements 3000 (Revised), Assurance Engagements Other than Audits or Reviews of Historical Financial Information (ISAE 3000) issued by the International Auditing and Assurance Standards Board.

A reasonable assurance engagement in accordance with ISAE 3000 involves performing procedures to obtain evidence about compliance with ESEF. The nature, timing and extend of procedures selected depend on the auditor's judgment, including the assessment of the risks of material departures from the requirements set out in ESEF, whether due to fraud or error. A reasonable assurance engagement includes:

- obtaining an understanding of UniCredit Bank S.A.'s process for preparation of the digital files in accordance with ESEF, including relevant internal controls;
- reconciling the digital files including the marked up data with the audited consolidated financial statements of UniCredit Bank
 S.A. to be submitted in accordance with Order 27/2010;
- evaluating if all financial statements contained in the consolidated annual report have been prepared in a valid XHTML format;
- Evaluating if the XBRL mark-ups, including the voluntary mark-ups, comply with ESEF requirements.

We believe that the evidence we have obtained is sufficient and appropriate to provide a basis for our conclusion.

Conclusion

In our opinion, the financial statements for the year ended 31 December 2021 included in the annual financial report in the digital files comply in all materials respects with the requirements of ESEF Regulation.

In this section, we do not express an audit opinion, review conclusion or any other assurance conclusion on the consolidated financial statements. Our audit opinion relating to the consolidated financial statements of UniCredit Bank S.A. for the year ended 31 December 2021 is set out in the *Report on the audit of financial statements* section above.

Claudiu Ghiurluc, Audit Partner

For signature, please refer to the original signed Romanian version.

Registered in the Electronic Public Register of Financial Auditors and Audit Firms under no. AF 3113

On behalf of:

DELOITTE AUDIT SRL

Registered in the Electronic Public Register of Financial Auditors and Audit Firms under no. FA 25

The Mark Building, 84-98 and 100-102 Calea Grivitei, 9th Floor, District 1 Bucharest, Romania 25 February 2022

CONSOLIDATED AND SEPARATE STATEMENT OF COMPREHENSIVE INCOME FOR THE YEAR ENDED 31 December 2021

		Gro	up	Bar	nk
In RON thousands	Note	31.12.2021	31.12.2020	31.12.2021	31.12.2020
Interest income		1,693,527	1,759,217	1,266,445	1,291,400
Interest expense		(317,278)	(450,551)	(192,576)	(302,569)
Net interest income	7	1,376,249	1,308,666	1,073,869	988,831
Fee and commission income		574,290	452,808	519,788	410,571
Fee and commission expense		(187,107)	(146,202)	(173,517)	(137,976)
Net fee and commission income	8	387,183	306,606	346,271	272,595
Net income from instruments at fair value through profit and loss	9	315,322	305,186	315,335	305,188
Net gain/(loss) from foreign exchange		14,577	81,240	(7,760)	68,079
Fair value adjustments in hedge accounting		(651)	(2,504)	(651)	(2,504)
Net gain/(loss) from derecognition of financial assets measured at amortized cost		1,286	11,606	851	4,999
Net gain/(loss) from derecognition of financial assets measured at FVTOCI		28,879	47,322	28,879	47,322
Dividend income	10	2,229	1,972	2,229	1,972
Other operating income		9,451	18,719	10,680	11,252
Operating income		2,134,525	2,078,813	1,769,703	1,697,734
Personnel expenses	11	(467,557)	(428,668)	(412,116)	(376,092)
Depreciation and impairment of tangible assets	12	(100,520)	(98,735)	(92,663)	(90,868)
Amortization and impairment of intangible assets	12	(58,813)	(51,970)	(53,946)	(47,482)
Other administrative costs	13	(343,527)	(303,855)	(316,629)	(279,729)
Other operating costs	14	(38,329)	(21,709)	(10,711)	(10,973)
Operating expenses		(1,008,746)	(904,937)	(886,065)	(805,144)
Net operating income		1,125,779	1,173,876	883,638	892,590
Net impairment losses on financial assets	15	(166,979)	(510,918)	(97,940)	(366,461)
Losses on modification of financial assets		(123)	(2,673)	(123)	(2,673)
Net impairment losses on non-financial assets		(11,449)	(5,527)	(11,449)	(5,527)
Net provision gains/(losses)	16	5,912	19,910	(19,953)	27,343
Net gains/(loss) from other investment activities	17	(325)	-	78	-
Profit before tax		952,815	674,668	754,251	545,272
Income tax expense	18	(147,164)	(170,735)	(114,945)	(141,610)
Net profit for the year		805,651	503,933	639,306	403,662
Attributable to:					
Equity holders of the parent company		779,531	492,974	-	-
Non-controlling interests		26,120	10,959	-	-
Net profit for the year		805,651	503,933	-	-

CONSOLIDATED AND SEPARATE STATEMENT OF COMPREHENSIVE INCOME FOR THE YEAR ENDED 31 December 2021

		Gro	UD	Bar	nk
In RON thousands	Note	31.12.2021	31.12.2020	31.12.2021	31.12.2020
Other comprehensive income, net of tax					
Items that will not be reclassified subsequently to profit or loss					
Re-measurement of defined benefit liability		142	(1,134)	142	(1,134)
Revaluation of property, plant and equipment	29iii)	1,728	(87)	1,728	(87)
Movement in investment revaluation reserve for equity instruments at FVTOCI	29i)	430	144	430	144
Income tax relating to items that will not be reclassified subsequently to profit or loss		(419)	285	(419)	285
Total items that will not be reclassified subsequently to profit or loss		1,881	(792)	1,881	(792)
Items that may be reclassified subsequently to profit or loss					
Movement in reserve for debt instruments at FVTOCI:					
Gains/(losses) arising during the period	29i)	(112,380)	151,437	(112,380)	151,437
Reclassification of (gains)/losses included in profit or loss	29i)	(28,879)	(47,322)	(28,879)	(47,322)
Net changes in cash flow hedging reserve:					
Gains/(losses) arising during the period	29ii)	14,255	726	14,255	726
Reclassification of (gains)/losses included in profit or loss	29ii)	1,262	931	1,262	931
Income tax relating to items that may be reclassified subsequently to profit or loss		20,118	(16,923)	20,118	(16,923)
Total items that may be reclassified subsequently to profit or loss		(105,624)	88,849	(105,624)	88,849
Other comprehensive income for the year, net of tax		(103,743)	88,057	(103,743)	88,057
Total comprehensive income for the year		701,908	591,990	535,563	491,719
Attributable to:					
Shareholders of parent – company		675,788	581,031	-	-
Non-controlling interests		26,120	10,959	-	-

The consolidated and separate financial statements were approved by the Management Board on February 22, 2022 and were signed on its behalf by:

Mr. Catalin Rasvan Radu Chief Executive Officer Mr. Philipp Gamauf Chief Financial Officer

CONSOLIDATED AND SEPARATE STATEMENT OF FINANCIAL POSITION FOR THE YEAR ENDED 31 December 2021

		Gro	ир	Bar	nk
In RON thousands	Note	31.12.2021	31.12.2020 *Restated	31.12.2021	31.12.2020 *Restated
Assets:					
Cash and cash equivalents	19	11,269,108	12,236,808	11,269,028	12,229,614
Financial assets at fair value through profit or loss	20	259,355	555,337	259,355	555,337
Derivatives assets designated as hedging instruments	31	12,249	-	12,249	-
Loans and advances to banks at amortized cost	21	493,611	212,130	493,611	212,130
Loans and advances to customers at amortized cost	22	29,395,410	25,229,315	27,427,573	22,286,540
Net lease receivables	23	3,722,302	3,515,814	-	-
Debt instruments at amortized cost	25	7,950,629	6,148,138	7,950,629	6,148,138
Other financial assets at amortized cost*	30	209,484	138,777	192,123	113,032
Financial assets at fair value through other comprehensive income	24	1,677,415	3,020,373	1,675,069	3,018,027
Investment in subsidiaries	26	-	-	143,116	143,116
Property, plant and equipment	27	194,583	215,505	186,624	205,101
Right of use assets	45	168,672	198,789	162,870	189,896
Intangible assets	28	300,752	245,934	284,598	231,976
Current tax assets		568	858	-	-
Deferred tax assets	29	142,887	119,797	59,683	41,246
Other assets*	30	115,834	130,965	58,971	71,605
Total assets		55,912,859	51,968,540	50,175,499	45,445,758
Liabilities:					
Financial liabilities at fair value through profit or loss	20	32,129	73,017	32,129	73,017
Derivatives liabilities designated as hedging instruments	31	66,812	81,216	66,812	81,216
Deposits from banks	32	666,990	595,076	666,990	595,076
Loans from banks and other financial institutions at amortized cost	33	4,170,873	5,564,667	570,921	778,203
Deposits from customers	35	39,815,528	35,772,365	40,069,143	36,259,081
Debt securities issued	36	2,491,879	1,922,036	1,014,391	470,747
Other financial liabilities at amortized cost	39	500,899	518,044	434,967	453,359
Subordinated liabilities	37	944,183	929,593	835,325	822,466
Lease liabilities	45	168,791	196,836	164,895	192,717
Current tax liabilities		41,468	6,801	35,135	969
Provisions	38	220,124	223,576	216,201	193,874
Other non-financial liabilities	39	248,436	243,364	171,771	164,315
Total liabilities		49,368,112	46,126,591	44,278,680	40,085,040

^{*} The comparative information has been restated as described in note 3

CONSOLIDATED AND SEPARATE STATEMENT OF FINANCIAL POSITION FOR THE YEAR ENDED 31 December 2021

		Gro	ир	Bar	nk
In RON thousands	Note	31.12.2021	31.12.2020 *Restated	31.12.2021	31.12.2020 *Restated
Equity					
Share capital	40	1,177,748	1,177,748	1,177,748	1,177,748
Share premium account	40	621,680	621,680	621,680	621,680
Cash flow hedging reserve		(33,407)	(46,441)	(33,407)	(46,441)
Reserve on financial assets at fair value through other comprehensive income		(10,389)	107,908	(10,389)	107,908
Revaluation reserve on property, plant and equipment		14,122	12,722	14,122	12,722
Other reserves	41	365,616	325,516	365,616	325,516
Retained earnings		4,262,398	3,521,959	3,761,449	3,161,585
Total equity for parent company		6,397,768	5,721,092	5,896,819	5,360,718
Non-controlling interest		146,979	120,857	-	-
Total equity		6,544,747	5,841,949	5,896,819	5,360,718
Total liabilities and equity		55,912,859	51,968,540	50,175,499	45,445,758

^{*} The comparative information has been restated as described in note 3

The consolidated and separate financial statements were approved by the Management Board on February 22, 2022 and were signed on its behalf by:

Mr. Catalin Rasvan Radu Chief Executive Officer Mr. Philipp Gamauf Chief Financial Officer

31.12.2021			Grou	р						
in RON thousands	Share capital	Reserve on financial assets at fair value through other comprehensive income	Cash flow hedging reserve	Revaluation of property, plant and equipment	Other reserves	Share premium	Retained earnings	Total	Non- Controlling Interest	Total
Balance at 31 December 2020	1,177,748	107,908	(46,441)	12,722	325,516	621,680	3,521,959	5,721,092	120,857	5,841,949
Comprehensive income for the year										
Net profit for the year**	-	-	-	-	-	-	779,531	779,531	26,120	805,651
Other comprehensive income net of tax										
Revaluation of property, plant and equipment, net of tax	-	-	-	1,400	-	-	-	1,400	-	1,400
Net change in fair value of financial assets through other comprehensive income, net of tax	-	(118,297)	-	-	-	-	-	(118,297)	-	(118,297)
Net change in cash flow hedging reserve, net of tax	-	-	13,034	-	-	-	-	13,034	-	13,034
Actuarial gains/(losses) on defined benefit liability/pension plans	-	-	-	-	120	-	-	120	-	120
Total other comprehensive income	-	(118,297)	13,034	1,400	120	-	-	(103,743)	-	(103,743)
Total comprehensive income for the year	-	(118,297)	13,034	1,400	120	-	779,531	675,788	26,120	701,908
Transfer to other reserves*	-	-	-	-	39,980	-	(39,980)	-	-	-
Dividends distributed	-	-	-	-	-	-	-	-	(1)	(1)
Other movements	-	-	-	-	-	-	888	888	3	891
Balance at 31 December 2021	1,177,748	(10,389)	(33,407)	14,122	365,616	621,680	4,262,398	6,397,768	146,979	6,544,747

^{*} According to the decision of the General Meeting of Shareholders of 14 April 2021, it was decided to allocate a part of the Bank's net profit for 2020 (403,662 RON thousands) to the reinvested profit reserve amounting to 39,980 RON thousands, exempt from the payment of the profit tax according to art. 22 of Law 227/2015, and to reinvest of the net profit remained undistributed amounting to 363,682 RON thousands:

The consolidated and separate financial statements were approved by the Management Board on February 22, 2022 and were signed on its behalf by:

Mr. Catalin Rasvan Radu Chief Executive Officer Mr. Philipp Gamauf Chief Financial Officer

the

The accompanying notes form an integral part of these consolidated and separate financial statements.

Convenience translation in English of the original Romanian version

^{**} Of the 2021 profit, the Bank will propose to Supervisory Board and General Shareholders' Meeting the distribution in 2022 to the reinvested profit reserve, of an amount of RON 32,452 thousands, exempt from the payment of the profit tax according to art. 22 of Law 227/2015.

31.12.2020			Group)						
in RON thousands	Share capital	Reserve on financial assets at fair value through other comprehensive income	Cash flow hedging reserve	Revaluation of property, plant and equipment	Other reserves	Share premium	Retained earnings	Total	Non- Controlling Interest	Total
Balance at 31 December 2019	1,177,748	20,330	(47,833)	12,682	298,289	621,680	3,050,001	5,132,897	109,894	5,242,791
Comprehensive income for the year										
Net profit for the year**	-	-	-	-	-	-	492,974	492,974	10,959	503,933
Other comprehensive income net of tax										
Revaluation of property, plant and equipment, net of tax	-	-	-	40	-	-	-	40	-	40
Net change in fair value of financial assets through other comprehensive income, net of tax	-	87,578	-	-	-	-	-	87,578	-	87,578
Net change in cash flow hedging reserve, net of tax	-	-	1,392	-	-	-	-	1,392	-	1,392
Actuarial gains/(losses) on defined benefit liability/pension plans	-	-	-	-	(953)	-	-	(953)	-	(953)
Total other comprehensive income	-	87,578	1,392	40	(953)	-	-	88,057	-	88,057
Total comprehensive income for the year	-	87,578	1,392	40	(953)	-	492,974	581,031	10,959	591,990
Transfer to other reserves*	-	-	-	-	28,180	-	(28,180)	-	-	-
Other movements	-	-	-	-	-	-	(33)	(33)	4	(29)
Acquisition of subsidiary consolidated using the pooling of interest method	-	-	-	-	-	-	7,197	7,197	-	7,197
Balance at 31 December 2020	1,177,748	107,908	(46,441)	12,722	325,516	621,680	3,521,959	5,721,092	120,857	5,841,949

^{*} According to the decision of the General Meeting of Shareholders of 8 April 2020, it was decided to allocate a part of the Bank's net profit for 2019 (572,920 RON thousands) to the reinvested profit reserve amounting to 28,180 RON thousands, exempt from the payment of the profit tax according to art. 22 of Law 227/2015, and to reinvest of the net profit remained undistributed amounting to 544,740 RON thousands:

The consolidated and separate financial statements were approved by the Management Board on February 22, 2022 and were signed on its behalf by:

Mr. Catalin Rasvan Radu Chief Executive Officer Mr. Philipp Gamauf Chief Financial Officer

the

The accompanying notes form an integral part of these consolidated and separate financial statements.

Convenience translation in English of the original Romanian version

^{**} Of the 2020 profit, the Bank proposed to Supervisory Board and General Shareholders' Meeting the distribution in 2021 to the reinvested profit reserve, of an amount of RON 39,980 thousands, exempt from the payment of the profit tax according to art. 22 of Law 227/2015, and to reinvest of the net profit remained undistributed amounting to 363,682 RON thousands.

31.12.2021		Bank						
In RON thousands	Share capital	Reserve on financial assets at fair value through other comprehensive income	Cash flow hedging reserve	Revaluation of property, plant and equipment	Other reserves	Share premium	Retained earnings	Total
Balance at 31 December 2020	1,177,748	107,908	(46,441)	12,722	325,516	621,680	3,161,585	5,360,718
Comprehensive income for the year								
Net profit for the year**	-	-	-	-	-	-	639,306	639,306
Other comprehensive income net of tax								
Revaluation of property, plant and equipment, net of tax	-	-	-	1,400	-	-	-	1,400
Net change in fair value of financial assets through other comprehensive income, net of tax	-	(118,297)	-	-	-	-	-	(118,297)
Net change in cash flow hedging reserve, net of tax	-	-	13,034	-	-	-	-	13,034
Actuarial gains/(losses) on defined benefit liability/pension plans	-	-	-	-	120	-	-	120
Total other comprehensive income	-	(118,297)	13,034	1,400	120	-	-	(103,743)
Total comprehensive income for the year	-	(118,297)	13,034	1,400	120	-	639,306	535,563
Transfer to other reserves*	-	-	-	-	39,980	-	(39,980)	-
Other movements	-	-	-	-	-	-	538	538
Balance at 31 December 2021	1,177,748	(10,389)	(33,407)	14,122	365,616	621,680	3,761,449	5,896,819

^{*} According to the decision of the General Meeting of Shareholders of 14 April 2021, it was decided to allocate a part of the Bank's net profit for 2020 (403,662 RON thousands) to the reinvested profit reserve amounting to 39,980 RON thousands, exempt from the payment of the profit tax according to art. 22 of Law 227/2015, and to reinvest of the net profit remained undistributed amounting to 363,682 RON thousands;

The consolidated and separate financial statements were approved by the Management Board on February 22, 2022 and were signed on its behalf by:

Mr. Catalin Rasvan Radu Chief Executive Officer Mr. Philipp Gamauf Chief Financial Officer

The accompanying notes form an integral part of these consolidated and separate financial statements.

Convenience translation in English of the original Romanian version

^{**} Of the 2021 profit, the Bank will propose to Supervisory Board and General Shareholders' Meeting the distribution in 2022 to the reinvested profit reserve, of an amount of RON 32,452 thousands, exempt from the payment of the profit tax according to art. 22 of Law 227/2015.

31.12.2020		Bank						
In RON thousands	Share capital	Reserve on financial assets at fair value through other comprehensive income	Cash flow hedging reserve	Revaluation of property, plant and equipment	Other reserves	Share premium	Retained earnings	Total
Balance at 31 December 2019	1,177,748	20,330	(47,833)	12,682	298,289	621,680	2,786,154	4,869,050
Comprehensive income for the year								
Net profit for the year**	-	-	-	-	-	-	403,662	403,662
Other comprehensive income net of tax								
Revaluation of property, plant and equipment, net of tax	-	-	-	40	-	-	-	40
Net change in fair value of financial assets through other comprehensive income, net of tax	-	87,578	-	-	-	-	-	87,578
Net change in cash flow hedging reserve, net of tax	-	-	1,392	-	-	-	-	1,392
Actuarial gains/(losses) on defined benefit liability/pension plans	-	-	-	-	(953)	-	-	(953)
Total other comprehensive income	-	87,578	1,392	40	(953)	-	-	88,057
Total comprehensive income for the year	-	87,578	1,392	40	(953)	-	403,662	491,719
Transfer to other reserves*	-	-	-	-	28,180	-	(28,180)	-
Other movements	-	-	-		-	-	(51)	(51)
Balance at 31 December 2020	1,177,748	107,908	(46,441)	12,722	325,516	621,680	3,161,585	5,360,718

^{*} According to the decision of the General Meeting of Shareholders of 8 April 2020, it was decided to allocate a part of the Bank's net profit for 2019 (572,920 RON thousands) to the reinvested profit reserve amounting to 28,180 RON thousands, exempt from the payment of the profit tax according to art. 22 of Law 227/2015, and to reinvest of the net profit remained undistributed amounting to 544,740 RON thousands;

The consolidated and separate financial statements were approved by the Management Board on February 22, 2022 and were signed on its behalf by:

Mr. Catalin Rasvan Radu Chief Executive Officer Mr. Philipp Gamauf Chief Financial Officer

^{**} Of the 2020 profit, the Bank proposed to Supervisory Board and General Shareholders' Meeting the distribution in 2021 to the reinvested profit reserve, of an amount of RON 39,980 thousands, exempt from the payment of the profit tax according to art. 22 of Law 227/2015, and to reinvest of the net profit remained undistributed amounting to 363,682 RON thousands.

CONSOLIDATED AND SEPARATE STATEMENT OF CASH FLOW FOR THE YEAR ENDED 31 December 2021

		Gro	qu	Bar	nk
In RON thousands	Note	31.12.2021	31.12.2020	31.12.2021	31.12.2020
Profit for the year before tax	18	952,815	674,668	754,251	545,272
Adjustments for non-cash items:					
Depreciation and amortization of property, plant and equipment and of intangible assets	12	159,333	150,705	146,609	138,350
Net impairment losses on financial assets		271,479	589,416	203,562	422,702
Fair value gain/(loss) on derivatives and other financial assets held for trading		1,797	(10,990)	1,797	(10,990)
Other items for which the cash effects are investing or financing		101,433	109,922	17,775	15,082
Other non–cash items		237,731	(165,262)	237,635	(245,346)
Operating profit before changes in operating assets and liabilities		1,724,588	1,348,459	1,361,629	865,070
Change in operating assets:					
Decrease in financial assets at fair value through profit and loss/other comprehensive income		1,425,862	5,349,788	1,425,862	5,349,788
Acquisition of debt instruments at amortized cost		(1,767,886)	(6,036,170)	(1,767,886)	(6,036,170)
(Increase)/Decrease in loans and advances to banks		(276,750)	357,915	(280,887)	358,329
(Increase)/Decrease in loans and advances to customers		(4,427,580)	318,117	(5,347,061)	(112,123)
Increase in lease investments		(246,588)	(270,099)	-	-
(Increase)/Decrease in other assets		(66,513)	43,459	(76,810)	(26,004)
Change in operating liabilities:					
Increase/(Decrease) in deposits from banks		71,938	(1,071,026)	71,938	(1,071,026)
Increase in deposits from customers		3,678,686	1,764,033	3,445,611	1,482,935
(Decrease)/Increase in other liabilities		(905,442)	129,038	(25,085)	108,838
Income tax paid		(115,570)	(168,279)	(79,516)	(135,390)
Net cash (used in)/ from operating activities		(905,255)	1,765,235	(1,272,205)	784,247
Investing activities					
Proceeds on disposal of property, plant and equipment		-	311	-	-
Acquisition of property, plant and equipment and intangible assets		(127,820)	(149,257)	(120,730)	(141,175)
Loss from sale of equity investments		(724)	-	-	-
Dividends received		2,301	2,462	2,301	2,462
Net cash used in investing activities		(126,243)	(146,484)	(118,429)	(138,713)

CONSOLIDATED AND SEPARATE STATEMENT OF CASH FLOW FOR THE YEAR ENDED 31 December 2021

		Group		Bar	nk
In RON thousands	Note	31.12.2021	31.12.2020	31.12.2021	31.12.2020
Financing activities					
Dividends paid		(229)	(490)	(229)	(490)
Proceeds from bonds issued		544,401	-	544,401	-
Payments of bonds issued		(8,279)	(154,146)	-	(146,000)
Repayments of loans from financial institutions		(2,428,303)	(2,507,888)	(216,317)	(245,879)
Drawdowns from loans from financial institutions		1,855,938	1,522,235	-	217,775
Repayment of the lease liabilities	45	(64,523)	(57,442)	(62,429)	(57,000)
Net cash (used in)/from financing activities		(100,995)	(1,197,731)	265,426	(231,594)
Net (decrease)/increase in cash and cash equivalents		(1,132,493)	421,020	(1,125,208)	413,940
Cash and cash equivalents at 1 January - gross value		12,242,063	11,698,460	12,234,872	11,698,363
Effect of foreign exchange rate changes		160,936	122,583	160,761	122,569
Cash and cash equivalents at 31 December - gross value	19	11,270,506	12,242,063	11,270,425	12,234,872
Impairment allowance		(1,398)	(5,255)	(1,397)	(5,258)
Cash and cash equivalents at 31 December -net value	19	11,269,108	12,236,808	11,269,028	12,229,614

		Group		Bank	
In RON thousands	Note	31.12.2021	31.12.2020	31.12.2021	31.12.2020
Cash flow from operating activities include:					
Interest received		1,661,460	1,759,448	1,273,694	1,274,465
Interest paid		(306,797)	(451,235)	(200,734)	(314,748)

The consolidated and separate financial statements were approved by the Management Board on February 22, 2022 and were signed on its behalf by:

Mr. Catalin Rasvan Radu Chief Executive Officer Mr. Philipp Gamauf Chief Financial Officer

1. REPORTING ENTITY

The UniCredit Group (the "Group") consists of UniCredit Bank S.A. (the "Bank") as mother company and its subsidiaries, UniCredit Consumer Financing IFN S.A. ("UCFIN"), UniCredit Leasing Corporation IFN S.A ("UCLC"), Debo Leasing S.R.L. ("DEBO") and UniCredit Insurance Broker S.R.L. ("UCIB"). These consolidated financial statements comprise the Bank and its subsidiaries.

UniCredit Bank S.A. (the "Bank"), having its current registered office at 1F, Expozitiei Boulevard, District 1, Bucharest, Romania was established as a Romanian commercial bank on 1 June 2007 upon the merger by acquisition of the former UniCredit Romania S.A. (the absorbed bank) by Banca Comerciala HVB Tiriac S.A. (the absorbing bank) and is licensed by the National Bank of Romania to conduct banking activities.

The Bank provides retail and commercial banking services in Romanian Lei ("RON") and foreign currency for private individuals and companies. These include: accounts opening, domestic and international payments, foreign exchange transactions, working capital finance, medium and long term credit facilities, retail loans, bank guarantees, letter of credits and documentary collections.

UniCredit Bank S.A. is directly controlled by UniCredit SpA (Italy), with registered office in Milano, Piazza Gae Aulenti. 3.

The Group is exercising direct and indirect control over the following subsidiaries:

- UniCredit Consumer Financing IFN S.A. ("UCFIN"), having its current registered office at 23-25 Ghetarilor Street, 1st and 3rd floor, District 1, Bucharest, Romania, provides consumer finance loans to individual clients. The Bank has a shareholding of 50.10% in UCFIN since January 2013.
- UniCredit Leasing Corporation IFN ("UCLC"), having its headquarters in Ghetarilor Street no. 23-25, 1st, 2nd and 4th floors, Sector 1, Bucharest, Romania, provides financial leasing services to corporate clients and individuals. UCLC, the former associate, has become the Bank's subsidiary since April 2014 when the Bank gained indirect control of 99.95% (direct control: 99.90%). The Bank's indirect controlling interest as of 31 December 2021 is 99.98% (direct control: 99.96%) as a result of the merger by absorption of UniCredit Leasing Romania SA ("UCLRO") by UCLC finalized in June 2015, the date at which UCLRO was absorbed by UCLC.
- Debo Leasing S.R.L. ("DEBO"), is a real estate finance lease entity and became a subsidiary of the Bank beginning with April 2014. The Bank has an indirect controlling interest of 99.97% through UCLC. Debo Leasing S.R.L. is the new name of Debo Leasing IFN S.A. beginning with October 2018, when the company was erased from the General Register of Financial Non-banking Institutions. Considering that Debo's portfolio contracts expired in May 2021, the company was liquidated during December 2021.
- UniCredit Insurance Broker S.R.L. ("UCIB"), having its current registered office in 23-25 Ghetarilor Street, 2nd floor, 1st district, Bucharest, Romania, intermediates insurance policies related to leasing activities to legal entities and individuals, and became a subsidiary of the Bank beginning with 31 December 2020. The Bank has an indirect controlling interest of 99.98% through UCLC which owns 100% UCIB.

As at 31 December 2021 the Group carried out its activity in Romania through its Head Office located in Bucharest and through its network, having 147 branches (31 December 2020: 148) in Bucharest and in the country.

2. BASIS OF PREPARATION

a. Statement of compliance

The separate financial statements of the Bank and the consolidated financial statements of the UniCredit Group have been prepared in accordance with International Financial Reporting Standards ("IFRS") as endorsed by the European Union and with provisions of Order 27/2010 issued by National Bank of Romania for approval of accounting regulations in accordance with International Financial Reporting Standards as endorsed by European Union, with subsequent amendments.

b. Basis of measurement

The consolidated and separate financial statements have been prepared as follows:

Items	Measurement basis	
Financial instruments at fair value through profit or loss	Fair value	
Loans and advances to customers	Amortized cost	
Financial assets (debt instruments) at amortized cost	Amortized cost	
Financial assets at fair value through other comprehensive income	Fair value	
Lands and buildings	Fair value	
Investment property	Fair value	
Other fixed assets and intangible assets	Cost	
Derivatives designated as hedging instruments	Fair value	

c. Functional and presentation currency

The consolidated and separate financial statements are presented in Romanian Lei ("RON"), which is the functional and presentation currency. All values are rounded to the nearest RON thousands, except when otherwise indicated. The tables in these consolidated and separate financial statements may contain rounding differences.

d. Use of estimates and judgements

The preparation of the consolidated and separate financial statements requires management to make judgements, estimates and assumptions that affect the application of policies and reported amounts of assets and liabilities, income and expenses. Actual results may differ from these estimates.

The estimates and underlying assumptions are reviewed on an ongoing basis. Revisions to accounting estimates are recognized in the period in which the estimate is revised if the revision affects only that period or in the period of the revision and future periods if the revision affects both current and future periods.

In particular, information about significant areas of estimation uncertainty and critical judgments made by management in applying accounting policies that have the most significant effect on the amount recognized in the consolidated and separate financial statements are described in notes 4 and 5.

e. Foreign currency

Transactions in foreign currencies are translated at the foreign exchange rate ruling at the date of the transaction.

Monetary assets and liabilities denominated in foreign currencies at the end of reporting period are translated to RON at the foreign exchange rate ruling at that date. Foreign exchange differences arising on translation are recognized in the income statement.

Non-monetary assets and liabilities that are measured in terms of historical cost in a foreign currency are translated using the exchange rate at the date of the transaction.

Non-monetary assets and liabilities denominated in foreign currencies that are stated at fair value are translated to RON at foreign exchange rates ruling at the dates when the fair value was determined.

The exchange rates of major foreign currencies were:

Currencies	31 December 2021	31 December 2020	Variation
Euro (EUR)	1: RON 4.9481	1: RON 4.8694	1.62%
Dollar USA (USD)	1: RON 4.3707	1: RON 3.9660	10.20%

2. BASIS OF PREPARATION (continued)

f. Accounting for the effect of hyperinflation

Romania has previously experienced relatively high levels of inflation and was considered to be hyperinflationary as defined by IAS 29 "Financial Reporting in Hyperinflationary Economies" ("IAS 29"). IAS 29 requires that the financial statements prepared in the currency of a hyperinflationary economy to be restated in terms of the measuring unit current at the end of reporting period (i.e. non-monetary items are restated using a general price index from the date of acquisition or contribution). As the characteristics of the economic environment of Romania indicate that hyperinflation has ceased, effective from 1 January 2004, the Group no longer applies the provisions of IAS 29.

Accordingly, the amounts expressed in the measuring unit current at 31 December 2003 are treated as the basis for the carrying amounts in these consolidated and separate financial statements.

q. Basis of consolidation

Subsidiaries

Subsidiaries are entities controlled by the Group. The Group controls an investee if and only if the investor has all of the following elements:

- power over the investee, the investor has existing rights that give it the ability to direct the relevant activities (the activities that significantly affect the investee's returns);
- exposure, or rights, to variable returns from its involvement with the investee;
- the ability to use its power over the investee to affect the amount of the investor's returns.

In assessing control, potential voting rights that presently are exercisable or convertible are taken into account.

The financial statements of subsidiaries are included in the consolidated and separate financial statements from the date that control commences until the date that control ceases.

As of 31 December 2021 The Group consists of the Bank and its subsidiaries UCFIN, UCLC, DEBO and UCIB.

As of 31 December 2020 The Group consists of the Bank and its subsidiaries UCFIN, UCLC, DEBO and UCIB.

The Group decided to measure non-controlling interest at its proportionate share of the recognised amount of the identifiable net assets at the acquisition date.

The financial statements of "DEBO" – the subsidiary of the Bank liquidated in 2021 – are consolidated according with IFRS 3.B1 exemption in respect of business combinations of entities under common control, using the pooling of interest method:

- for Financial Position statement: the carrying amount of assets and liabilities of DEBO are included in the consolidated balance sheet based on the individual Financial Statements prepared for 31 December 2020 but are not included in the consolidated balance sheet prepared for 31 December 2021;
- for Comprehensive Income and Cash Flow statements: revenues and expenses, respectively cash inflows and outflows of DEBO are consolidated both for 2020 and 2021 year.

Transactions eliminated on consolidation

Intra-group balances and transactions, and any unrealized gains arising from intra-group transactions have been eliminated in preparing the interim condensed consolidated financial statements. Unrealized gains arising from transactions with associates are eliminated to the extent of the Group's interest in the enterprise. Unrealized gains arising from transactions with associates are eliminated against the investment in the associate. Unrealized losses are eliminated in the same way as unrealized gains, but only to the extent that there is no evidence of impairment.

3. SIGNIFICANT ACCOUNTING POLICIES

The accounting policies described below have been applied consistently over the periods presented in these consolidated and separate financial statements and have been consistently applied within the Group.

The Group reclassified certain amounts after publishing the consolidated and separate financial statements as at 31 December 2020 in order to ensure the comparability of the data and information with the current year presentation, as presented below.

The amount of 4,663 thousands RON for the Group/Bank representing other receivables upon the state budget was reclassified from the Statement of financial position sheet item "Other financial assets at amortized cost" to the Statement of financial position sheet item "Other assets".

a. Financial instruments - initial recognition and initial measurement

Purchases or sales of financial assets that require delivery of assets within the time frame generally established by regulation or convention in the marketplace are recognized on the settlement date, i.e. the date on which the agreement is settled by delivery of assets that are subject of the agreement.

Any change in the fair value of the asset to be received during the period between the trade date and the settlement date is not recognized for assets carried at cost or amortized cost (other than impairment losses). For assets carried at fair value, however, the change in fair value shall be recognized in profit or loss or in other comprehensive income, as appropriate.

Derivatives are recognized on trade date basis, i.e. the date that the Group commits to purchase or sell the asset.

A financial asset or a financial liability is measured initially at fair value plus transaction costs that are directly attributable to its acquisition/issue (for an item which is not at fair value through profit or loss).

b. Financial instruments - Classification

Business model analysis was performed by mapping the areas of activity of the Group and the allocation of each particular business model. In this respect, the business fields that make up the Group's portfolio have been attributed business models "held to collect" or "held to collect and sell", depending on the ownership intentions and way of managing the portfolios.

The business areas that compose the Group's trading portfolio have been assigned an "other" business model in order to reflect trading intentions.

For the purposes of classifying financial instruments in the new categories envisaged by IFRS9, the business model analysis must be complemented by an analysis of contractual flows ("SPPI Test").

In this regard, the Group has developed systems and processes to analyse the portfolio of debt securities and loans in place and assess whether the characteristics of contractual cash flows allow for measurement at amortized cost ("held-to-collect" portfolio) or at fair value with effect on comprehensive income ("held-to-collect and sell" portfolio). The analysis in question was carried out both by contract and by defining specific clusters based on the characteristics of the transactions and using a specific internally developed tool ("SPPI Tool") to analyse the contract features with respect to IFRS 9 requirements.

In application of the rules, the Group's financial assets and liabilities have been classified as follows:

Financial assets

At inception date, a financial asset is classified in one of the following categories:

- at fair value through profit or loss held for trading (see note 3.b1.i);
- designated at fair value through profit or loss (see note 3.b1.iii);
- at fair value through Other Comprehensive Income (see note 3.b3);
- at amortised cost (see note 3.b2).

Financial liabilities

At inception date, a financial liability is classified in one of the following categories:

- measured at amortised cost (see note 3.b2);
- at fair value through profit or loss held for trading (see note 3.b1.ii);
- designated at fair value through profit and loss (see note 3.b1.iii).

3. SIGNIFICANT ACCOUNTING POLICIES (continued)

b. Financial instruments - Classification (continued)

b1. Financial assets and financial liabilities at fair value through profit and loss account

(i) Financial assets held for trading

A financial asset is classified as held for trading if it is:

- acquired or incurred principally for the purpose of selling or repurchasing it in the short term;
- part of a portfolio of identified financial instruments that are managed together and for which there is evidence of a recent actual pattern of short-term profit-taking;
- a derivative contract not designated under hedge accounting, including derivatives with positive fair value embedded in financial liabilities other than those valued at fair value with recognition of income effects through profit or loss.

As other financial instruments, on initial recognition, at settlement date, a held-for-trading financial asset is measured at its fair value, usually equal to the amount paid, excluding transaction costs and revenue, which are recognized in profit and loss although directly attributable to the financial assets. Trading book derivatives are recognized at trade date. After initial recognition these financial assets are measured at their fair value through profit or loss.

A derivative is a financial instrument or other contract that has all three of the following characteristics:

- its value changes in response to the change in a specified interest rate, financial instrument price, commodity price, foreign exchange rate, index of prices or rates, credit rating or credit index, or other variable (usually called the 'underlying') provided that in case of non-financial variable, this is not specific of one of the parties to the contract:
- it requires no initial net investment or an initial net investment that is smaller than would be required for other types of contracts that would be expected to have a similar response to changes in market factors;
- it is settled at a future date.

An embedded derivative is a component of a hybrid (combined) instrument that also includes a non-derivative host contract, with the effect that some of the cash flows of the combined instrument vary in a way similar to a stand-alone derivative. When a hybrid contract contains a host that is a financial liability or a contract that is not in the scope of IFRS 9, the hybrid contract is assessed to determine whether the embedded derivative(s) is (are) required to be separated from the host contract (bifurcated) in accordance with IFRS 9. Embedded derivatives in such a hybrid contract are separated if: the economic characteristics and risks of the embedded derivative are not closely related to those of the host, a separate instrument with the same terms as the embedded derivative would meet the definition of a derivative; and, the hybrid contract is not measured at fair value through profit or loss.

An embedded derivative is separated from financial liabilities other than those measured at fair value through profit or loss and from non-financial instruments, and is recognized as a derivative, if:

- the economic characteristics and risks of the embedded derivative are not closely related to those of the host contract;
- a separate instrument with the same terms as the embedded derivative would meet the definition of a derivative; and
- the hybrid (combined) instrument is not measured entirely at fair value through profit or loss.

When an embedded derivative is separated, the host contract is accounted for according to its accounting classification.

3. SIGNIFICANT ACCOUNTING POLICIES (continued)

b. Financial instruments - Classification (continued)

b1. Financial assets and financial liabilities at fair value through profit and loss account (continued)

(ii) Financial liabilities held for trading

Financial liabilities held for trading include:

- derivatives that are not designated as hedging instruments;
- obligations to deliver financial assets borrowed by a short seller (i.e. an entity that sells financial assets it does not yet own);
- financial liabilities issued with an intention to repurchase them in the short term;
- financial liabilities that are part of a portfolio of financial instruments considered as a unit and for which there is evidence of a recent pattern of trading.

Financial liabilities held for trading, including derivatives, are measured at fair value on initial recognition and during the life of the transaction.

The Group has trading instruments at 31 December 2021 and 31 December 2020: held for trading financial instruments, derivative assets and derivative liabilities incurred in transactions with customers and economically covered with back - to - back transactions within UniCredit SpA Group.

(iii) Financial assets and financial liabilities designated at fair value through profit and loss account

A non-derivative financial asset can be designated at fair value through profit and loss account if the designation avoids accounting mismatches that arise from measuring assets and associated liabilities according to different measurement criteria.

Financial liabilities, like financial assets, may also be designated, according to IFRS 9, on initial recognition as measured at fair value through profit and loss account, provided that:

- this designation eliminates or considerably reduces an accounting or measurement inconsistency that would arise from the application of different methods of measurement to assets and liabilities and related gains or losses; or
- a group of financial assets, financial liabilities or both are managed and measured at fair value under risk management or investment strategy which is internally documented with the entity's key management personnel.

This category may also include financial liabilities represented by hybrid (combined) instruments containing embedded derivatives that otherwise should have been separated from the host contract. Financial assets and liabilities presented in this category are measured at fair value at initial recognition and for the life of the transaction.

The Group designates financial assets and liabilities at fair value through profit and loss when either:

- the assets and liabilities are managed, evaluated and reported internally on a fair value basis;
- the designation eliminates or significantly reduces an accounting mismatch which would otherwise arise; or
- the asset or liability contains an embedded derivative that significantly modifies the cash flows that would otherwise be required under the contract.

As of 31 December 2021 and 31 December 2020, the Group did not designate any assets or liabilities at fair value through profit and loss.

3. SIGNIFICANT ACCOUNTING POLICIES (continued)

b. Financial instruments - Classification (continued)

b1. Financial assets and financial liabilities at fair value through profit and loss account (continued)

(iv) Other financial assets mandatorily at fair value

A financial asset is classified as financial asset mandatorily at fair value if it does not meet the conditions, in terms of business model or cash flow characteristics, for being measured at amortized cost or at fair value through other comprehensive income.

The following type of assets can be classified in this portfolio:

- debt instruments, securities and loans for which the business model is neither held to collect nor held to collect and sell but which are not part of the trading portfolio;
- debt instruments, securities and loans with cash flows that are not solely payment of principal and interest;
- units in investment funds;
- equity instruments for which the Group does not apply the option granted by the standard of valuing these instruments at fair value through other comprehensive income.

The Group classified as financial assets mandatorily at fair value through profit and loss account (FVTPL) the portfolio of VISA Inc Serias A and Series C preferred shares. The fair value is estimated using the methodology provided by the parent company UniCredit SpA and is based on the closing price of VISA Inc. common shares quoted on New York Stock Exchange. VISA Inc shares class *C were classified as "Debt Instruments – Financial assets at fair value through profit and loss"*. Please see note 3.0 and note 20 for presentation and additional details.

b2. Financial assets and financial liabilities at amortized cost

A financial asset is classified within the financial assets measured at amortized cost if:

- its business model is held to collect; and
- its cash flows are solely the payment of principal and interest.

These items also include the net value of finance lease contracts for assets under construction or to be leased, provided that such contracts have the characteristics of contracts involving the transfer of risk.

Financial assets at amortised cost include loans and receivables with customers and banks, lease receivables and other financial assets such as sundry debtors, amounts in transit from customers and amounts in transit from banks.

On initial recognition, at settlement date, financial assets at amortized cost are measured at fair value, which is usually equal to the consideration paid, plus transaction costs and income directly attributable to the instrument.

After initial recognition at fair value, these assets are measured at amortized cost which requires the recognition of interest on an accrual basis by using the effective interest rate method over the duration of the loan.

Financial liabilities measured at amortized cost comprise financial instruments (other than liabilities held for trading or those designated at fair value) representing the various forms of third-party funding and other financial liabilities i.e. amounts in transit from customers and from other banks and amounts to be paid to suppliers.

These financial liabilities are recognized at settlement date initially at fair value, which is normally the consideration received less transaction costs directly attributable to the financial liability. Subsequently these instruments are measured at amortized cost using the effective interest method.

Hybrid debt instruments relating to equity instruments, foreign exchange, credit instruments or indexes, are treated as structured instruments. The embedded derivative is separated from the host contract and recognized as a derivative, if separation requirements are met, and recognized at fair value. The embedded derivative is recognized at its fair value, classified as financial assets or liabilities held for trading and subsequently measured at fair value through profit or loss.

3. SIGNIFICANT ACCOUNTING POLICIES (continued)

b. Financial instruments - Classification (continued)

b2. Financial assets and financial liabilities at amortized cost (continued)

The difference between the total amount received and the initial fair value of the embedded derivative is attributed to the host contract.

Securities in issue are recognized net of repurchased amounts; the difference between the carrying value of the liability and the amount paid to buy it in is recognized into profit and loss. Subsequent disposal by the issuer is considered as a new issue which doesn't produce gains or losses.

The Bank holds business model of "held to collect" (HTC), being dedicated for fixed income portfolio. The holdings pertain to the Replicating Portfolio, as the respective financial assets are associated to a particular product (Free funds and Non-maturing deposits) and the intention of the Bank is to hold those financial assets until maturity, designating them for the purpose of stabilizing the net interest income of the Bank in a multiyear horizon.

The accounting for the HTC fixed income portfolio is done in accordance with IFRS 9, being measured at amortized cost.

With reference to sales, these are usually not compatible with a business model "held to collect" because it would put in doubt the actual intention of the entity to held the instruments to collect interests and principal cash flows. As a result, there is a presumption that debt instruments classified as HTC are held until maturity or repayment. However, the following kind of sales do not jeopardize the business model held to collect:

- sales that do not determine the accounting derecognition of the financial assets such as in repo contracts;
- sales that occur as a result of a deterioration in credit standing of the financial assets;
- sales that are not significant in value (regardless of the frequency);
- sales that are made close to the maturity of the respective T-Bill;
- sales that are infrequent.

b3. Financial assets at fair value through comprehensive income

A financial asset is classified as at fair value through comprehensive income if:

- its business model is held to collect and sell;
- its cash flows are solely the payment of principal and interest.

This category also includes equity instruments for which the Group applies the option granted by the standard of valuing the instruments at fair value through other comprehensive income.

On initial recognition, at settlement date, a financial asset is measured at fair value, which is usually equal to the amount paid, plus transaction costs and revenues directly attributable to the instrument.

After initial recognition, the interests accrued on interest-bearing instruments are recorded in the income statement at amortized cost using effective interest rate method.

The gains and losses arising from changes in fair value are recognized in the Statement of comprehensive income and shown under Revaluation reserves in shareholders' equity.

Impairment losses are recorded in the income statement with counterparty in the statement of comprehensive income and shown under Revaluation reserves in shareholders' equity.

In the event of disposal, the accumulated profits and losses are recorded in the income statement.

With respect to equity instruments, earnings and losses arising from changes in fair value are recognized in the statement of comprehensive income and are presented in the revaluation reserves in equity. In the case of disposal, the accumulated profits and losses are recorded in other reserves in shareholders' equity.

In accordance with the provisions of IFRS9, no impairment losses on equity instruments are recognized in the income statement.

3. SIGNIFICANT ACCOUNTING POLICIES (continued)

c. Financial assets and liabilities – modification and de-recognition

Renegotiations of financial instruments which cause a change in contractual conditions are accounted for depending on the significance of the contractual change itself.

When renegotiations are not considered significant the gross exposure is re-determined through the calculation of the present value of cash flows following the renegotiation at the original effective interest rate. The difference between the gross exposure before and after renegotiation, adjusted to consider changes in the related loan loss provision, is recognized in P&L as modification gain or loss.

Conversely, renegotiations achieved both by amending the original contract or by closing the old one and opening a new one, are considered significant when there is a substantial modification of the terms of the instrument. A substantial modification may be indicated by several factors, including: a change in the currency, the modified terms are no longer solely payment of principal and interest, replacement of the original debtor with a new debtor, or present value of the new cash flows discounted at the original effective interest rate differs from the present value of the original cash flows by more than 10%.

The Group derecognises a financial asset when the contractual rights to the cash flows from the financial asset expire, or it transfers the rights to receive the contractual cash flows on the financial asset in a transaction in which substantially all the risks and rewards of ownership of the financial asset are transferred. Any interest in transferred financial assets that is created or retained by the Group is recognised as a separate asset or liability.

The Group derecognises a financial liability when its contractual obligations are discharged or cancelled or expired.

The Group enters into transactions whereby it transfers assets recognised on its statement of financial position but retains either all risks or rewards of the transferred assets or a portion of them. If all or substantially all risks and rewards are retained, then the transferred assets are not derecognised from the balance sheet.

Asset transfers with the retention of all or most significant risks and benefits are, for example, securities lending or sale transactions with a redemption clause.

The Group entered into several transactions with UniCredit SpA and other entities within UniCredit Group SpA whereby:

- either UniCredit SpA directly financed some corporate customers, while the Group undertook the role of agent or security agent and payment agent; or
- the Group transferred to UniCredit SpA by means of novation agreements the outstanding amount of certain loans already granted to Romanian corporate customers and also undertook the role of security agent and payment agent.

For most contracts concluded with UniCredit SpA, there is a risk participation agreement by which the Group is obliged to indemnify UniCredit SpA against costs, loss or liability suffered by UniCredit SpA in connection with the relevant contracts to the extent of an agreed percentage of the relevant amounts and up to a limit agreed on a case by case basis.

Loans financed by UniCredit SpA are not recognized in the Group's financial statements (see Note 42 – "COMMITMENTS AND CONTINGENCIES") because the Group has transferred the right to receive cash from these loans, has not retained substantially all the risks and rewards of ownership, and has relinquished control of the asset

The direct decrease of loans value (write-off) represents the operation of diminishing directly the gross loan value fully covered by impairment allowances and their transfer in the off-balance sheet accounts, where they are monitored until recovered. At the time of depletion, the legal actions for recovery of receivables, the off-balance sheet is removed.

When on initial recognition an exposure, presented in "Financial assets at fair value through comprehensive income" or "Financial assets at amortized cost", is non-performing, it is qualified as "Purchased Originated Credit Impaired- POCI".

3. SIGNIFICANT ACCOUNTING POLICIES (continued)

d. Purchased or Originated Credit Impaired - POCI

The amortized cost and the interest income generated by these assets are calculated by considering, in the estimate of future cash flows, the expected credit losses over the entire residual duration of the asset.

This expected loss of credit is subject to a periodic review, resulting in recognition of impairment or write backs.

Purchased Originated Credit Impaired assets are conventionally classified on initial recognition in Stage 3.

If, as a result of an improvement in the creditworthiness of the counterparty, the assets become "performing" they are classified under Stage 2.

These assets are never classified under Stage 1 because the expected credit loss is always calculated considering a time horizon equal to their residual duration.

Besides impaired assets acquired, the Group identified as POCI those credit exposures that arise from restructuring impaired exposures that led to the provision of new funding as significant either in absolute terms or in relative terms compared to the original exposure.

e. Amortised cost measurement

The amortised cost of a financial asset or liability is the amount at which the financial asset or liability is measured at initial recognition, minus principal repayments, plus or minus the cumulative amortisation using the effective interest method of any difference between the initial amount recognised and the maturity amount, minus any reduction for impairment.

f. Fair value measurement

Fair value is the price that would be received to sell an asset or paid to transfer a liability in an orderly transaction between market participants at the measurement date in the principal or, in its absence the most advantageous market to which the Group has access at that date. The fair value of a liability reflects its non-performance risk.

When available, the Group measures the fair value of an instrument using the quoted price in an active market for that instrument. A market is regarded as active if transactions for the asset or liability take place with sufficient frequency and volume to provide pricing information on an ongoing basis.

If a market for a financial instrument is not active, the Group establishes fair value using a valuation technique. Valuation techniques include using recent arm's length transactions between knowledgeable, willing parties (if available), reference to the current fair value of other instruments that are substantially the same, discounted cash flow analyses and option pricing models.

The chosen valuation method should consider as much as possible the available market information, rely less on the Group's estimates, include all factors that market participants take into account in pricing and be in in line with the accepted economic methodologies used to determine the prices of financial instruments.

The data on which valuation techniques are based should reasonably reflect market expectations and assess the intrinsic risk-benefit factors of the rated financial instrument.

The best evidence of fair value of financial instruments at initial recognition is the transaction price, i.e. the fair value of the consideration given or received, unless the fair value of the instrument is evidenced by comparison with other observable current market transactions in the same instrument or based on a valuation technique whose variables include only observable data from the market.

The fair value of a demand deposit is not less than the amount payable on demand, discounted from the first date on which the amount could be required to be paid.

When the fair value cannot be reliably estimated, unquoted equity instruments that do not have a quoted market price in an active market are measured at cost and periodically tested for impairment.

3. SIGNIFICANT ACCOUNTING POLICIES (continued)

g. Identification and measurement of impairment

(i) General topics

Loans and debt securities classified as financial assets at amortized cost, financial assets at fair value through comprehensive income (with the exception of equity instruments) and relevant off-balance sheet exposures are tested for impairment as required by IFRS9.

In this regard, these instruments are classified in stage 1, stage 2 or stage 3 according to their absolute or relative credit quality with respect to initial disbursement. Specifically:

- stage 1: includes (i) newly issued or acquired credit exposures, (ii) exposures for which credit risk has not significantly deteriorated since initial recognition, (iii) exposures having low credit risk (low credit risk exemption);
- stage 2: includes credit exposures that, although performing, have seen their credit risk significantly deteriorating since initial recognition;
- stage 3: includes impaired credit exposures.

For exposures in stage 1, impairment is equal to the expected loss calculated over a time horizon of up to one year. For exposures in stages 2 or 3, impairment is equal to the expected loss calculated over a time period corresponding to the entire duration of the exposure.

In order to meet the requirements of the standard, the Group has developed specific models to calculate expected loss based on PD, LGD and EAD parameters, used for regulatory purposes and adjusted in order to ensure consistency with the accounting regulations. In this context "forward looking" information was included through the elaboration of specific scenarios.

The Stage Allocation model is a key aspect of the new accounting model required to calculate expected credit losses. The Stage Allocation model is based on a combination of relative and absolute elements. The main elements are:

- comparison, for each transaction, between PD as measured at the time of origination and PD as at the reporting date, both calculated according to internal models, through thresholds set in such a way as to consider all key variables of each transaction that can affect the Group's expectation of PD changes over time (e.g. age, maturity, PD level at the time of origination). In 2021, the transfer logic model was refined for local portfolios (Corporate, SME and Private Individuals) bringing a lifetime perspective with regard to risk of default and replaces the methodological approach that had a 1-year perspective, in order to better capture into stage allocation the significant increase in credit risk. Thus implementation did not have a significant impact on the loss allowances;
- absolute elements such as the law requirements (e.g. 30 days past-due);
- additional internal evidence (e.g. Forborne classification);
- a 3 months probation period meaning the exposures can return to Stage 1 only after 3 months have passed from the moment when the conditions of Stage 2 allocation are not fulfilled anymore.

Regarding debt securities, the Group choose the application of the low credit risk exemption on investment grade securities in full compliance with IFRS 9 accounting standard.

Allowances for impairment of loans and receivables are based on the present value of expected cash flows of principal and interest. In determining the present value of future cash flows, the basic requirement is the identification of estimated collections, the timing of payments and the discount rate used.

The amount of the loss on impaired exposures classified as non-performing loans and unlikely to pay, according to the categories specified below, is the difference between the carrying amount and the present value of estimated cash flows discounted at the original interest rate of the financial asset.

3. SIGNIFICANT ACCOUNTING POLICIES (continued)

g. Identification and measurement of impairment (continued)

(i) General topics (continued)

For all fixed rate positions, the interest rate thus determined is kept constant in subsequent financial years, while for floating rate positions the interest rate is updated according to contractual terms.

If the original interest rate cannot be found, or if finding it would be excessively burdensome, the rate that best approximates it is applied, also recurring to "practical expedients" that do not alter the substance and ensure consistency with the international accounting standards.

The time horizon for recovery is estimated based on business plans or forecasts based on historical recovery experience observed for similar classes of loans, considering the customer segment, the type of loan, the type of security and any other factors considered relevant.

Also, the impairment on impaired exposures was calculated as required by IFRS 9 to include (i) the adjustments necessary to arrive at the calculation of a point-in-time and forward-looking loss; and (ii) multiple scenarios applicable to this type of exposure.

(ii) Parameters and risk definitions used for calculating value adjustments

As mentioned in the previous paragraph, the Group has developed specific models for calculating the expected loss; such models are based on the parameters of PD, LGD and EAD and on the effective interest rate. In particular:

- the PD (Probability of Default), represents the probability of occurrence of an event of default of the credit exposure, in a defined time lag (i.e. 1 year);
- the LGD (Loss Given Default), represents the percentage of the estimated loss, and thus the expected rate of recovery, at the date of occurrence of the default event of the credit exposure:
- the EAD (Exposure at Default), represents the measure of the exposure at the time of the event of default of the credit exposure;
- the Effective interest rate is the discount rate that expresses of the time value of money.

Such parameters are calculated based on the corresponding parameters used for regulatory purposes, with specific adjustments in order to ensure consistency between accounting and regulatory treatment despite different regulatory requirements. Main adjustments were in regard of:

- removing conservatism required for regulatory purposes;
- introducing "point-in-time" adjustments to replace "through-the-cycle" adjustments required for regulatory purposes;
- including "forward looking" information;
- expanding credit risk parameters to a multiannual perspective.

With reference to lifetime PD, through-the-cycle PD curves obtained by adjusting observed cumulated default rates were calibrated in order to reflect point-in-time and forward-looking forecasts on portfolio default rates.

The recovery rate incorporated in LGD over the cycle has been adjusted to eliminate conservatism and to reflect the current trend in recovery rates as well as expectations of future discounted rates at the effective interest rate or best approximation.

The lifetime EAD has been obtained by extending the 1 year regulatory or managerial model, removing margin of conservatism and including expectation about future drawing levels.

With reference to the qualitative component of the model for stage allocation, the Bank has adopted a statistical approach based on a quantiles regression whose objective is to define a threshold in terms of maximum variation acceptable between the PD at the time of origination and the PD assessed at the reporting date. The variable objective of the regressive model is thus the change between the PD at the reporting date compared to the one at the date of origination while the explicative variables are factors such as the age of the transaction, the PD at the date of origination, etc.

3. SIGNIFICANT ACCOUNTING POLICIES (continued)

g. Identification and measurement of impairment (continued)

(ii) Parameters and risk definitions used for calculating value adjustments (continued)

A key component of the model is the definition of the quantile that identifies the amount of Stage 2 expected on average in the long-run and that affects the determination of the threshold of change in PD after which the transaction is classified in Stage 2. The average quantile in the long run is determined based on the expected average of deterioration of the portfolio determined by the rate of defaults as in any other deterioration stage (i.e.: 30 days past due).

The amount of exposures classified in Stage 2 at each reporting date will be around the quantile identified for the long run based on the economic conditions at the time and on the future expectations about the evolution of the economic cycle.

With reference to stage 3, it should be noted that it includes impaired exposures corresponding to the aggregate Non-Performing Exposures as ITS EBA (EBA/ ITS/ 2013/ 03/ rev1 24/7/2014).

EBA has defined as "Non-Performing" exposures that meet one or both of the following criteria:

- material exposures more than 90 days past due;
- exposures for which the bank values that is unlikely that the debtor would pay in full his credit obligations without recurring to enforcement and realization of collaterals, regardless of past due exposures and the number of days the exposure is past due;
- unpaid amount/instalments;

Starting with 2021, the Group implemented the new definition of default, in accordance with the requirements of EBA Guide GL / 2016/07 on the application of the definition of default and in conjunction with the requirements of the NBR Regulation no. 5/2013 on prudential requirements for credit institutions, with subsequent amendments and completions. Thus implementation did not have a significant impact on the loss allowances.

The significance threshold of the obligations from past due loans was aligned, at the level set up by Regulation no. 5/2018 amending and supplementing the Regulation of the National Bank of Romania no. 5/2013 regarding prudential requirements for credit institutions, as follows:

The materiality threshold for credit obligations past due, for retail exposures:

- a) the level of the relative component of the materiality threshold is 1 %;
- b) the level of the absolute component of the materiality threshold is 150 lei;

The materiality threshold for credit obligations past due, for exposures other than retail exposures:

- a) the level of the relative component of the materiality threshold is 1 %;
- b) the level of the absolute component of the materiality threshold is 1 000 lei;

During 2021, PD models on all segments were recalibrated with new DOD (using historical data restated with new default rules) and implemented within dedicated rating systems.

(iii) Prospective information for the calculation of value adjustments

The expected credit loss deriving from the parameters described in the previous paragraph considers macroeconomic forecasts through the application of multiple scenarios to the "forward looking" components in order to compensate the partial non-linearity naturally present in the correlation between macroeconomic changes and credit risk. Specifically, the non-linearity effect was incorporated through the estimation of an overlay factor directly applied to the portfolio Expected Credit Loss.

The process defined to include macroeconomic multiple scenarios is fully consistent with macroeconomic forecast processes used by the Group for additional risk management objectives (as for example processes adopted to calculate expected credit losses from macroeconomic forecasts based on EBA stress test and ICAAP Framework) and also took advantage of independent UniCredit Research function. The starting point was therefore fully aligned while the application is differentiated in order to comply with different requirements using internal scenarios only.

In particular, UniCredit Group has selected three macroeconomic scenarios to determine the forward looking component, a baseline scenario, a positive scenario and a negative scenario. The probabilities are set at 55% for the baseline scenario, 40% for the negative (pandemic "mild") scenario and 5% for the positive scenario.

3. SIGNIFICANT ACCOUNTING POLICIES (continued)

g. Identification and measurement of impairment (continued)

(iii) Prospective information for the calculation of value adjustments (continued)

The baseline scenario is the main scenario and indeed is expected to be the one with the highest likelihood of occurrence. The positive and the negative scenario represent alternative events, either better or worse when compared to the baseline scenario in terms of evolution of the economies of the countries where the Group operates.

The virus trajectory, possible mutations and vaccination rates will continue to play an important role in shaping the growth trajectory in 2022-24. The baseline scenario assumes that booster doses are accepted by a large majority of those that already got inoculated, that approved vaccines will remain able to neutralize possible virus mutations, and that new waves of the virus will tend to have progressively smaller impact on economic activity. The probability assigned to the negative scenario assumes a relatively low likelihood that virus mutation will jeopardize vaccine-led immunity on a large scale. The positive scenario envisages that all the negative effects of the COVID-19 crisis disperse by the end of 2022, when GDP would rise above its pre-pandemic trend level. Specifically:

In the baseline scenario (55% probability), the recovery in economic activity continues, showing resilience to any renewed intensification of the pandemic. This is consistent with the view that the economic damage of new waves of COVID-19 tends to become progressively smaller. Fiscal policy gradually normalizes while remaining supportive and households can count on high savings accumulated during the pandemic. Overall, the major economies would be on track for solid expansion in 2022, followed by a slowdown in growth rates towards potential in 2023-24. The current inflation spike proves largely transient. The ECB leaves policy rates on hold through 2024 and calibrates asset purchases to maintain yield curves under control.

The probability of "Pandemic" is assumed to be 40%. In this scenario, we assume that virus mutation will cause Europe to face a new severe wave of contagion. This will force governments to reintroduce restrictions to mobility and business activity. We assume that some sort of herd immunity is only reached towards the end of the forecasting horizon. Given these assumptions, the COVID-19 crisis dampens private demand by more than assumed in the baseline scenario, and scarring effects are larger. Governments will keep expansionary policies in place to mitigate the effects of the pandemic and to preserve social stability.

The probability of "**Positive**" is assumed to be 5%. In this scenario, higher vaccination rates boost confidence and GDP by more than we project in the baseline scenario. The pace of recovery turns out to be materially stronger as households significantly reduce precautionary savings while firms forcefully resume investment plans that have been put on hold. Driven by pent-up demand, Eurozone GDP is back to its pre-pandemic trend line before the end of 2022. Governments progressively scale back their support measures. As new debt issuance slows, there is less need for monetary policy to remain very expansionary. Policy rates remain unchanged throughout 2024.

The forecasts in terms of changes in the "Default rate" and in the "Recovery Rate" provided by the Stress Test functions are included within the PD and LGD parameters during calibration. Credit parameters indeed, are normally calibrated over a horizon that considers the entire economic cycle ("Through-the-cycle – TTC"), it is thus necessary a "Point-in-time – PIT" calibration and a "Forward-looking – FL" one that allows to reflect in those credit parameters the current situation and the expectations about the future evolution of the economic cycle .In this regard, the PD parameter is calculated through a normal calibration procedure, logistics or Bayesian, using as anchorage point an arithmetic average among the latest default rates observed on the portfolio and the insolvency rates foreseen by the Stress Test function. The PD determined in such way will lose his through the cycle nature in favour of a Point in time and Forward looking philosophy.

The LGD parameter is made Point in time through a scalar factor that allows to take into account the ratio between average recoveries throughout the period and recoveries achieved in previous years. The inclusion of forecast within the LGD parameter is performed by adjusting the yearly "recovery rate" implicit in this parameter to take into account the expectations of variations of recovery rates provided by the Stress Test function.

3. SIGNIFICANT ACCOUNTING POLICIES (continued)

h. Derivatives held for risk management purposes and hedge accounting

Derivative financial instruments include interest rate options and exchange rate options, interest rate swaps, currency swaps and forward transactions. The positive fair value of the derivatives is carried as asset and the negative fair value is carried as liability.

Derivatives held for risk management purposes include all derivative assets and liabilities that are not classified as trading assets or liabilities. Derivatives held for risk management purposes are measured at fair value in the statement of financial position. The treatment of changes in their fair value depends on their classification into the following categories:

(i) Fair value hedges

When a derivative is designated as hedging within a fair value hedge relationship for an asset or liability or firm commitment that may affect the income statement, changes in the fair value of the financial instrument derivative are recognized immediately in the income statement together with changes in the fair value of the hedged instrument that are attributable to the hedged risk in the same position in the income statement and other comprehensive income as hedging items.

If the hedging derivative expires or is sold, terminated or exercised, or the hedge no longer meets the criteria for fair value hedge accounting, or the hedge designation is revoked, then hedge accounting is discontinued prospectively.

However, if the derivative is novated to a central counterparty by both parties because of laws or regulations without changes in its terms except for those that are necessary for the novation, then the derivative is not considered as expired or terminated. Any adjustment until the discontinuity of the hedged item for which the effective interest rate method is used is recorded in the income statement as part of its effective interest rate recalculated over the remaining lifetime.

The Group started to apply fair value hedge accounting starting with 2013. The Group designated interest rate swap contracts as hedging instruments and certain financial assets at fair value through other comprehensive income of the Group as hedged items.

Starting with June 2021, the Group/the Bank implemented Macro Fair Value Hedging in the context of replicating portfolio hedging of non-maturing deposits (the aim of a Macro hedge relationship is to offset changes in fair value of the hedged item included into a generic fixed rate portfolio of liabilities).

(ii) Other non-trading derivatives

When a derivative is not held for trading, and is not designated in a qualifying hedge relationship, all changes in its fair value are recognized immediately in profit or loss.

(iii) Embedded derivatives

Derivatives may be embedded in another contractual arrangement (a "host contract"). The Group accounts for embedded derivatives separately from the host contract when the host contract is not itself carried at fair value through profit or loss, and the characteristics of the embedded derivative are not clearly and closely related to the host contract. Separated embedded derivatives are accounted for depending on their classification (i.e. at fair value through profit or loss) and are presented in the statement of financial position under Derivatives assets at fair value through profit or loss and derivatives liabilities at fair value through profit or loss.

(iv) Cash flow hedges

On initial designation of the hedge, the Group formally documents the relationship between the hedging instrument(s) and hedged item(s), including the risk management objective and strategy in undertaking the hedge, together with the method that will be used to assess the effectiveness of the hedging relationship. The Group makes an assessment, both at the inception of the hedge relationship as well as on an ongoing basis, as to whether the hedging instruments are expected to be highly effective in offsetting the changes in the cash flows of the respective hedged items during the period for which the hedge is designated. The Group makes an assessment for a cash flow hedge of a forecast transaction, as to whether the transaction is highly probable to occur and presents an exposure to variations in cash flows that could ultimately affect profit or loss.

3. SIGNIFICANT ACCOUNTING POLICIES (continued)

h. Derivatives held for risk management purposes and hedge accounting (continued)

(iv) Cash flow hedges (continued)

When a derivative is designated as the hedging instrument in a hedge of the variability in cash flows attributable to a particular risk associated with a recognized asset or liability or a highly probable forecast transaction that could affect profit or loss, the effective portion of changes in the fair value of the derivative is recognized in "Other comprehensive income". Any ineffective portion of changes in the fair value of the derivative is recognized immediately in profit or loss.

If the hedging derivative expires or is sold, terminated, or exercised, or the hedge no longer meets the criteria for cash flow hedge accounting, or the hedge designation is revoked, then hedge accounting is discontinued prospectively. In a discontinued hedge of a forecast transaction the cumulative amount recognized in "Other comprehensive income" from the period when the hedge was effective is reclassified from equity to profit or loss as a reclassification adjustment when the forecast transaction occurs and affects profit or loss. If the forecast transaction is no longer expected to occur, then the balance in "Other comprehensive income" is reclassified immediately to profit or loss as a reclassification adjustment.

The Group designated certain interest rate swaps as hedging instruments and deposits from banks and from customers of the Bank as hedged items. For hedge accounting purposes, only instruments that involve an external party to the Group (or intra-group transactions directly replicated with third parties outside the Group) are designated as hedging instruments. The foreign exchange gains or losses from these financial instruments are directly recognized in profit or loss account.

The Group has early adopted 'Interest Rate Benchmark Reform Amendments to IFRS 9, IAS 39 and IFRS 7'. The amendments provide temporary reliefs which enable the Bank's hedge accounting to continue during the period of uncertainty, before the replacement of an existing interest rate benchmark with an alternative nearly risk free interest rate.

i. Non-Current Assets Classified as Held for Sale / Discontinued Operations

A non-current asset (or disposal group) is classified as held for sale if its carrying amount will be recovered principally from the sale rather than from continuing use; the asset (or disposal group) must be available for immediate sale in its current state only under the normal conditions for the sale of those assets (or disposal groups) and the sale is highly probable.

In order for the sale to be highly probable, the Group's management must be engaged in a plan to sell the asset (or disposal group), and an active program to find a buyer is launched and the plan must be completed. The asset (or disposal group) must be actively promoted for sale at a reasonable price in relation to its current fair value. In addition, the sale should be expected to qualify for recognition as a completed sale within one year from the date of classification and actions required to complete the plan should indicate that it is unlikely that significant changes to the plan will be made or that the plan will be withdrawn.

A discontinued operation is a component of an entity that either has been disposed of, or is classified as held for sale, and:

- represents a separate major line of business or geographical area of operations;
- is part of a single co-ordinated plan to dispose of a separate major line of business or geographical area of operations; or
- is a subsidiary acquired exclusively with a view to resale.

The Group measures a non-current asset (or disposal group) classified as held for sale at the lower of it carrying amount and fair value less costs to sell. For the period the asset is classified as held for sale the depreciation ceases and is tested periodically for impairment.

The non-current asset is reclassified out of non-current assets held for sale when it is sold or the conditions to be recognized as held for sale are no longer met.

The repossessed assets of UniCredit Leasing Corporation IFN ("UCLC") represent assets sold or available for sale in the current business activity, in accordance with IAS 2. As a result, they are presented in the category Inventories - Other non-financial assets and valued at the minimum between cost and net realizable value.

3. SIGNIFICANT ACCOUNTING POLICIES (continued)

j. Interest

Interest income and expenses are recognized in profit or loss using the effective interest rate method. The effective interest rate is the rate that exactly discounts the estimated future cash payments and receipts through the expected life of the financial asset or liability (or, where appropriate, a shorter period) to the carrying amount of the financial asset or liability. When calculating the effective interest rate, the Group estimates future cash flows considering all contractual terms of the financial instrument.

Once a financial asset or a group of similar financial assets has been written down as a result of an impairment loss, interest income is thereafter recognized using the rate of interest used to discount the future cash flows for the purpose of measuring the impairment loss on the net loan.

The calculation of the effective interest rate includes all fees and points paid or received that are an integral part of the effective interest rate. Transaction costs include incremental costs that are directly attributable to the acquisition or issue of a financial asset or liability.

Starting with November 2021, the Group implemented the practical expedient and recognises in Income statement up-front the costs and commissions related to revolving loans with a maturity below 18 months.

Interest income and expenses presented in the Statement of comprehensive income include:

- a) interest on financial assets and financial liabilities measured at amortized cost calculated on an effective interest basis:
- b) effective portion of fair value changes in qualifying hedging derivatives designated in cash flow hedges of variability in interest cash flows, in the same period that the hedged cash flows affect interest income/expense.

k. Fees and commissions

Fees and commission income and expense that are integral to the effective interest rate on a financial asset or liability are included in the measurement of the effective interest rate.

Fees and commissions income and other operating income are accounted for in the income statement as the Group satisfies the performance obligation embedded in the contract, according to "IFRS15 Revenue from Contracts with Customers" rules. In particular:

- if the performance obligation is satisfied at a specific moment ("point in time"), the related revenue is recognized in income statement when the service is provided;
- if the performance obligation is satisfied over-time, the related revenue is recognized in income statement in order to reflect the progress of satisfaction of such obligation.

The Group provides banking services to retail and corporate customers, including account management, provision of overdraft facilities, foreign currency transactions, credit card and servicing fees. Fees for ongoing account management are charged to the customer's account on a monthly basis. Transaction-based fees for interchange, foreign currency transactions and overdrafts are charged to the customer's account when the transaction takes place. Servicing fees are charged on a monthly basis and are based on fixed rates reviewed annually by the Group.

Revenue from account service and servicing fees is recognised over time as the services are provided. Revenue related to transactions is recognised at the point in time when the transaction takes place.

The Group's investment banking segment provides various finance-related services, including loan administration and agency services, administration of a loan syndication, execution of client transactions with exchanges and securities underwriting. Transaction-based fees for administration of a loan syndication, execution of transactions, and securities underwriting are charged during the tenor of the transaction, according to the terms of the facility agreement.

If the timing of cash-in is not aligned to the way the performance obligation is satisfied, the Group accounts for a contract asset or a contract liability for the portion of revenue accrued in the period or to be deferred in the following periods.

3. SIGNIFICANT ACCOUNTING POLICIES (continued)

k. Fees and commissions (continued)

The amount of revenues linked to fees and commissions income and other operating income is measured based on contractual provisions. If the amount contractually foreseen is subject, totally or partially, to variability, a revenue has to be booked based on the most probable amount that the Group expects to receive. Such amount is determined on the basis of all facts and circumstances considered relevant for the evaluation, that depend on the type of service provided and, in particular, on the presumption that it is not highly probable that the revenue recognised will be significantly reversed. Nevertheless, for the services provided by the Group such a variability is not usually foreseen.

"Accrued income" includes the contract assets recognized in accordance with IFRS15. In this context accrued income represents the portion of the performance obligation already satisfied through the services provided by the Group and that will be settled in the future periods in accordance with contractual provisions.

"Deferred income" includes the contract liabilities recognised in accordance with IFRS15.

Deferred income represents the portion of performance obligations not yet satisfied through the services provided by the Group but already settled during the period or in previous periods. The majority of this amount relates to performance obligations expected to be satisfied by the following year end reporting date.

The Group also provides finance lease services granted mainly to finance purchases of cars, trucks and trailers, equipment and real estate for which related income from fees and commissions are accounted for in the profit and loss account as the Group fulfils the performance obligation incorporated in the contract. Commissions earned if the performance obligation is satisfied at a specific moment ("point in time") are recognized in income statement when the service is provided; in this category are also included commissions from the intermediation of the insurance related to the leasing contracts. Commissions earned if the performance obligation is satisfied overtime are recognized in income statement as the services are provided or during the commitment period; in this category are included fees for the monthly administration of a financial lease or credit, other fees for services offered separately from the financing offered (GAP insurance service, road assistance service). Transaction revenues (as in the case of early termination of leases/credit) are recognized at the time of the transaction.

l. Net income from trading and other financial instruments at fair value through profit and loss

Net trading income includes all gains and losses from changes in the fair value of financial assets and financial liabilities held for trading. The Group has chosen to present all fair value changes of trade assets and liabilities, including any income or expense with interest and dividends.

These items are also impacted by valuation adjustments when using a certain valuation technique such as: fair value adjustments and additional valuation adjustments. Fair value adjustment is an adjustment that considers non-performance risk (the own credit risk – DVA or the credit risk of the counterparty to transaction – CVA OIS - expected difference from collateralized deals). The additional value adjustments are adjustments that take into account measurement of uncertainty (e.g. when there has been a significant decrease in the volume or level of activity when compared to normal market activity for the asset or liability, or similar assets or liabilities, and the Group has determined that the transaction price or quoted price does not represent fair value).

m. Dividends

Dividend income is recognized in the income statement on the date that the dividend is declared. Dividends are treated as an appropriation of profit in the period they are declared and approved by the General Assembly of Shareholders.

3. SIGNIFICANT ACCOUNTING POLICIES (continued)

n. Leases

Finance lease contracts where the Group is the lessor that substantially transfer all risks and benefits related to ownership over the leased asset to the lessee, are accounted for in accordance with IAS 17 Leases.

Net investments in leases are measured initially at fair value plus direct costs, are subsequently measured at amortised cost and are presented net after impairment allowance. This is booked based on the net investments in leases identified as impaired based on the continuous evaluation, to bring these assets at their recoverable amount.

A lease receivable is recognized over the leasing period at present values of minimum lease payments which are to be made by the lessee to the Group, using the implicit interest rate and including the guaranteed residual value. The resulted entire income from lease is included in the caption "Interest income" in the statement of comprehensive income.

Regarding the accounting treatment applied by the lessee, IFRS16 provides for all types of leases the recognition of an asset representing the right of use of the underlying asset, at the same time as recognizing a liability for future payments resulting from the lease contract.

At initial recognition, the asset is measured at the amount of lease liability plus payments made before the lease commencement date, initial direct costs, minus lease incentives received and plus eventually costs of restoring the asset to the initial state. After initial recognition, the right of use will be measured based on the rules on assets regulated by IAS 16 or IAS 40 and hence applying the cost model, less accumulated depreciation and any accumulated impairment losses. The right of use assets are depreciated over the duration of the lease contract.

The lease liability is initially measured at the present value of the lease payments payable over the lease term, using the rate implicit in the lease if it is readily determinable. If this rate cannot be easily determined, the lessee will use its incremental borrowing rate.

As previously under IAS 17, lessors classify leases as operating or financial. A lease is classified as a finance lease if it substantially transfers all the risks and rewards incidental to the ownership of an underlying asset. Otherwise, a lease is classified as an operating lease. For finance leases, a lessor recognizes financial income over the lease term, based on a pattern that reflects a constant periodic rate of return on net investment. The lessor recognizes operating lease payments as income on a straight-line basis or, if more representative of the pattern in which the profit from the use of the underlying asset is diminished, another systematic basis.

The Group has decided, as allowed by the standard, not to apply the provisions of IFRS 16 for intangible assets, short term lease agreements with a term of less than 1 year and those with a low value of the asset (less than EUR 5,000).

As a result, the Standard applies to contracts for the lease of tangible assets other than short-term assets and/or for which the underlying asset is of low value, such as property/office space, machinery, office equipment and other assets.

In order to calculate the lease liability related to the right to use the asset, the Group updates the future lease payments at an appropriate discount rate. In order to estimate the relevant incremental borrowing rate to be used for discounting purposes, the Group considers the UniCredit Group SpA secured funding curve, adjusted for country risk premium (the Country Funding Adjustment (CFA)). The CFA considers the differential cost of funding linked to the country funding market perception. In order to determine the fixed interest rate, for the relevant tenor, the Group applies the Cross Currency Swap (fixed vs floating) between EURO and that currency for non-EUR denominated cash flows, while for EUR-denominated cash flows, the Group applies the IRS for EURIBOR 3M.

3. SIGNIFICANT ACCOUNTING POLICIES (continued)

n. Leases (continued)

In this respect, the future leasing payments to be updated are determined on the basis of the net VAT provisions as a result of the obligation to pay the tax at the moment the invoice is issued by the lessor and not when the contract is entered into leasing.

In order to make this calculation, lease payments must be discounted using an implicit interest rate of the contract, or, if this is not available, at an incremental borrowing rate. The latter is established based on the cost of financing the liabilities of a similar duration and a guarantee similar to those implied in the lease.

In order to determine the lease term, it is necessary to consider the periods that cannot be cancelled in the contract, the period when the lessee has the right to use the asset support, also taking into account the renewal of the options if the tenant is reasonably entitled to renewal.

The re-measurement may occur as a result of either modification of the contract or by a change in the lease term not arising from a change in the lease contract. These latter changes shall be accounted for by re-measuring the lease liability by discounting the revised expected cash flows either at the original or at revised incremental borrowing rate depending on the reason for re-measurement.

o. Equity investments

(i) Subsidiaries

Subsidiaries are entities which are controlled directly or indirectly (through other subsidiaries), by the Bank, by holding more than half of the voting rights, unless in exceptional circumstances it can be proved that such ownership does not represent control.

Subsidiaries are entities in which the Bank holds half or less of voting rights and:

- The power over the majority of voting rights based on agreements concluded with the other shareholders;
- The power to govern the operational and financial policies of an entity based on its articles of association or other agreement;
- The power to appoint or to revoke the majority of board members or equivalent governing body, and the control over the entity is exercised by that body;
- The power to control the majority of voting rights in the board of directors or equivalent governing body and the control over the entity is exercised by that body.

Starting January 2013, the Bank owns 50.1% from UniCredit Consumer Financing IFN S.A., control over the company being transferred to the Bank after the transfer of an additional 4.4% stake. Previously, before the acquisition, UCFin was an associate.

In the 1st semester of 2014, the Bank has taken over the direct controlling stake in the following leasing entities: UCLC (99.90%) and UCLRO (99.99%) from the previous parent leasing company controlled by UniCredit Group. The merger process of UCLC and UCLRO started in 2014 has been finalized by June 2015 when UCLRO was fully absorbed by UCLC.

The Bank accounts for all its subsidiaries at cost in its separate financial statements in accordance with IAS 27, Separate financial statements.

UCLC is also a parent company which has direct control over Debo Leasing S.R.L.("DEBO"), real estate leasing entity, directly controlled by UCLC, holding 99.99% starting with April 2014 (the company was liquidated during December 2021) and over UniCredit Insurance Broker S.R.L. ("UCIB"), insurance brokerage entity, directly controlled by UCLC, holding 100% starting with December 2020.

(ii) Investment in associates

Associates are those entities in which the Group has significant influence, but no control, over the financial and operating policies.

The Group has no investment in associates as of 31 December 2021 and as of 31 December 2020.

3. SIGNIFICANT ACCOUNTING POLICIES (continued)

o. Equity investments (continued)

(iii) Equity instruments

The Group holds minor shareholdings in other entities providing auxiliary financial services that are classified as Financial assets at fair value through other comprehensive income (FVTOCI), with the exception of VISA shares. Unquoted equity securities whose fair value cannot be reliably measured, are carried at cost. Whenever new information is available on the market regarding the fair value of these equity instruments and the respective fair values can be measured reliably, these financial instruments are measured at fair value, recognising the changes in their fair values in appropriate item within other comprehensive income. The shareholdings are tested at least annualy for impairment, based on the the value of the net equity in the most recent financial statements compared with the carying amount of the respective instrument.

The VISA Inc. Series A preferred shares are accounted for as Financial assets at fair value through Profit and loss (FVTPL), the fair value being estimated using the methodology provided by the parent company UniCredit SpA and is based on the closing price of VISA Inc. common shares quoted on New York Stock Exchange. VISA Inc shares class A were classified as "Capital Instruments – Financial assets at fair value through profit and loss".

Please see notes 20 and 24 for presentation and additional details.

p. Income tax

The income tax expense for the year comprises current tax and deferred tax. Income tax is recognized in the income statement or in "Other comprehensive income" if the tax relates to "Other comprehensive income". Current income tax and deferred tax are recognized in profit or loss in the income statement except for tax on items that are recognized in the current period directly in equity accounts, such as earnings / losses on financial assets at fair value through other comprehensive income assets, changes in the fair value of cash flows for hedging instruments whose net change is recognized net of tax directly in 'Other comprehensive income'.

Current tax is the tax payable on the profit for the period, determined on the basis of the percentages applied at the balance sheet date and all adjustments relating to the previous periods.

Deferred tax is calculated using the balance sheet method for those temporary differences that arise between the tax base for the calculation of tax on assets and liabilities and their carrying amount used for reporting in the financial statements. Deferred tax is calculated on the basis of the expected manner of realization or settlement of the carrying amount of assets and liabilities using the tax rates provided by the applicable legislation that is applicable at the reporting date.

The deferred tax asset is recognized only to the extent that it is probable that future taxable profits will be available to allow for the asset to be offset. The deferred tax asset is reviewed at each reporting date and is diminished to the extent that the related tax benefit is unlikely to occur.

Additional taxes arising from the distribution of dividends are recognized on the same date as the dividend payment obligation.

The corporate tax rate used to calculate the current and deferred tax was 16% at 31 December 2021 (31 December 2020: 16%).

q. Offsetting

Financial assets and liabilities are offset and the net amount is reported in the statement of financial position when there is a legally enforceable right to set off the recognized amounts and there is an intention to settle on a net basis, or realize the asset and settle the liability simultaneously.

Income and expenses are presented on a net basis only when permitted by the accounting standards, or for gains and losses arising from a group of similar transactions such as the Group's trading activity.

3. SIGNIFICANT ACCOUNTING POLICIES (continued)

r. Cash and cash equivalents

Cash and cash equivalents include cash, current accounts with central banks, nostro accounts, loans and advances to other banks with an original maturity of less than 90 days and are recorded at amortized cost in the statement of financial position.

Cash and cash equivalents do not have a significant risk of change in fair value and are used by the Group to manage its short-term liabilities.

s. Property and equipment

(i) Initial recognition and measurement

All items of property, plant and equipment are initially recognized at cost.

Cost includes expenditures that are directly attributable to the acquisition of the asset. When parts of an item of property or equipment have different useful lives, they are accounted for as separate items (major components) of property, plant and equipment.

(ii) Subsequent measurement

Land and buildings are carried at a revaluated amount, being its fair value at the date of the revaluation less any subsequent accumulated depreciation and subsequent accumulated impairment losses.

Revaluations are made with enough regularity; starting with 2020 revaluations are made semi-annually, as per UniCredit SpA instructions. The fair value of land and buildings is usually determined from market-based evidence by appraisal undertaken by professionally qualified valuators.

If an asset's carrying amount is increased as a result of a revaluation, the increase is recognized in other comprehensive income and accumulated in equity under "Other reserves". However, the increase is recognized in profit or loss to the extent that it reverses a revaluation decrease of the same asset previously recognized in profit or loss.

If an asset's carrying amount is decreased as a result of a revaluation, the decrease is recognized in profit or loss. However, the decrease is recognized in other comprehensive income to the extent of any credit balance existing in the revaluation surplus in respect of that asset. The decrease recognized in other comprehensive income reduces the amount accumulated in equity under "Other reserves".

For the other items of property, plant and equipment the cost model is used, in accordance with *IAS 16 Property,* plant and equipment. After initial recognition, computers and equipment, motor vehicles, furniture and other assets are carried at cost less any accumulated depreciation and any accumulated impairment losses.

(iii) Subsequent costs

The Group recognizes in the carrying amount of an item of property, plant and equipment the cost of replacing part of such an item when that cost is incurred if it is probable that the future economic benefits embodied with the item will flow to the Group and the cost of the item can be measured reliably. All other costs are recognized in the income statement as an expense as incurred.

(iv) Depreciation

Depreciation is charged to the income statement on a straight-line basis over the estimated useful lives of each part of an item of property, plant and equipment. Land is not depreciated. Leased assets are depreciated over the shorter of the lease term and their useful lives.

The estimated rates of depreciation are as follows:

Buildings:

- property 2% per year - improvements (rentals) 6.25% - 100% per year Office equipment and furniture 6.00% - 25% per year Computer equipment 25% per year

Depreciation methods, useful lives and residual values are reassessed at the reporting date.

3. SIGNIFICANT ACCOUNTING POLICIES (continued)

t. Intangible assets

(i) Recognition

An intangible asset is an identifiable non-monetary asset without physical substance which is expected to be used for a period longer than one year and from which economic benefits will flow to the entity.

Intangible assets are mainly goodwill, software, brands and intangibles as list of customers.

Intangible assets, other than goodwill, are carried at acquisition cost, including any costs incurred to put the respective asset into function, less accumulated amortization and related impairment loss.

The acquisition costs and those for put into operation of IT systems acquired are capitalized including all costs incurred to bring the respective systems fully operational.

Costs associated with developing or maintaining computer software programs are recognized as an expense when incurred. Costs that are directly associated with the production of identifiable and unique software products controlled by the Bank, and that will probably generate economic benefits exceeding costs beyond one year, are recognized as intangible assets. Direct costs include software development employee costs and an appropriate portion of relevant overheads.

(ii) Subsequent expenditure

Subsequent expenditure on capitalized intangible assets is capitalized only when it increases the future economic benefits embodied in the specific asset to which it relates. All other expenditure is expensed as incurred.

(iii) Amortisation

Amortization is charged to the income statement on a straight-line basis over the estimated useful life of the software, from the next month after the date that it is available for use.

The estimated useful lives are:

- for software: 3-5 years:
- for list of customers: 5 years;
- for licenses: contractual lifetime, maximum 5 years.

u. Impairment of non – financial assets

The carrying amount of the Group's assets, other than deferred tax assets, is reviewed at each reporting date to determine whether there is any objective indication of impairment. If any such indication exists, the asset's recoverable amount is estimated. An impairment loss is recognized whenever the carrying amount of an asset exceeds its recoverable amount. Impairment losses are recognized in the yearly income statement.

v. Provisions

A provision is recognised in the statement of financial position when the Group has a present legal or constructive obligation, whose value can be measured reliable, as a result of a past event, and it is probable that an outflow of economic benefits will be required to settle the obligation. If the effect is material, provisions are determined by discounting the expected future cash flows at a pre-tax rate that reflects current market assessments of the time value of money and, where appropriate, the risks specific to the liability.

w. Financial quarantees and loan commitments

Financial guarantees are contracts that require the Group to make specified payments to reimburse the holder for a loss it incurs because a specified debtor fails to make payment when due in accordance with the terms of a debt instrument.

The liability for financial guarantees is initially recognized at fair value and is amortized over the life of the financial guarantee. The liability for financial collateral is then measured at the highest of the amortized amount and the current value of the payments (when the payment became probable). Financial guarantees are disclosed in Note 42 from the consolidated and separate financial statements.

3. SIGNIFICANT ACCOUNTING POLICIES (continued)

w. Financial guarantees and loan commitments (continued)

The Group has entered into transactions with the UniCredit SpA Group and other entities within the UniCredit SpA Group for loans to non-bank clients funded by such entities within the UniCredit SpA Group (see Note 42). In accordance with the risk-sharing arrangements related to such loans, the Group shall indemnify the UniCredit Group SpA and the other entities within the UniCredit Group SpA as set out in Note 3 (c).

The provisions for these financial guarantees are determined using the Group's internal methodology for assessing impairment of loans and advances to customers and are presented in the Provisions category within the consolidated and separate financial position.

x. Employee benefits

(i) Short term service benefits

Short-term employee benefits include wages, salaries, bonuses and social security contributions. Short-term employee benefits are recognised as expense when services are rendered. The Group includes in short-term benefits the accruals for the employees' current year profit sharing payable within following months after the end of the year.

(ii) Other long-term employee benefits

Based on internal practice and policies, the Group has an obligation to pay to retiring employees a benefit equivalent of two salaries as at retirement date. The Group's net obligation in respect of the retirement benefit, i.e. the defined benefit obligation is established by a qualified actuary taking into account the estimated salary at the date of retirement and the number of years served by each individual. The actuarial valuation involves making assumptions about discount rates, future salary increases and mortality rates. The benefit is discounted to determine its present value, using as discount rate the yield on government bonds that have maturity dates approximating the terms of the Group's obligations.

(iii) Share-based payment transactions

The Group has in place incentive plans for its senior management, consisting in stock options and performance shares which provide that UniCredit SpA ("the Parent") shares will be settled to the grantees. The cost of this scheme is supported by the Group and not by its Parent, and as a consequence it is recognised as an employee benefit expense.

At Group level the expense is recognised against a liability which is measured at fair value.

The fair value of stock options is determined using the Hull and White Evaluation Model. Measurement inputs include share price on measurement date, exercise price, volatility (historical daily average volatility for a period equal to the duration of the vesting period), exit rate (annual percentage of Stock Options forfeited due to termination), dividend yield (last four years average dividend-yield, according to the duration of the vesting period).

The economic value (fair value) of Performance Shares, representing UniCredit SpA free ordinary shares to be granted on the achievement of performance targets set at Group and Division level in the Strategic Plan approved by the Board of UniCredit SpA, is measured considering the share market price at the grant date less the present value of the future dividends related to the period from the grant date to the share settlement date. Input parameters are market price (arithmetic mean of the official market price of UniCredit SpA ordinary shares during the month preceding the granting Board resolution) and economic value of vesting conditions (present value of the future dividends related to the period from the grant date to the share settlement date).

(iv) Termination benefits

Termination benefits are recognised as an expense when the Group is demonstrably committed, without realistic possibility of withdrawal, to a formal detailed plan to either terminate employment before the normal retirement date, or to provide termination benefits as a result of an offer made to encourage voluntary redundancy. Termination benefits for voluntary redundancy are recognised as an expense if the Group has made an offer of voluntary redundancy, it is probable that the offer will be accepted, and the number of acceptances can be estimated reliably. If benefits are payable more than 12 months after the reporting date, than they are discounted to their present value.

3. SIGNIFICANT ACCOUNTING POLICIES (continued)

y. Segment reporting

An operating segment is a component of an entity:

- (a) that engages in business activities from which it may earn revenues and incur expenses;
- (b) whose operating results are regularly reviewed by the entity's chief operating decision maker to make decisions about resources to be allocated to the segment and assess its performance; and
- (c) for which discrete financial information is available.

The main reporting format for operational segmentation is based on the internal reporting structure of business segments, which reflects management responsibilities in the Group. Segment results that are reported to Group management include items directly attributable to a segment and items that can reasonably be allocated to that segment.

Unallocated items mainly comprise tangible and intangible assets and tax liabilities or assets.

For the purpose of optimal management of activities, the Group is organized into the following operating segments:

- Retail the Bank provides individuals (except Private Banking customers) and small and medium-sized
 enterprises a large range of financial products and services, including loans (mortgages, personal loans,
 overdrafts, credit card facility and funds transfer), savings, payment services and transactions with
 securities. UCFIN is also included under "Retail" segment;
- Corporate Investment Banking("CIB") The Group provide services and products through the Global Banking Transactions Division (including payment services, trade finance, liquidity management), Finance Direction (develops and offers financing products Factoring, Real Estate Investments, European Funds is also actively involved in initiating, structuring and promotion of specialized financing transactions, syndications and other specialized investment banking transactions, overflow portfolio management and financial analysis for complex and high-risk transactions), Corporate Financial Consulting Corporation (management consulting for merger and acquisition companies, to finance capital markets or other financial advisory services) and the Treasury Department. The services are provided to corporate clients, medium-sized companies, large companies, international companies, real estate companies, public sector and financial institutions.
- Private Banking ("PB") It focuses on individual clients and families with significant investments and / or VIP (VIP). The segment offers personalized banking products and services, including Asset Management and Custody solutions;
- Leasing The Group, through UCLC and Debo, provides financial leasing contracts mainly for financing
 purchases of cars, transport vehicles, equipments and real estate. Rental contracts are mainly concluded
 in EUR, USD and RON, and are granted for a period of between 1 and 15 years, the transfer of ownership
 of the leased assets being made at the end of the lease;
- Other segment ("Other") comprises of all elements not assigned to above mentioned segments such as equity investments, taxes and Assets and Liabilities Management ("ALM") activities.

3. SIGNIFICANT ACCOUNTING POLICIES (continued)

z. New Standards and Interpretations

Initial application of new amendments to the existing standards effective for the current reporting period

The following amendments to the existing standards issued by the International Accounting Standards Board (IASB) and adopted by EU are effective for the current reporting period:

- Amendments to IFRS 9 "Financial Instruments", IAS 39 "Financial Instruments: Recognition and Measurement", IFRS 7 "Financial Instruments: Disclosures", IFRS 4 "Insurance Contracts" and IFRS 16 "Leases" Interest Rate Benchmark Reform Phase 2 adopted by the EU on 13 January 2021 (effective for annual periods beginning on or after 1 January 2021);
- Amendments to **IFRS 16 "Leases"** Covid-19-Related Rent Concessions beyond 30 June 2021 adopted by the EU on 30 August 2021 (effective from 1 April 2021 for financial years starting, at the latest, on or after 1 January 2021);
- Amendments to IFRS 4 Insurance Contracts "Extension of the Temporary Exemption from Applying IFRS 9" adopted by the EU on 16 December 2020 (the expiry date for the temporary exemption from IFRS 9 was extended from 1 January 2021 to annual periods beginning on or after 1 January 2023).

The adoption of these amendments to the existing standards has not led to any material changes in the Group's financial statements.

Standards and amendments to the existing standards issued by IASB and adopted by the EU but not yet effective

At the date of authorisation of these financial statements, the following amendments to the existing standards were issued by the International Accounting Standards Board (IASB) and adopted by the European Union (EU) and which are not yet effective:

- Amendments to **IAS 16 "Property, Plant and Equipment"** Proceeds before Intended Use adopted by the EU on 28 June 2021 (effective for annual periods beginning on or after 1 January 2022);
- Amendments to IAS 37 "Provisions, Contingent Liabilities and Contingent Assets" Onerous Contracts Cost of Fulfilling a Contract adopted by the EU on 28 June 2021 (effective for annual periods beginning on or
 after 1 January 2022;
- Amendments to IFRS 3 "Business Combinations" Reference to the Conceptual Framework with amendments to IFRS 3 adopted by the EU on 28 June 2021 (effective for annual periods beginning on or after 1 January 2022);
- IFRS 17 "Insurance Contracts" including amendments to IFRS 17 adopted by the EU on 19 November 2021 (effective for annual periods beginning on or after 1 January 2023);
- Amendments to various standards due to "Improvements to IFRSs (cycle 2018 -2020)" resulting from the annual improvement project of IFRS (IFRS 1, IFRS 9, IFRS 16 and IAS 41) primarily with a view to removing inconsistencies and clarifying wording adopted by the EU on 28 June 2021 (The amendments to IFRS 1, IFRS 9 and IAS 41 are effective for annual periods beginning on or after 1 January 2022. The amendment to IFRS 16 only regards an illustrative example, so no effective date is stated.).

3. SIGNIFICANT ACCOUNTING POLICIES (continued)

z. New Standards and Interpretations (continued)

New standards and amendments to the existing standards issued by IASB but not yet adopted by the EU

At present, IFRS as adopted by the EU do not significantly differ from regulations adopted by the International Accounting Standards Board (IASB) except for the following new standards and amendments to the existing standards, which were not endorsed for use in EU as at publishing date of these financial statements (the effective dates stated below is for IFRS as issued by IASB):

- **IFRS 14 "Regulatory Deferral Accounts"** (effective for annual periods beginning on or after 1 January 2016) the European Commission has decided not to launch the endorsement process of this interim standard and to wait for the final standard;
- Amendments to IAS 1 "Presentation of Financial Statements" Classification of Liabilities as Current or Non-Current (effective for annual periods beginning on or after 1 January 2023);
- Amendments to **IAS 1 "Presentation of Financial Statements"** Disclosure of Accounting Policies (effective for annual periods beginning on or after 1 January 2023);
- Amendments to IAS 8 "Accounting Policies, Changes in Accounting Estimates and Errors" Definition of Accounting Estimates (effective for annual periods beginning on or after 1 January 2023);
- Amendments to **IAS 12 "Income Taxes"** Deferred Tax related to Assets and Liabilities arising from a Single Transaction (effective for annual periods beginning on or after 1 January 2023);
- Amendments to IFRS 10 "Consolidated Financial Statements" and IAS 28 "Investments in Associates
 and Joint Ventures" Sale or Contribution of Assets between an Investor and its Associate or Joint Venture
 and further amendments (effective date deferred indefinitely until the research project on the equity method
 has been concluded);
- Amendments to **IFRS 17 "Insurance Contracts"** Initial Application of IFRS 17 and IFRS 9 Comparative Information (effective for annual periods beginning on or after 1 January 2023);

The Group has decided not to adopt these new standards in advance before the date of entry into force.

The Group anticipates that the adoption of these new standards and amendments to the existing standards will have no material impact on the financial statements of the Group in the period of initial application.

Hedge accounting for a portfolio of financial assets and liabilities whose principles have not been adopted by the EU remains unregulated.

According to the Group estimates, the application of hedge accounting to a portfolio of financial assets or liabilities pursuant to **IAS 39: "Financial Instruments: Recognition and Measurement"** would not significantly impact the financial statements of the Group, if applied as at the balance sheet date.

4. RISK MANAGEMENT

a) Introduction and overview

The risks are managed through a continuous process of identification, measurement and monitoring, depending on the risk limits, segregation of duties and other controls.

The Group has exposure to the following significant risks:

- Credit risk (includes the risk for lease receivables);
- Liquidity risk;
- Market risks, including interest rate risk in the banking book;
- Operational risks;
- Reputational risk;
- Business risk;
- Financial investment risk;
- Real estate risk;
- Strategic risk;
- Risk of excessive leverage;
- Inter-concentration risk.

The Group also gives a special attention to the conformity risk and fiscal risk.

This note presents information about the Group's exposure to each of the above risks, the Group's objectives, policies and processes for measuring and managing risk, and the Group's management of capital.

b) Risk management framework

Objectives regarding risk management are correlated with the overall strategic objectives of the Group:

- Adequate and prudent management of risks and in particular, of significant risks;
- Increase of loan portfolio in a selective manner and achievement of a balanced structure of customers segments;
- Diversification of products;
- Maintaining of sustainable profitability level;
- Decrease as much as possible of the negative impact generated by the economic crisis;
- Identify optimum solutions adapted to the clients' needs which are confronting with the negative effects of economic-financial crisis;
- Training the Group's employees such that to offer quality services to the clients;
- Integrating locally of the Group standards through internal regulations and procedures.

The risks management within the Group implies:

- the culture regarding the risk management;
- the framework regarding risk management;
- the policy for the approval of new products.

4. RISK MANAGEMENT (continued)

b) Risk management framework (continued)

The culture regarding the risks within the Group is integrated and defined overall, being based on complete understanding of risks the Group is confronting with and of the manner they are managed, having a tolerance/risk appetite of the Group.

The Groups' strategic objectives include also the development of sound culture regarding the management of risks, extended both at the management level and also to the business lines with responsibilities in risk management area, by identifying through the set of activities performed and for each significant activity, of the ratio between risks and profits which Group considers acceptable within the conditions of a prudent and healthy ongoing business performance.

The Group aims to develop a holistic framework for the management of significant risks – credit risk, market risk, operational risk, liquidity risk, reputational risk, business risk, financial investment risk, strategic risks and real estate investment risk – taking into account the correlations and interdependences between different risk types.

The framework for risk management is based on:

- definition and set up of basic principles, of policies, procedures, limits and related controls for managing the risks;
- an organized structure specialized in the management and control of risks;
- strategies and specific techniques for measurement, evaluation, monitoring, decrease and reporting the risks.

The framework for management of significant risks is transposed clearly and transparently in internal norms, procedures, including manuals and codes of conduct, making a distinction between the overall standards applicable to all employees and the rules applied specifically to certain categories of personnel.

The governing structures playing the role in risks' management are:

The Supervisory Board has overall responsibility for the establishment and oversight of the Bank's risk management framework and to approve the Bank's risk profile.

The Management Board implements the risk management strategy and policies approved by Supervisory Board regarding the management for significant risks.

The **Operative Risk Management Committee set up by Supervisory Board** plays advisory role for the governing bodies' decisions regarding the risk appetite and overall strategy regarding the management of actual and future risks of the Bank, and ensures the support for the Supervisory Board in the oversight of the implementation by the top management of the overall strategy regarding actual and future risks of the Bank.

Implementation of the strategy for significant risks management at the Group level for the development and monitoring the policies for risks management is achieved through the following committees having responsibilities regarding risk management:

- Financial Risk Committee;
- Risk Management Operative Committee;
- Transactional Committee, with the two sessions: (i)Credit Subcommittee and (ii) Special Credit Subcommittee;
- Permanent Working Group on Fraud Risk Management;
- Operational Risk Permanent Work Group Committee.

The Group's **Audit Committee** is responsible for monitoring compliance with UniCredit Group's risk management policies and procedures, and for reviewing the adequacy of the risk management framework in relation to the risks faced by the Bank. The Audit Committee is assisted in these functions by Internal Audit. Internal Audit undertakes both regular and ad-hoc reviews of risk management controls and procedures, the results of which are reported to the Audit Committee.

4. RISK MANAGEMENT (continued)

c) Credit risk

(i) Credit risk management

The Bank's policies for risk management are set up to identify and analyze the risks faced by the Bank, to set up the adequate limits for risk and control, as well as to monitor the risks and respecting the limits. Policies and systems for risks management are periodically reviewed in order to present the changes in market conditions, products and services provided. The Group, through standards and procedures for management and training, is targeting to develop a constructive and disciplined environment within all employees to understand their roles and obligations.

Credit risk represents the risk that an unexpected change of the credit quality of counterparty might generate a change in the value of the credit exposure towards it. This change in the credit exposure value might be due to the default of the counterparty, that is not able to respect its contractual obligations or by the reduction of the credit quality of the counterparty: this latest case is more relevant in assets subject to mark to market and classified in the trading book.

The Group has set up processes for risk management and has tools for identification, measurement, monitoring and control of the credit risk.

The Group's policy for the risk management promotes a set of principles and coherent practices, oriented toward the following objectives:

- Set up a framework and adequate parameters for credit risk;
- Promoting and operating a healthy and sound process for granting loans;
- Promoting and maitaining an adequate process for management, measurement and monitoring of loans;
- Ensuring a permanent control over the quality of granted loans portfolios.

Credit risk management is performed taking into account both individual loans and also entire portfolio and includes the quantitative and qualitative aspects related to risks.

The Group evaluates mainly the solvency of the entity/client which requests the loan facility. This evaluation is focused mainly on establishment of the manner in which the entity that is requesting the loan facility can respect its obligations by paying them autonomously, irrespective whether additional guarantees are provided or not (repayment capacity).

4. RISK MANAGEMENT (continued)

c) Credit risk (continued)

(ii) Forward looking information:

The Group applies probabilities to the forecast scenarios identified. The base case scenario is the single most – likely outcome and consists of information used by the Group for strategic planning and budgeting.

The table below summarizes the main macroeconomic indicators included in the baseline economic scenarios used at 31 December 2021:

Country	Macroeconomic scenario		Base scenario			
Country		2022	2023	2024		
Romania	Real GDP, yoy % change	5.0	4.0	4.0		
Romania	Inflation (CPI) yoy, eop	3.3	3.4	2.5		
Romania	Unemployment rate, %	4.5	4.0	3.8		
Romania	Short term rate, eop	1.84	2.04	2.14		
Romania	Long-term interest rates 10y (%)	4.0	3.7	3.5		
Romania	House Price Index, yoy % change	7.0	5.0	5.0		

The table below summarizes the main macroeconomic indicators included in the baseline economic scenarios used at 31 December 2020:

Country	Macroeconomic scenario	Base scenario			
Country		2021	2022	2023	
Romania	Real GDP, yoy % change	4.0	3.8	3.4	
Romania	Inflation (CPI) yoy, eop	3.1	3.0	2.5	
Romania	Unemployment rate, %	5.6	5.3	5.0	
Romania	Short term rate, eop	1.25	1.20	1.23	
Romania	Long-term interest rates 10y (%)	3.6	3.5	3.5	
Romania	House Price Index, yoy % change	8.0	5.0	5.3	

Following first implementation during 2020 of Forward Looking Information concept per industries, in order to better capture the specific dynamic of each sector during COVID 19 pandemic period, the Bank continued the recurrent update of industry factor during 2021.

(iii) Exposure to credit risk

Throughout the "Exposure to credit risk" notes and disclosures, "Group" includes UniCredit Bank S.A. ("Bank"), UniCredit Consumer Financing IFN S.A. ("UCFIN") and UniCredit Leasing Corporation IFN S.A. ("UCLC") for loans to customers, both for on balance sheet exposures and off balance sheet exposures. Lease receivables, belonging to UniCredit Leasing Corporation IFN S.A. and Debo Leasing S.R.L., are separately reported due to the fact that the business model and the related credit risk drivers are significantly different as compared to the Bank's and UCFIN's.

Throughout this chapter all the amounts contain the effect of Interest adjustments for impaired loans (IRC). As such, gross value of the loans and Allowance for impairment are presented including IRC.

4. RISK MANAGEMENT (continued)

c) Credit risk (continued)

(iii) Exposure to credit risk (continued)

• Loans and advances to customers, on and off balance – Asset Quality

Group						
In RON thousands	Stage 1 12- month ECL	Stage 2 - Lifetime ECL	Stage 3 - Lifetime ECL	Of which: POCI financial assets	Total	
As of 31st of December 2021						
Gross exposure	36,301,601	11,010,463	1,980,271	16,248	49,292,335	
On balance	22,096,135	7,407,010	1,761,324	16,248	31,264,469	
Off balance	14,205,466	3,603,453	218,947	-	18,027,866	
Allowance for impairment	(216,468)	(411,783)	(1,437,454)	(856)	(2,065,705)	
On balance	(199,632)	(367,041)	(1,302,386)	(856)	(1,869,059)	
Off balance	(16,836)	(44,742)	(135,068)	-	(196,646)	
Carrying amount	36,085,133	10,598,680	542,817	15,392	47,226,630	
On balance	21,896,503	7,039,969	458,938	15,392	29,395,410	
Off balance*	14,188,630	3,558,711	83,879	-	17,831,220	
As of 31st of December 2020						
Gross exposure	30,499,910	9,583,400	2,220,730	22,967	42,304,040	
On balance	18,020,907	7,086,604	1,924,153	22,967	27,031,664	
Off balance	12,479,003	2,496,796	296,577	-	15,272,376	
Allowance for impairment	(145,712)	(388,962)	(1,443,133)	(3,519)	(1,977,807)	
On balance	(132,275)	(355,093)	(1,314,981)	(3,519)	(1,802,349)	
Off balance	(13,437)	(33,869)	(128,152)	-	(175,458)	
Carrying amount	30,354,198	9,194,438	777,597	19,448	40,326,233	
On balance	17,888,632	6,731,511	609,172	19,448	25,229,315	
Off balance*	12,465,566	2,462,927	168,425	-	15,096,918	

^{*)} Carrying amount for off balance includes the provisions booked in balance sheet in line "Provisions".

4. RISK MANAGEMENT (continued)

c) Credit risk (continued)

(iii) Exposure to credit risk (continued)

Loans and advances to customers, on and off balance – Asset Quality (continued)

		Bank			
RON thousands	Stage 1 12- month ECL	Stage 2 - Lifetime ECL	Stage 3 - Lifetime ECL	Of which: POCI financial assets	Total
As of 31st of December 2021					
Gross exposure	34,324,996	10,418,508	1,816,010	16,248	46,559,514
On balance	20,518,605	6,914,914	1,599,622	16,248	29,033,141
Off balance	13,806,391	3,503,594	216,388	-	17,526,373
Allowance for impairment	(152,443)	(323,066)	(1,329,089)	(856)	(1,804,598)
On balance	(136,959)	(273,961)	(1,194,648)	(856)	(1,605,568)
Off balance	(15,484)	(49,105)	(134,441)	-	(199,030)
Carrying amount	34,172,553	10,095,442	486,921	15,392	44,754,916
On balance	20,381,646	6,640,953	404,974	15,392	27,427,573
Off balance*	13,790,907	3,454,489	81,947	-	17,327,343
As of 31st of December 2020					
Gross exposure	27,375,882	9,154,752	2,013,115	22,967	38,543,749
On balance	15,422,207	6,685,083	1,733,525	22,967	23,840,815
Off balance	11,953,675	2,469,669	279,590	-	14,702,934
Allowance for impairment	(96,791)	(325,637)	(1,308,010)	(3,519)	(1,730,438)
On balance	(85,501)	(287,651)	(1,181,123)	(3,519)	(1,554,275)
Off balance	(11,290)	(37,986)	(126,887)	-	(176,163)
Carrying amount	27,279,091	8,829,115	705,105	19,448	36,813,311
On balance	15,336,706	6,397,432	552,402	19,448	22,286,540
Off balance*	11,942,385	2,431,683	152,703	-	14,526,771

^{*)} Carrying amount for off balance includes the provisions booked in balance sheet in line "Provisions".

- Loans and advances to banks at amortised cost from asset quality point of view are disclosed in note 21.
- Financial assets at fair value through other comprehensive income from asset quality point of view are disclosed in note 24

4. RISK MANAGEMENT (continued)

c) Credit risk (continued)

(iii) Exposure to credit risk (continued)

• Lease receivables, on and off balance – Assets Quality

UCLC (Unicredit Leasing Corporation)						
In RON thousands	Stage 1 12- month ECL	Stage 2 - Lifetime ECL	Stage 3 - Lifetime ECL	Of which: POCI financial assets	Total	
As of 31st of December 2021						
Gross exposure	3,518,946	317,482	305,909	-	4,142,337	
On balance	3,377,023	315,599	305,686	-	3,998,308	
Off balance	141,923	1,883	223	-	144,029	
Allowance for impairment	(56,383)	(32,507)	(188,066)	-	(276,956)	
On balance	(55,467)	(32,495)	(188,044)	-	(276,006)	
Off balance	(916)	(12)	(22)	-	(950)	
Carrying amount	3,462,563	284,975	117,843	-	3,865,381	
On balance	3,321,556	283,104	117,642	-	3,722,302	
Off balance*	141,007	1,871	201	-	143,079	
As of 31st of December 2020						
Gross exposure	3,224,802	333,497	339,997	-	3,898,296	
On balance	3,134,267	333,132	338,193	-	3,805,592	
Off balance	90,535	365	1,804	-	92,704	
Allowance for impairment	(69,929)	(45,178)	(175,947)	-	(291,054)	
On balance	(68,893)	(45,176)	(175,709)	-	(289,778)	
Off balance	(1,036)	(2)	(238)	-	(1,276)	
Carrying amount	3,154,873	288,319	164,050	-	3,607,242	
On balance	3,065,374	287,956	162,484	-	3,515,814	
Off balance*	89,499	363	1,566	-	91,428	

 $[\]hbox{*) Carrying amount for off balance includes the provisions booked in balance sheet in line "Provisions".}$

4. RISK MANAGEMENT (continued)

c) Credit risk (continued)

(iii) Exposure to credit risk (continued)

Loan portfolio is assessed for credit risk based on internal rating models. Customers are assigned with a certain rating notch which indicates the one-year probability of default. Rating notches are mapped to the UniCredit Group wide Master Scale. The Master Scale provides a standard rating scale for the entire UniCredit Group loan portfolio and also ensures comparability with rating scales from external rating agencies, based on the one-year probabilities of default assigned to each rating notch (calibration).

The Master Scale contains 10 rating classes, which are subdivided in 27 rating notches. Customers in the rating notches 1+ to 8 are expected to default only with a low probability and are defined as non-impaired customers. Rating notches 8-, 9 and 10 contains impaired customers in accordance with regulatory definitions for impaired clients.

The Group's overall risk exposure is disclosed according to the amount of identifiable impairment into four main categories: individually significant impaired, other impaired loans, past due but not impaired and neither past due nor individually impaired according to the internal rating of the Group and the past due status.

Impaired loans (including leasing receivables)

Loans and receivables are impaired and impairment adjustment incur whether an objective impairment evidence exist as a result of:

- one or many triggers which appeared after initial recognition of the investment (default events);
- that default event has an impact on estimated future cash flow of the asset which can be reliable measured.

Individually significant impaired loans

Individually significant impaired loans comprise significant private individuals (more than EUR 250,000) which have at least one default event, as defined in the Bank's internal procedures, and significant corporate clients (more than EUR 1 million) with grade 8-, 9 or 10, as defined in the internal rating of the Bank; these two categories are individually assessed by the Group.

For all of them, the collaterals are divided between property, goods, and assignment of receivables and other. Other collateral includes pledge on stocks, machinery, cash and financial risk insurance.

Neither past due nor individually impaired

It includes all exposures not classified in the above categories and considered to be all performing.

Other impaired loans

Other impaired loans include all private individuals' exposures which are more than 90 days overdue and corporate and business clients' exposures with grade 8-, 9 and 10 which are not individually significant.

Past due but not impaired loans

Loans for which contractual interest or principal payments are past due but the Group believes that impairment is not appropriate on the basis of the level of security/collateral available and / or the stage of collection of amounts owed to the Group.

Allowances for impairment

The Group establishes an allowance for impairment losses based on the internal methodology as described in note 3g (i).

Restructured exposures are loan contracts for which restructuring measures have been applied, these are closely monitored by the Group.

4. RISK MANAGEMENT (continued)

c) Credit risk (continued)

(iii) Exposure to credit risk (continued)

Allowances for impairment (continued)

Any replacement operation of assets given to debtor that is facing or about to face financial difficulties in meeting financial commitments represents a concession granted to the borrower (forbearance), which wouldn't have been granted if the debtor wouldn't be in financial difficulties.

A concession refers to one of the following actions:

- a change in previous terms and conditions of a contract under which it is considered that the debtor cannot meet due to the financial difficulties ("problem asset"), in order to allow a sufficient capacity to service the debt, which would have not been granted if the debtor had not been in financial difficulty;
- a total or partial refinancing of a contract related to a problem asset, which would have not been granted the debtor had not been in financial difficulty.

A concession may generate a loss for the lender.

The replacement operations of the performing assets, that have been found objective evidence of impairment, lead to consider these exposures as problem assets only if there is a negative impact on the estimated future cash flows of the financial asset or group of financial assets that can be reliably estimated.

Collateral

To a large degree, the Group's exposure is in the form of traditional loans to non-financial companies and households. These loans may be secured by collateral (e.g., a mortgage on property or a charge over securities, movable property or receivables) or guarantees (usually provided by individuals or legal entities). Any form of collateral serves only as additional security for the secured loan and as such is taken into account at the time the creditworthiness of the entity requesting the credit facility is assessed. In order to protect against fluctuations in the market value of assets assigned to the Group as collateral, the value of the collateral should generally provide an adequate margin in excess of the current value of such assets, and this margin is properly adjusted as a function of the intrinsic characteristics of these assets.

When assessing collateral, special emphasis is placed on the enforceability of the collateral and its appropriateness. With regard to the former, as required by the BIS III Capital Accord the collateral obtained must be valid, effective and binding for the collateral provider, and it must be enforceable with respect to third parties in all jurisdictions, including in the event of the insolvency or receivership of the borrower and/or the collateral provider.

Due to the importance of this requirement, including for the purposes of mitigating the capital requirement for credit risk, the application procedure and related processes governing this area are particularly strict, to ensure that the documents obtained are complete and according to the procedure at a standalone level.

With regard to appropriateness, collateral is said to be appropriate when it is qualitatively and quantitatively sufficient with respect to the amount and nature of the credit facility, provided there are no significant risk elements associated with the provider of security.

The tables below present for the Group the breakdown of loans to customers by business segment and asset quality types, including also the allocated collaterals for the respective asset quality classes, separately for on balance sheet exposures and off balance sheet exposures.

The value of collaterals presented in the following tables from this chapter represents the market value capped at individual loan exposure level and further more adjusted (haircuts applied) as per internal procedure. The value of collaterals disclosed in the narrative disclosures under the above mentioned tables represents market value of collaterals before any haircuts applied.

4. RISK MANAGEMENT (continued)

c) Credit risk (continued)

2021		Group			
RON thousands	Total out of which*:	Corporate	SME	Private Individuals	Private banking
Individually significant impaired loans					
Stage 3	1,340,354	1,076,531	177,271	66,318	20,234
Gross amount	1,340,354	1,076,531	177,271	66,318	20,234
Allowance for impairment	(1,110,874)	(879,639)	(153,324)	(58,230)	(19,681)
Carrying amount	229,480	196,892	23,947	8,088	553
Fair value of collateral	239,311	180,140	36,046	21,454	1,671
Property	199,533	151,866	25,713	20,578	1,376
Goods	22,477	18,728	3,749	-	-
Assignment of receivables	4,058	3,883	175	-	-
Other collateral	13,243	5,663	6,409	876	295
Other impaired loans					
Stage 3	420,970	28,248	90,217	302,241	264
Gross amount	420,970	28,248	90,217	302,241	264
Allowance for impairment	(191,512)	(16,632)	(51,043)	(123,701)	(136)
Carrying amount	229,458	11,616	39,174	178,540	128
Fair value of collateral	208,682	18,282	41,682	148,712	6
Property	188,310	14,668	30,455	143,187	-
Goods	6,798	3,163	3,361	274	-
Assignment of receivables	343	343	-	-	-
Other collateral	13,231	108	7,866	5,251	6
Past due but not impaired					
Stage 1	2,074,800	282,450	95,371	1,696,967	12
Stage 2	1,151,246	385,091	83,369	681,393	1,393
Gross amount	3,226,046	667,541	178,740	2,378,360	1,405
Allowance for impairment	(188,589)	(6,573)	(7,538)	(174,435)	(43)
Carrying amount	3,037,457	660,968	171,202	2,203,925	1,362
Neither past due nor impaired					
Stage 1	20,021,336	12,641,917	2,344,063	5,020,695	14,661
Stage 2	6,255,763	4,269,216	650,916	1,303,180	32,451
Gross amount	26,277,099	16,911,133	2,994,979	6,323,875	47,112
Allowance for impairment	(378,084)	(271,449)	(54,776)	(51,419)	(440)
Carrying Amount	25,899,015	16,639,684	2,940,203	6,272,456	46,672
Total carrying amount	29,395,410	17,509,160	3,174,526	8,663,009	48,715

^{*} Out of the total gross receivables of RON thousands 31,264,469 as at December 31, 2021, there are loans in amount of RON thousands 126,181 for which the Group has not recognized a loss allowance because of the collateral value. These collaterals held as security have a total market value in amount of RON thousands 875,093 as at December 31, 2021 and represent mainly immovable properties, movables assets (equipment and vehicles) and cash collaterals, which can be subject to a real guarantee/mortgage.

4. RISK MANAGEMENT (continued)

c) Credit risk (continued)

2020		Group			
RON thousands	Total out of which*:	Corporate	SME	Private Individuals	Private banking
Individually significant impaired loans					
Stage 3	1,390,535	1,107,641	190,556	72,244	20,094
Gross amount	1,390,535	1,107,641	190,556	72,244	20,094
Allowance for impairment	(1,049,462)	(819,346)	(150,379)	(64,736)	(15,001)
Carrying amount	341,073	288,295	40,177	7,508	5,093
Fair value of collateral	287,947	207,864	53,076	12,815	14,192
Property	187,107	126,717	34,625	11,936	13,829
Goods	40,804	37,045	3,759	-	-
Assignment of receivables	29,946	29,946	-	-	-
Other collateral	30,090	14,156	14,692	879	363
Other impaired loans					
Stage 3	533,618	55,168	114,011	364,406	33
Gross amount	533,618	55,168	114,011	364,406	33
Allowance for impairment	(265,519)	(33,799)	(61,608)	(170,099)	(13)
Carrying amount	268,099	21,369	52,403	194,307	20
Fair value of collateral	206,741	24,696	33,552	148,470	23
Property	189,969	18,840	25,949	145,157	23
Goods	8,316	2,519	5,490	307	-
Assignment of receivables	1,417	1,417	-	-	-
Other collateral	7,039	1,920	2,113	3,006	-
Past due but not impaired					
Stage 1	557,194	305,920	161,802	89,472	-
Stage 2	652,983	285,844	99,401	266,611	1,127
Gross amount	1,210,177	591,764	261,203	356,083	1,127
Allowance for impairment	(68,946)	(14,025)	(10,831)	(44,049)	(41)
Carrying amount	1,141,231	577,739	250,372	312,034	1,086
Neither past due nor impaired					
Stage 1	17,463,713	9,113,407	2,092,561	6,238,609	19,136
Stage 2	6,433,621	4,387,691	524,923	1,487,537	33,470
Gross amount	23,897,334	13,501,098	2,617,484	7,726,146	52,606
Allowance for impairment	(418,422)	(253,502)	(49,164)	(115,425)	(331)
Carrying Amount	23,478,912	13,247,596	2,568,320	7,610,721	52,275
Total carrying amount	25,229,315	14,134,999	2,911,272	8,124,570	58,474

^{*} Out of the total gross receivables of RON thousands 27,031,664 as at December 31, 2020, there are loans in amount of RON thousands 218,155 for which the Group has not recognized a loss allowance because of the collateral value. These collaterals held as security have a total market value in amount of RON thousands 1,077,720 as at December 31, 2020 and represent mainly immovable properties, movables assets (equipment and vehicles) and cash collaterals, which can be subject to a real guarantee/mortgage.

4. RISK MANAGEMENT (continued)

c) Credit risk (continued)

2021		Group			
RON thousands	Total out of which:	Corporate	SME	Private Individuals	Private banking
Off balance - Loan commitments					
Stage 1	10,429,316	8,968,262	1,190,257	266,243	4,554
Stage 2	2,517,928	2,188,099	202,259	123,135	4,435
Stage 3	100,189	82,356	13,929	3,552	352
Gross amount	13,047,433	11,238,717	1,406,445	392,930	9,341
Allowance for impairment	(84,383)	(74,760)	(6,862)	(2,757)	(4)
Carrying amount*	12,963,050	11,163,957	1,399,583	390,173	9,337
Off balance - Letters of credit					
Stage 1	128,853	128,781	72	-	-
Stage 2	109,831	109,831	-	-	-
Stage 3	464	464	-	-	-
Gross amount	239,148	239,076	72	-	-
Allowance for impairment	(2,201)	(2,199)	(2)	-	-
Carrying amount*	236,947	236,877	70	-	-
Off balance - Guarantees issued					
Stage 1	3,647,297	3,587,000	59,154	839	304
Stage 2	975,694	944,815	23,044	2,048	5,787
Stage 3	118,294	108,200	9,567	527	-
Gross amount	4,741,285	4,640,015	91,765	3,414	6,091
Allowance for impairment	(110,062)	(102,124)	(7,571)	(211)	(156)
Carrying amount*	4,631,223	4,537,891	84,194	3,203	5,935
Total carrying amount	17,831,220	15,938,725	1,483,847	393,376	15,272

^{*)} Carrying amount for off balance includes the provisions booked in balance sheet in line "Provisions".

4. RISK MANAGEMENT (continued)

c) Credit risk (continued)

2020		Group			
RON thousands	Total out of which:	Corporate	SME	Private Individuals	Private banking
Off balance - Loan commitments					
Stage 1	9,517,088	8,155,417	1,035,308	322,415	3,948
Stage 2	1,515,983	1,269,874	164,124	77,353	4,632
Stage 3	143,735	104,640	32,397	6,461	237
Gross amount	11,176,806	9,529,931	1,231,829	406,229	8,817
Allowance for impairment	(67,636)	(60,492)	(4,380)	(2,762)	(2)
Carrying amount*	11,109,170	9,469,439	1,227,449	403,467	8,815
Off balance - Letters of credit					
Stage 1	58,352	58,216	136	-	-
Stage 2	49,992	49,992	-	-	-
Stage 3	1,001	1,001	-	-	-
Gross amount	109,345	109,209	136	-	-
Allowance for impairment	(1,706)	(1,705)	(1)	-	-
Carrying amount*	107,639	107,504	135	-	-
Off balance - Guarantees issued					
Stage 1	2,903,563	2,844,183	58,237	854	289
Stage 2	930,821	901,777	21,016	2,286	5,742
Stage 3	151,841	147,345	3,346	420	730
Gross amount	3,986,225	3,893,305	82,599	3,560	6,761
Allowance for impairment	(106,115)	(102,547)	(3,054)	(166)	(348)
Carrying amount*	3,880,110	3,790,758	79,545	3,394	6,413
Total carrying amount	15,096,919	13,367,701	1,307,129	406,861	15,228

^{*)} Carrying amount for off balance includes the provisions booked in balance sheet in line "Provisions".

4. RISK MANAGEMENT (continued)

c) Credit risk (continued)

(iii) Exposure to credit risk (continued)

The tables below present for the Bank the breakdown of loans to customers by business segment and asset quality types, including also the allocated collaterals for the respective asset quality classes, separately for on balance sheet exposures and off balance sheet exposures.

2021	Bank					
RON thousands	Total out of which*:	Corporate	SME	Private Individuals	Private banking	
Individually significant impaired loans						
Stage 3	1,296,527	1,076,531	133,444	66,318	20,234	
Gross amount	1,296,527	1,076,531	133,444	66,318	20,234	
Allowance for impairment	(1,070,627)	(879,639)	(113,077)	(58,230)	(19,681)	
Carrying amount	225,900	196,892	20,367	8,088	553	
Fair value of collateral	236,213	180,140	32,948	21,454	1,671	
Property	199,533	151,866	25,713	20,578	1,376	
Goods	19,379	18,728	651	-	-	
Assignment of receivables	4,058	3,883	175	-	-	
Other collateral	13,243	5,663	6,409	876	295	
Other impaired loans						
Stage 3	303,095	28,248	83,884	190,699	264	
Gross amount	303,095	28,248	83,884	190,699	264	
Allowance for impairment	(124,021)	(16,632)	(48,743)	(58,510)	(136)	
Carrying amount	179,074	11,616	35,141	132,189	128	
Fair value of collateral	206,018	18,282	39,292	148,438	6	
Property	188,310	14,668	30,455	143,187	-	
Goods	4,321	3,163	1,158	-	-	
Assignment of receivables	343	343	-	-	-	
Other collateral	13,044	108	7,679	5,251	6	
Past due but not impaired						
Stage 1	400,358	282,450	67,638	50,258	12	
Stage 2	710,949	385,091	77,672	246,793	1,393	
Gross amount	1,111,307	667,541	145,310	297,051	1,405	
Allowance for impairment	(35,140)	(6,573)	(7,338)	(21,186)	(43)	
Carrying amount	1,076,167	660,968	137,972	275,865	1,362	
Neither past due nor impaired						
Stage 1	20,118,247	13,412,049	1,659,988	5,031,549	14,661	
Stage 2	6,203,965	4,269,216	599,361	1,302,937	32,451	
Gross amount	26,322,212	17,681,265	2,259,349	6,334,486	47,112	
Allowance for impairment	(375,780)	(275,158)	(48,812)	(51,370)	(440)	
Carrying amount	25,946,432	17,406,107	2,210,537	6,283,116	46,672	
Total carrying amount	27,427,573	18,275,583	2,404,017	6,699,258	48,715	

^{*} Out of the total gross receivables of RON thousands 29,033,141 as at December 31, 2021, there are loans in amount of RON thousands 125,994 for which the Bank has not recognized a loss allowance because of the collateral value. These collaterals held as security have a total market value in amount of RON thousands 871,730 as at December 31, 2021 and represent mainly immovable properties, movables assets (equipment and vehicles) and cash collaterals, which can be subject to a real guarantee/mortgage.

4. RISK MANAGEMENT (continued)

c) Credit risk (continued)

2020	Bank					
RON thousands	Total out of which*:	Corporate	SME	Private Individuals	Private banking	
Individually significant impaired loans						
Stage 3	1,355,689	1,107,641	155,710	72,244	20,094	
Gross amount	1,355,689	1,107,641	155,710	72,244	20,094	
Allowance for impairment	(1,018,565)	(819,346)	(119,482)	(64,736)	(15,001)	
Carrying amount	337,124	288,295	36,228	7,508	5,093	
Fair value of collateral	285,956	207,864	51,085	12,815	14,192	
Property	187,107	126,717	34,625	11,936	13,829	
Goods	38,813	37,045	1,768	-	-	
Assignment of receivables	29,946	29,946	-	-	-	
Other collateral	30,090	14,156	14,692	879	363	
Other impaired loans						
Stage 3	377,836	55,168	100,835	221,800	33	
Gross amount	377,836	55,168	100,835	221,800	33	
Allowance for impairment	(162,558)	(33,799)	(56,684)	(72,062)	(13)	
Carrying amount	215,278	21,369	44,151	149,738	20	
Fair value of collateral	201,207	24,696	28,376	148,112	23	
Property	189,969	18,840	25,949	145,157	23	
Goods	3,173	2,519	654	-	-	
Assignment of receivables	1,417	1,417	-	-	-	
Other collateral	6,648	1,920	1,773	2,955	-	
Past due but not impaired						
Stage 1	410,106	264,158	64,433	81,515	-	
Stage 2	572,985	285,844	78,851	207,163	1,127	
Gross amount	983,091	550,002	143,284	288,678	1,127	
Allowance for impairment	(47,026)	(13,649)	(8,750)	(24,586)	(41)	
Carrying amount	936,065	536,353	134,534	264,092	1,086	
Neither past due nor impaired						
Stage 1	15,012,101	9,055,244	1,404,418	4,533,303	19,136	
Stage 2	6,112,098	4,387,691	462,195	1,228,742	33,470	
Gross amount	21,124,199	13,442,935	1,866,613	5,762,045	52,606	
Allowance for impairment	(326,126)	(252,183)	(32,382)	(41,230)	(331)	
Carrying amount	20,798,073	13,190,752	1,834,231	5,720,815	52,275	
Total carrying amount	22,286,540	14,036,769	2,049,144	6,142,153	58,474	

^{*} Out of the total gross receivables of RON thousands 23,840,815 as at December 31, 2020, there are loans in amount of RON thousands 216,272 for which the Bank has not recognized a loss allowance because of the collateral value. These collaterals held as security have a total market value in amount of RON thousands 1,069,009 as at December 31, 2020 and represent mainly immovable properties, movables assets (equipment and vehicles) and cash collaterals, which can be subject to a real guarantee/mortgage.

4. RISK MANAGEMENT (continued)

c) Credit risk (continued)

2021		Bank			
RON thousands	Total out of which:	Corporate	SME	Private Individuals	Private banking
Off balance - Loan commitments					
Stage 1	10,028,908	9,109,822	810,260	104,272	4,554
Stage 2	2,418,069	2,188,099	159,661	65,874	4,435
Stage 3	97,630	82,356	13,929	993	352
Gross amount	12,544,607	11,380,277	983,850	171,139	9,341
Allowance for impairment	(81,058)	(74,677)	(6,284)	(93)	(4)
Carrying amount*	12,463,549	11,305,600	977,566	171,046	9,337
Off balance - Letters of credit					
Stage 1	128,853	128,781	72	-	-
Stage 2	109,831	109,831	-	-	-
Stage 3	464	464	-	-	-
Gross amount	239,148	239,076	72	-	-
Allowance for impairment	(2,201)	(2,199)	(2)	-	-
Carrying amount*	236,947	236,877	70	-	-
Off balance - Guarantees issued					
Stage 1	3,648,630	3,588,333	59,154	839	304
Stage 2	975,694	944,815	23,044	2,048	5,787
Stage 3	118,294	108,200	9,567	527	-
Gross amount	4,742,618	4,641,348	91,765	3,414	6,091
Allowance for impairment	(115,771)	(107,833)	(7,571)	(211)	(156)
Carrying amount*	4,626,847	4,533,515	84,194	3,203	5,935
Total carrying amount	17,327,343	16,075,992	1,061,830	174,249	15,272

^{*)} Carrying amount for off balance includes the provisions booked in balance sheet in line "Provisions".

4. RISK MANAGEMENT (continued)

c) Credit risk (continued)

2020		Bank			
RON thousands	Total out of which:	Corporate	SME	Private Individuals	Private banking
Off balance - Loan commitments					
Stage 1	8,986,587	8,094,678	778,763	109,198	3,948
Stage 2	1,488,856	1,269,874	142,295	72,055	4,632
Stage 3	126,748	104,640	21,023	848	237
Gross amount	10,602,191	9,469,192	942,081	182,101	8,817
Allowance for impairment	(63,766)	(60,317)	(3,381)	(66)	(2)
Carrying amount*	10,538,425	9,408,875	938,700	182,035	8,815
Off balance - Letters of credit					
Stage 1	63,153	63,017	136	-	-
Stage 2	49,992	49,992	-	-	-
Stage 3	1,001	1,001	-	-	-
Gross amount	114,146	114,010	136	-	-
Allowance for impairment	(1,706)	(1,705)	(1)	-	-
Carrying amount*	112,440	112,305	135	-	-
Off balance - Guarantees issued					
Stage 1	2,903,935	2,844,555	58,237	854	289
Stage 2	930,821	901,777	21,016	2,286	5,742
Stage 3	151,841	147,345	3,346	420	730
Gross amount	3,986,597	3,893,677	82,599	3,560	6,761
Allowance for impairment	(110,691)	(107,123)	(3,054)	(166)	(348)
Carrying amount*	3,875,906	3,786,554	79,545	3,394	6,413
Total carrying amount	14,526,771	13,307,734	1,018,380	185,429	15,228

^{*)} Carrying amount for off balance includes the provisions booked in balance sheet in line "Provisions".

4. RISK MANAGEMENT (continued)

c) Credit risk (continued)

(iii) Exposure to credit risk (continued)

The tables below present the breakdown of **lease receivables** by business segment and asset quality types, including also the allocated collaterals for the respective asset quality classes, separately for on balance sheet exposures and off balance sheet exposures.

2021	UCLC (Unicredit Leasing Corporation)					
RON thousands	Total out of which*:	Corporate	SME	Private Individuals		
Individually significant impaired loans						
Stage 3	234,548	48,615	184,730	1,203		
Gross amount	234,548	48,615	184,730	1,203		
Allowance for impairment	(162,241)	(30,653)	(130,385)	(1,203)		
Carrying amount	72,307	17,962	54,345	-		
Fair value of collateral	69,832	17,662	52,170	-		
Property	37,767	-	37,767	-		
Vehicles and equipment	32,065	17,662	14,403	-		
Other impaired loans						
Stage 3	71,138	-	69,399	1,739		
Gross amount	71,138	-	69,399	1,739		
Allowance for impairment	(25,804)	-	(24,939)	(865)		
Carrying amount	45,334	-	44,460	874		
Fair value of collateral	42,586	-	41,733	853		
Property	-	-	-	-		
Vehicles and equipment	42,586	-	41,733	853		
Past due but not impaired						
Stage 1	64,569	335	60,832	3,402		
Stage 2	27,798	-	27,183	615		
Gross amount	92,367	335	88,015	4,017		
Allowance for impairment	(834)	(2)	(811)	(21)		
Carrying amount	91,533	333	87,204	3,996		
Neither past due nor impaired						
Stage 1	3,312,454	210,171	3,029,153	73,130		
Stage 2	287,801	457	285,688	1,656		
Gross amount	3,600,255	210,628	3,314,841	74,786		
Allowance for impairment	(87,127)	(7,705)	(79,037)	(385)		
Carrying Amount	3,513,128	202,923	3,235,804	74,401		
Total carrying amount	3,722,302	221,218	3,421,813	79,271		

^{*} Out of the total gross receivables of RON thousands 3,998,308 as at December 31, 2021, there are lease receivables in amount of RON thousands 17,977 for which UniCredit Leasing has not recognized a loss allowance because of the collateral value. These collaterals held as security have a total market value in amount of RON thousands 50,702 as at December 31, 2021 and they represent Asset Property, Cash Collaterals and Immovable Mortgages.

4. RISK MANAGEMENT (continued)

c) Credit risk (continued)

2020	UCLC (Unicredit Leasing Corporation)					
RON thousands	Total out of which*:	Corporate	SME	Private Individuals		
Individually significant impaired loans						
Stage 3	224,407	55,408	168,045	954		
Gross amount	224,407	55,408	168,045	954		
Allowance for impairment	(144,223)	(33,630)	(109,639)	(954)		
Carrying amount	80,184	21,778	58,406	-		
Fair value of collateral	78,602	21,067	57,535	-		
Property	51,231	-	51,231	-		
Vehicles and equipment	27,246	21,067	6,179	-		
Other collateral	125	-	125	-		
Other impaired loans						
Stage 3	113,786	2,633	108,376	2,777		
Gross amount	113,786	2,633	108,376	2,777		
Allowance for impairment	(31,486)	(742)	(29,813)	(931)		
Carrying amount	82,300	1,891	78,563	1,846		
Fair value of collateral	70,574	1,613	67,488	1,473		
Vehicles and equipment	70,494	1,613	67,408	1,473		
Other collateral	80	-	80	-		
Past due but not impaired						
Stage 1	134,458	2,928	127,063	4,467		
Stage 2	19,735	-	19,010	725		
Gross amount	154,193	2,928	146,073	5,192		
Allowance for impairment	(3,125)	(16)	(3,026)	(83)		
Carrying amount	151,068	2,912	143,047	5,109		
Neither past due nor impaired						
Stage 1	2,999,809	254,404	2,671,031	74,374		
Stage 2	313,397	1,703	310,907	787		
Gross amount	3,313,206	256,107	2,981,938	75,161		
Allowance for impairment	(110,944)	(9,281)	(101,066)	(597)		
Carrying Amount	3,202,262	246,826	2,880,872	74,564		
Total carrying amount	3,515,814	273,407	3,160,888	81,519		

^{*} Out of the total gross receivables of RON thousands 3,805,592 as at December 31, 2020, there are lease receivables in amount of RON thousands 21,553 for which UniCredit Leasing has not recognized a loss allowance because of the collateral value. These collaterals held as security have a total market value in amount of RON thousands 52,121 as at December 31, 2020 and they represent Asset Property, Cash Collaterals and Immovable Mortgages.

4. RISK MANAGEMENT (continued)

c) Credit risk (continued)

2021	UCLC (Unicredit Leasing Corporation)							
RON thousands	Total out of which:	Corporate	SME	Private Individuals				
Off balance - Loan commitments								
Stage 1	141,923	49,914	90,518	1,491				
Stage 2	1,883	-	1,883	-				
Stage 3	223	-	223	-				
Gross amount	144,029	49,914	92,624	1,491				
Allowance for impairment	(950)	(426)	(517)	(7)				
Carrying amount*	143,079	49,488	92,107	1,484				

^{*)} Carrying amount for off balance includes the provisions booked in balance sheet in line Provisions.

2020	UCLC (Unicredit Leasing Corporation)						
RON thousands	Total out of which:	Corporate	SME	Private Individuals			
Off balance - Loan commitments							
Stage 1	90,536	13,656	76,021	859			
Stage 2	365	-	365	-			
Stage 3	1,805	110	1,695	-			
Gross amount	92,706	13,766	78,081	859			
Allowance for impairment	(1,276)	(220)	(1,052)	(4)			
Carrying amount*	91,430	13,546	77,029	855			

^{*)} Carrying amount for off balance includes the provisions booked in balance sheet in line Provisions.

4. RISK MANAGEMENT (continued)

c) Credit risk (continued)

(iii) Exposure to credit risk (continued)

The tables below present the breakdown of loans and advances to customers by risk grades, separately for on balance sheet exposures and off balance sheet exposures.

2021			Group		
RON thousands					
Loans and advances to customers at amortized cost (on balance)	Stage 1 12- month ECL	Stage 2 - Lifetime ECL	Stage 3 - Lifetime ECL	Of which: POCI financial assets	Total
Grades 1-3 : performing (low risk)	2,301,796	553,545	-	-	2,855,341
Grades 4-6: performing (medium risk)	19,121,195	4,663,419	-	-	23,784,614
Grades 7-8 : performing (in observation & substandard)	665,729	2,170,101	-	16,248	2,835,830
Grade 8 : impaired	-	-	1,645,163	-	1,645,163
Grade 9: impaired	-	-	56,510	-	56,510
Grade 10: impaired	-	-	59,651	-	59,651
Unrated	7,415	19,945	-	-	27,360
Total gross amount	22,096,135	7,407,010	1,761,324	16,248	31,264,469
Loss allowance	(199,632)	(367,041)	(1,302,386)	(856)	(1,869,059)
Carrying amount	21,896,503	7,039,969	458,938	15,392	29,395,410

2020			Group		
RON thousands					
Loans and advances to customers at amortized cost (on balance)	Stage 1 12- month ECL	Stage 2 - Lifetime ECL	Stage 3 - Lifetime ECL	Of which: POCI financial assets	Total
Grades 1-3 : performing (low risk)	1,358,143	62,324	-	-	1,420,467
Grades 4-6: performing (medium risk)	15,896,255	4,645,397	-	-	20,541,652
Grades 7-8 : performing (in observation & substandard)	762,103	2,366,718	5	19,861	3,128,826
Grade 8 : impaired	-	-	1,629,348	3,106	1,629,348
Grade 9: impaired	-	-	113,853	-	113,853
Grade 10: impaired	-	-	180,947	-	180,947
Unrated	4,406	12,165	-	-	16,571
Total gross amount	18,020,907	7,086,604	1,924,153	22,967	27,031,664
Loss allowance	(132,275)	(355,093)	(1,314,981)	(3,519)	(1,802,349)
Carrying amount	17,888,632	6,731,511	609,172	19,448	25,229,315

4. RISK MANAGEMENT (continued)

c) Credit risk (continued)

2021			Group		
RON thousands					
Loans and advances to customers at amortized cost (off balance)	Stage 1 12- month ECL	Stage 2 - Lifetime ECL	Stage 3 - Lifetime ECL	Of which: POCI financial assets	Total
Grades 1-3 : performing (low risk)	4,765,176	1,156,604	(492)	-	5,921,288
Grades 4-6: performing (medium risk)	9,064,424	1,762,167	-	-	10,826,591
Grades 7-8 : performing (in observation & substandard)	372,869	676,451	-	-	1,049,320
Grade 8 : impaired	-	-	209,326	-	209,326
Grade 9: impaired	-	-	516	-	516
Grade 10: impaired	-	-	9,597	-	9,597
Unrated	2,997	8,231	-	-	11,228
Total gross amount	14,205,466	3,603,453	218,947	-	18,027,866
Loss allowance	(16,836)	(44,742)	(135,068)	-	(196,646)
Carrying amount*	14,188,630	3,558,711	83,879	-	17,831,220

^{*)} Carrying amount for off balance includes the provisions booked in balance sheet in line Provisions.

2020			Group		
RON thousands					
Loans and advances to customers at amortized cost (off balance)	Stage 1 12- month ECL	Stage 2 - Lifetime ECL	Stage 3 - Lifetime ECL	Of which: POCI financial assets	Total
Grades 1-3 : performing (low risk)	4,078,561	427,916	5,613	-	4,512,090
Grades 4-6: performing (medium risk)	8,104,170	1,390,569	-	-	9,494,739
Grades 7-8 : performing (in observation & substandard)	292,025	669,985	-	-	962,010
Grade 8 : impaired	-	-	261,068	-	261,068
Grade 9: impaired	-	-	29,699	-	29,699
Grade 10: impaired	-	-	197	-	197
Unrated	4,247	8,326	-	-	12,573
Total gross amount	12,479,003	2,496,796	296,577	-	15,272,376
Loss allowance	(13,437)	(33,869)	(128,152)	-	(175,458)
Carrying amount*	12,465,566	2,462,927	168,425	-	15,096,918

^{*)} Carrying amount for off balance includes the provisions booked in balance sheet in line Provisions.

4. RISK MANAGEMENT (continued)

c) Credit risk (continued)

2021			Bank		
RON thousands Loans and advances to customers at amortized cost (on balance)	Stage 1 12- month ECL	Stage 2 - Lifetime ECL	Stage 3 - Lifetime ECL	Of which: POCI financial assets	Total
Grades 1-3 : performing (low risk)	2,299,273	551,443	-	-	2,850,716
Grades 4-6: performing (medium risk)	17,729,611	4,440,000	-	-	22,169,611
Grades 7-8 : performing (in observation & substandard)	482,306	1,903,526	-	16,248	2,385,832
Grade 8 : impaired	-	-	1,546,313	-	1,546,313
Grade 9: impaired	-	-	25,045	-	25,045
Grade 10: impaired	-	-	28,264	-	28,264
Unrated	7,415	19,945	-	-	27,360
Total gross amount	20,518,605	6,914,914	1,599,622	16,248	29,033,141
Loss allowance	(136,959)	(273,961)	(1,194,648)	(856)	(1,605,568)
Carrying amount	20,381,646	6,640,953	404,974	15,392	27,427,573

2020 RON thousands			Bank		
Loans and advances to customers at amortized cost (on balance)	Stage 1 12- month ECL	Stage 2 - Lifetime ECL	Stage 3 - Lifetime ECL	Of which: POCI financial assets	Total
Grades 1-3 : performing (low risk)	1,273,946	56,334	-	-	1,330,280
Grades 4-6: performing (medium risk)	13,635,666	4,477,206	-	-	18,112,872
Grades 7-8 : performing (in observation & substandard)	508,189	2,139,378	-	19,861	2,647,567
Grade 8 : impaired	-	-	1,578,521	3,106	1,578,521
Grade 9: impaired	-	-	38,845	-	38,845
Grade 10: impaired	-	-	116,159	-	116,159
Unrated	4,406	12,165	-	-	16,571
Total gross amount	15,422,207	6,685,083	1,733,525	22,967	23,840,815
Loss allowance	(85,501)	(287,651)	(1,181,123)	(3,519)	(1,554,275)
Carrying amount	15,336,706	6,397,432	552,402	19,448	22,286,540

4. RISK MANAGEMENT (continued)

c) Credit risk (continued)

2021			Bank		
RON thousands					
Loans and advances to customers at amortized cost (off balance)	Stage 1 12- month ECL	Stage 2 - Lifetime ECL	Stage 3 - Lifetime ECL	Of which: POCI financial assets	Total
Grades 1-3 : performing (low risk)	4,670,710	1,152,257	-	-	5,822,967
Grades 4-6: performing (medium risk)	8,770,941	1,676,028	-	-	10,446,969
Grades 7-8 : performing (in observation & substandard)	361,743	667,078	-	-	1,028,821
Grade 8 : impaired	-	-	206,784	-	206,784
Grade 9: impaired	-	-	8	-	8
Grade 10: impaired	-	-	9,596	-	9,596
Unrated	2,997	8,231	-	-	11,228
Total gross amount	13,806,391	3,503,594	216,388		17,526,373
Loss allowance	(15,484)	(49,105)	(134,441)	-	(199,030)
Carrying amount*	13,790,907	3,454,489	81,947	-	17,327,343

^{*)} Carrying amount for off balance includes the provisions booked in balance sheet in line Provisions.

2020 RON thousands			Bank		
Loans and advances to customers at amortized cost (off balance)	Stage 1 12- month ECL	Stage 2 - Lifetime ECL	Stage 3 - Lifetime ECL	Of which: POCI financial assets	Total
Grades 1-3 : performing (low risk)	4,026,374	427,133	-	-	4,453,507
Grades 4-6: performing (medium risk)	7,674,343	1,368,079	-	-	9,042,422
Grades 7-8 : performing (in observation & substandard)	248,711	666,131	-	-	914,842
Grade 8 : impaired	-	-	249,694	-	249,694
Grade 9: impaired	-	-	29,699	-	29,699
Grade 10: impaired	-	-	197	-	197
Unrated	4,247	8,326	-	-	12,573
Total gross amount	11,953,675	2,469,669	279,590	-	14,702,934
Loss allowance	(11,290)	(37,986)	(126,887)	-	(176,163)
Carrying amount*	11,942,385	2,431,683	152,703	-	14,526,771

^{*)} Carrying amount for off balance includes the provisions booked in balance sheet in line Provisions.

4. RISK MANAGEMENT (continued)

c) Credit risk (continued)

2021 In RON thousands	UCLC (Unicredit Leasing Corporation)					
Lease receivables (on balance)	Stage 1 12- month ECL	Stage 2 - Lifetime ECL	Stage 3 - Lifetime ECL	Of which: POCI financial assets	Total	
Grades 1-3 : performing (low risk)	24,472	-	-	-	24,472	
Grades 4-6: performing (medium risk)	2,915,221	264,749	-	-	3,179,970	
Grades 7-8 : performing (in observation & substandard)	437,330	50,850	-	-	488,180	
Grade 8 : impaired	-	-	247,101	-	247,101	
Grade 10: impaired	-	-	58,585	-	58,585	
Total gross amount	3,377,023	315,599	305,686	-	3,998,308	
Loss allowance	(55,467)	(32,495)	(188,044)	-	(276,006)	
Carrying amount	3,321,556	283,104	117,642	-	3,722,302	

2020	UCLC (Unicredit Leasing Corporation)				
In RON thousands Lease receivables (on balance)	Stage 1 12- month ECL	Stage 2 - Lifetime ECL	Stage 3 - Lifetime ECL	Of which: POCI financial assets	Total
Grades 1-3 : performing (low risk)	13,848	-	-	-	13,848
Grades 4-6: performing (medium risk)	2,304,637	274,368	-	-	2,579,005
Grades 7-8 : performing (in observation & substandard)	815,782	58,764	-	-	874,546
Grade 8 : impaired	-	-	235,749	-	235,749
Grade 10: impaired	-	-	102,444	-	102,444
Total gross amount	3,134,267	333,132	338,193	-	3,805,592
Loss allowance	(68,893)	(45,176)	(175,709)	-	(289,778)
Carrying amount	3,065,374	287,956	162,484	-	3,515,814

4. RISK MANAGEMENT (continued)

c) Credit risk (continued)

2021	UCLC (Unicredit Leasing Corporation)					
In RON thousands Lease receivables (off balance)	Stage 1 12- month ECL	Stage 2 - Lifetime ECL	Stage 3 - Lifetime ECL	Of which: POCI financial assets	Total	
Grades 1-3 : performing (low risk)	7,302	-	-	-	7,302	
Grades 4-6: performing (medium risk)	125,172	702	-	-	125,874	
Grades 7-8 : performing (in observation & substandard)	9,449	1,181	-	-	10,630	
Grade 8 : impaired	-	-	223	-	223	
Total gross amount	141,923	1,883	223	-	144,029	
Loss allowance	(916)	(12)	(22)	-	(950)	
Carrying amount*	141,007	1,871	201	-	143,079	

^{*)} Carrying amount for off balance includes the provisions booked in balance sheet in line Provisions.

2020 In RON thousands	UCLC (Unicredit Leasing Corporation)					
Lease receivables (off balance)	Stage 1 12- month ECL	Stage 2 - Lifetime ECL	Stage 3 - Lifetime ECL	Of which: POCI financial assets	Total	
Grades 1-3 : performing (low risk)	257	-	-	-	257	
Grades 4-6: performing (medium risk)	79,821	259	-	-	80,080	
Grades 7-8 : performing (in observation & substandard)	10,457	106	-	-	10,563	
Grade 8 : impaired	-	-	1,725	-	1,725	
Grade 10: impaired	-	-	79	-	79	
Total gross amount	90,535	365	1,804	-	92,704	
Loss allowance	(1,035)	(2)	(238)	-	(1,275)	
Carrying amount*	89,500	363	1,566	-	91,429	

^{*)} Carrying amount for off balance includes the provisions booked in balance sheet in line Provisions.

4. RISK MANAGEMENT (continued)

c) Credit risk (continued)

(iii) Exposure to credit risk (continued)

The tables below present the breakdown of loans and advances to banks by risk grades, separately for on balance sheet exposures and off balance sheet exposures.

2021			Group/Bank		
RON thousands					
Loans and advances to banks at amortized cost	Stage 1 12- month ECL	Stage 2 - Lifetime ECL	Stage 3 - Lifetime ECL	Of which: POCI financial assets	Total
Grades 1-8 : performing	492,871	829	-	-	493,700
Total gross amount	492,871	829	-	-	493,700
Loss allowance	(89)	-	-	-	(89)
Carrying amount	492,782	829	-	-	493,611
Gross amount - off balance	2,157,289	86,206	-	-	2,243,495
Loss allowance - off balance	(211)	(23)	-	-	(234)
Carrying amount - off balance	2,157,078	86,183	-	-	2,243,261

2020			Group/Bank		
RON thousands					
Loans and advances to banks at amortized cost	Stage 1 12- month ECL	Stage 2 - Lifetime ECL	Stage 3 - Lifetime ECL	Of which: POCI financial assets	Total
Grades 1-8 : performing	212,187	-	-	-	212,187
Total gross amount	212,187	-	-	-	212,187
Loss allowance	(57)	-	-	-	(57)
Carrying amount	212,130	-	-	-	212,130
Gross amount - off balance	1,791,306	46,824	-	-	1,838,130
Loss allowance - off balance	(172)	(30)	-	-	(202)
Carrying amount - off balance	1,791,134	46,794	-	-	1,837,928

The two tables above are the same also for the Bank.

4. RISK MANAGEMENT (continued)

c) Credit risk (continued)

(iii) Exposure to credit risk (continued)

The tables below present the breakdown of financial assets at fair value through other comprehensive income by risk grades.

2021			Group		
RON thousands					
Financial assets at fair value through other comprehensive income	Stage 1 12- month ECL	Stage 2 - Lifetime ECL	Stage 3 - Lifetime ECL	Of which: POCI financial assets	Total
Grades 1-8 : performing	1,678,030	-	-	-	1,678,030
Total gross amount	1,678,030	-	-	-	1,678,030
Loss allowance	(615)	-	-	-	(615)
Carrying amount	1,677,415	-	-	-	1,677,415

2020			Group		
RON thousands					
Financial assets at fair value through other comprehensive income	Stage 1 12- month ECL	Stage 2 - Lifetime ECL	Stage 3 - Lifetime ECL	Of which: POCI financial assets	Total
Grades 1-8 : performing	3,022,925	-	-	-	3,022,925
Total gross amount	3,022,925	-	-	-	3,022,925
Loss allowance	(2,552)	-	-	-	(2,552)
Carrying amount	3,020,373	-	-	-	3,020,373

2021			Bank		
RON thousands					
Financial assets at fair value through other comprehensive income	Stage 1 12- month ECL	Stage 2 - Lifetime ECL	Stage 3 - Lifetime ECL	Of which: POCI financial assets	Total
Grades 1-8 : performing	1,675,684	-	-	-	1,675,684
Total gross amount	1,675,684	-	-	-	1,675,684
Loss allowance	(615)	-	-	-	(615)
Carrying amount	1,675,069	-	-	-	1,675,069

2020			Bank		
RON thousands					
Financial assets at fair value through other comprehensive income	Stage 1 12- month ECL	Stage 2 - Lifetime ECL	Stage 3 - Lifetime ECL	Of which: POCI financial assets	Total
Grades 1-8 : performing	3,020,579	-	-	-	3,020,579
Total gross amount	3,020,579	-	-	-	3,020,579
Loss allowance	(2,552)	-	-	-	(2,552)
Carrying amount	3,018,027	-	-	-	3,018,027

4. RISK MANAGEMENT (continued)

c) Credit risk (continued)

(iii) Exposure to credit risk (continued)

The tables below present the breakdown of debt instruments at amortized cost by risk grades.

2021			Group/Bank		
RON thousands					
Debt instruments at amortized cost	Stage 1 12- month ECL	Stage 2 - Lifetime ECL	Stage 3 - Lifetime ECL	Of which: POCI financial assets	Total
Grades 1-8 : performing	7,952,791	-	-	-	7,952,791
Total gross amount	7,952,791	-	-	-	7,952,791
Loss allowance	(2,162)	-	-	-	(2,162)
Carrying amount	7,950,629	-	-	-	7,950,629

2020			Group/Bank		
RON thousands					
Debt instruments at amortized cost	Stage 1 12- month ECL	Stage 2 - Lifetime ECL	Stage 3 - Lifetime ECL	Of which: POCI financial assets	Total
Grades 1-8 : performing	6,153,873	-	-	-	6,153,873
Total gross amount	6,153,873	-	-	-	6,153,873
Loss allowance	(5,735)	-	-	-	(5,735)
Carrying amount	6,148,138	-	-	-	6,148,138

The table above is the same also for the Bank.

4. RISK MANAGEMENT (continued)

c) Credit risk (continued)

(iii) Exposure to credit risk (continued)

• Concentration of credit risk related to loans and advances to customers

The Group monitors concentrations of credit risk by sector of activity, client segment, products, ratings, geographical area on a quarterly basis. An analysis of concentrations of credit risk by industry at the reporting date is shown below:

RON thousands	Group		
Loans to customers at amortized	2021	2020	
Private entities (including individ	duals)	9,139,809	8,592,739
	G Commerce - wholesale and retail	1,385,982	1,306,236
	C Manufacturing	567,837	515,541
SME	A Agriculture - forestry - fisheries	470,136	422,895
SIME	F Construction and civil engineering	254,176	182,684
	H Transport and storage services	443,591	444,495
	Other services	319,485	311,406
Total SME		3,441,207	3,183,257
	C Manufacturing	5,111,940	4,534,381
	G Commerce - wholesale and retail	5,040,812	3,973,897
Corporato	K Financial and insurance institutions	1,498,211	770,510
Corporate	L Real estate	1,733,698	1,751,353
	A Agriculture - forestry - fisheries	1,244,011	1,079,336
	Other services	4,054,781	3,146,191
Total Corporate		18,683,453	15,255,668
Total		31,264,469	27,031,664
Allowance for impairment		(1,869,059)	(1,802,349)
Carrying amount		29,395,410	25,229,315

4. RISK MANAGEMENT (continued)

c) Credit risk (continued)

(iii) Exposure to credit risk (continued)

• Concentration of credit risk related to loans and advances to customers (continued)

RON thousands	Group		
Loans to customers at amortized co	st - OFF balance	2021	2020
Private entities (including individual	s)	411,776	425,371
Loans commitments			
	G Commerce - wholesale and retail	822,443	660,458
	C Manufacturing	202,028	178,381
SME	F Construction and civil engineering	119,667	107,129
SIVIL	A Agriculture - forestry - fisheries	97,817	107,738
	H Transport and storage services	50,420	53,396
	Other industries	114,070	124,726
Total SME		1,406,445	1,231,828
	G Commerce - wholesale and retail	3,168,536	2,652,868
	C Manufacturing	2,808,030	2,671,977
	D Production and supply of electricity, gas,	1,406,382	1,326,094
Corporate	steam and air conditioning	1,700,302	
	K Financial and insurance institutions	763,552	458,596
	F Construction and civil engineering	847,493	650,704
	Other industries	2,244,724	1,769,691
Total Corporate		11,238,717	9,529,930
Total loans commitments		12,645,162	10,761,758
Letters of credit			
SME	C Manufacturing	72	-
	Other industries	-	136
Total SME		72	136
	G Commerce - wholesale and retail	180,503	93,037
	C Manufacturing	33,713	12,806
Corporate	F Construction and civil engineering	20,600	170
Corporate	H Transport and storage services	3,796	3,195
	M Professional, scientific and technical	464	
	activities	404	
Total Corporate		239,076	109,208
Total letters of credit		239,148	109,344
Financial guarantees			
	G Commerce - wholesale and retail	31,053	26,937
	F Construction and civil engineering	16,443	13,431
SME	C Manufacturing	15,018	12,003
SIVIE	N Administrative and support service activities	5,868	6,551
	J Information and communication	4,857	4,310
	Other industries	18,526	19,367
Total SME		91,765	82,599
	D Production and supply of electricity, gas,	1,428,139	793,680
	steam and air conditioning		
	G Commerce - wholesale and retail	1,313,753	1,195,289
Corporate	F Construction and civil engineering	809,609	812,330
	C Manufacturing	294,234	235,265
	J Information and communication	250,233	172,330
	Other Industries	544,047	684,410
Total Corporate		4,640,015	3,893,304
Total financial guarantees		4,731,780	3,975,903
TOTAL Off balance sheet exposure		18,027,866	15,272,376
for loans to customers			
Allowance for impairment		(196,646)	(175,458)
Carrying amount		17,831,220	15,096,918

4. RISK MANAGEMENT (continued)

c) Credit risk (continued)

(iii) Exposure to credit risk (continued)

• Concentration of credit risk related to loans and advances to customers (continued)

RON thousands	Bank		
Loans to customers at amortize	2021	2020	
Private entities (including indivi	duals)	6,957,569	6,418,585
	G Commerce - wholesale and retail	1,046,779	888,870
	C Manufacturing	558,231	503,417
SME	A Agriculture - forestry - fisheries	293,729	275,067
SIME	F Construction and civil engineering	250,051	178,033
	H Transport and storage services	159,059	115,755
	Other services	314,138	305,299
Total SME		2,621,987	2,266,441
	C Manufacturing	5,111,872	4,533,906
	G Commerce - wholesale and retail	4,959,045	3,904,754
Corporato	K Financial and insurance institutions	2,371,772	770,510
Corporate	L Real estate	1,733,698	1,751,353
	A Agriculture - forestry - fisheries	1,237,248	1,072,905
	Other services	4,039,950	3,122,361
Total Corporate		19,453,585	15,155,789
Total		29,033,141	23,840,815
Allowance for impairment		(1,605,568)	(1,554,275)
Carrying amount		27,427,573	22,286,540

4. RISK MANAGEMENT (continued)

c) Credit risk (continued)

(iii) Exposure to credit risk (continued)

• Concentration of credit risk related to loans and advances to customers (continued)

RON thousands	Bank		
Loans to customers at amortized co	ost - OFF balance	2021	2020
Private entities (including individua	ls)	189,985	201,242
Loan commitments			
	G Commerce - wholesale and retail	404,721	372,262
	C Manufacturing	197,910	177,430
SME	F Construction and civil engineering	119,667	107,129
SIVIE	A Agriculture - forestry - fisheries	97,817	107,738
	H Transport and storage services	50,420	53,396
	Other industries	113,315	124,125
Total SME		983,850	942,080
	G Commerce - wholesale and retail	3,096,290	2,548,237
	C Manufacturing	2,808,030	2,671,977
	D Production and supply of electricity, gas,	1,406,382	1,326,094
Corporate	steam and air conditioning	1,400,362	1,320,094
	K Financial and insurance institutions	977,358	458,596
	F Construction and civil engineering	847,493	650,704
	Other industries	2,244,724	1,813,584
Total Corporate		11,380,277	9,469,192
Total loans commitments		12,364,127	10,411,272
Letters of credit			
SME	C Manufacturing	72	-
SIME	Other industries	-	136
Total SME		72	136
	G Commerce - wholesale and retail	180,503	93,037
	C Manufacturing	33,713	12,806
	F Construction and civil engineering	20,600	170
Corporate	H Transport and storage services	3,796	3,195
	M Professional, scientific and technical	46.4	
	activities	464	-
	Other industries	-	4,801
Total Corporate		239,076	114,009
Total letters of credit		239,148	114,145
Financial guarantees			•
_	G Commerce - wholesale and retail	31,053	26,937
	F Construction and civil engineering	16,443	13,431
	C Manufacturing	15,018	12,003
SME	N Administrative and support service activities	5,868	6,551
	J Information and communication	4,857	4,310
	Other industries	18,526	19,367
Total SME	out.c. moodenes	91,765	82,599
	D Production and supply of electricity, gas,		-
	steam and air conditioning	1,428,139	793,680
	G Commerce - wholesale and retail	1,313,753	1,195,289
Corporate	F Construction and civil engineering	809,609	812,330
	C Manufacturing	294,234	235,265
	J Information and communication	250,233	172,330
	Other Industries	545,380	684,782
Total Corporate		4,641,348	3,893,676
Total financial guarantees		4,733,113	3,976,275
TOTAL Off balance sheet exposure			
for loans to customers		17,526,373	14,702,934
Allowance for impairment		(199,030)	(176,163)
Carrying amount		17,327,343	14,526,771

4. RISK MANAGEMENT (continued)

c) Credit risk (continued)

(iii) Exposure to credit risk (continued)

• Concentration of credit risk related to lease receivables

RON thousands	UCLC (Unicredit Leasing Corporation)		
Lease receivables at amortized	2021	2020	
Private entities (including indivi	iduals)	81,745	84,084
	F Construction and civil engineering	607,972	497,635
	G Commerce - wholesale and retail	587,642	570,378
	H Transport and storage services	557,818	546,227
SME	C Manufacturing	504,201	496,453
	M Professional, scientific and technical activities	245,785	223,107
	Other services	1,153,567	1,070,632
Total SME		3,656,985	3,404,432
	C Manufacturing	120,770	153,539
	G Commerce - wholesale and retail	77,090	70,880
Corporate	A Agriculture - forestry - fisheries	18,507	13,244
Corporate	H Transport and storage services	17,598	40,516
	J Information and communication	14,308	18,881
	Other services	11,305	20,016
Total Corporate		259,578	317,076
Total		3,998,308	3,805,592
Allowance for impairment		(276,006)	(289,778)
Carrying amount		3,722,302	3,515,814

RON thousands UCLC (Unicredit Leasing Corporation)						
Lease receivables at amortized	2021	2020				
Private entities (including indivi	duals)	53	859			
Loan commitments						
	C Manufacturing	15,720	16,591			
	G Commerce - wholesale and retail	13,544	6,068			
SME	A Agriculture - forestry - fisheries	13,483	6,174			
SIVIE	F Construction and civil engineering	9,900	9,977			
	L Real estate	8,740	10,469			
	Other Industries	32,675	28,802			
Total SME		94,062	78,081			
	G Commerce - wholesale and retail	34,490	6,205			
Corporato	C Manufacturing	7,957	7,560			
Corporate	N Administrative and support service activities	7,171	-			
	A Agriculture - forestry - fisheries	296	-			
Total Corporate		49,914	13,765			
Total		144,029	92,705			
Allowance for impairment		(950)	(1,276)			
Carrying amount		143,079	91,429			

4. RISK MANAGEMENT (continued)

c) Credit risk (continued)

(iii) Exposure to credit risk (continued)

The movements of on balance exposures of the Group's financial assets are summarized in the below tables.

2021		Group			
RON thousands Loans and advances to customers at amortized cost (on balance)	Stage 1 12- month ECL	Stage 2 - Lifetime ECL	Stage 3 - Lifetime ECL	Of which: POCI Financial Assets	Total
Gross amount as at 31 December 2020	18,020,907	7,086,604	1,924,153	22,967	27,031,664
Changes in the gross amount					
-Transfer to stage 1	2,045,733	(2,038,839)	(6,894)	-	-
-Transfer to stage 2	(2,377,961)	2,442,536	(64,575)	-	-
-Transfer to stage 3	(222,478)	(248,552)	471,030	-	-
-Changes due to modifications that did not result in derecognition	(710,364)	(490,437)	(78,779)	-	(1,279,580)
New financial assets originated or purchased	8,371,432	1,541,766	104,256	(1)	10,017,454
Financial assets that have been derecognized	(3,150,788)	(964,684)	(413,823)	(2,846)	(4,529,295)
Write-offs	-	-	(190,524)	-	(190,524)
Other changes	119,654	78,616	16,480	(3,872)	214,750
Gross amount as at 31 December 2021	22,096,135	7,407,010	1,761,324	16,248	31,264,469
Loss allowance as at 31 December 2021	(199,632)	(367,041)	(1,302,386)	(856)	(1,869,059)
Carrying amount as at 31 December 2021	21,896,503	7,039,969	458,938	15,392	29,395,410

The movements of the Group's loss allowances of financial assets are summarized as follows:

2021		Group			
RON thousands Loss allowance – Loans and advances to customers at amortized cost (on balance)	Stage 1 12- month ECL	Stage 2 - Lifetime ECL	Stage 3 - Lifetime ECL	Of which: POCI Financial Assets	Total
Loss allowance as at 31 December 2020	(132,275)	(355,093)	(1,314,981)	(3,519)	(1,802,349)
Changes in the loss allowance					
-Transfer to stage 1	(60,133)	56,034	4,099	-	-
-Transfer to stage 2	22,042	(54,466)	32,424	-	-
-Transfer to stage 3	4,422	32,040	(36,462)	-	-
-Increases due to change in credit risk	(2,706)	(48,710)	(188,812)	-	(240,228)
-Decreases due to change in credit risk	29,637	23,178	140	-	52,955
-Write-offs	-	-	190,518	-	190,518
-Changes due to modifications that did not result in derecognition	12,376	7,941	(113,212)	(443)	(92,895)
New financial assets originated or purchased	(100,187)	(96,324)	(84,456)	-	(280,967)
Financial assets that have been derecognized	28,269	70,904	221,090	3,106	320,263
Foreign exchange and other movements	(1,077)	(2,545)	(12,734)	-	(16,356)
Loss allowance as at 31 December 2021	(199,632)	(367,041)	(1,302,386)	(856)	(1,869,059)

4. RISK MANAGEMENT (continued)

c) Credit risk (continued)

(iii) Exposure to credit risk (continued)

The movements of on balance exposures of the Group's financial assets are summarized as follows:

2020		Group			
RON thousands Loans and advances to customers at amortized cost (on balance)	Stage 1 12- month ECL	Stage 2 - Lifetime ECL	Stage 3 - Lifetime ECL	Of which: POCI Financial Assets	Total
Gross amount as at 31 December 2019	22,314,886	3,429,467	1,888,498	25,265	27,632,851
Changes in the gross amount					
-Transfer to stage 1	518,903	(508,556)	(10,347)	-	-
-Transfer to stage 2	(3,957,045)	3,987,215	(30,170)	-	-
-Transfer to stage 3	(450,176)	(220,400)	670,575	-	(1)
-Changes due to modifications that did not result in derecognition	(1,512,140)	(375,862)	(210,593)	-	(2,098,595)
New financial assets originated or purchased	4,021,084	1,177,118	75,004	-	5,273,206
Financial assets that have been derecognized	(3,005,099)	(421,014)	(163,183)	(1,324)	(3,589,296)
Write-offs	-	-	(288,973)	-	(288,973)
Other changes	90,494	18,636	(6,658)	(974)	102,472
Gross amount as at 31 December 2020	18,020,907	7,086,604	1,924,153	22,967	27,031,664
Loss allowance as at 31 December 2020	(132,275)	(355,093)	(1,314,981)	(3,519)	(1,802,349)
Carrying amount as at 31 December 2020	17,888,632	6,731,511	609,172	19,448	25,229,315

The movements of the Group's loss allowances of financial assets are summarized as follows:

2020		Group			
RON thousands Loss allowance – Loans and advances to customers at amortized cost (on balance)	Stage 1 12- month ECL	Stage 2 - Lifetime ECL	Stage 3 - Lifetime ECL	Of which: POCI Financial Assets	Total
Loss allowance as at 31 December 2019	(120,093)	(50,554)	(1,448,399)	(4,106)	(1,619,046)
Changes in the loss allowance					
-Transfer to stage 1	(10,535)	6,481	4,054	-	-
-Transfer to stage 2	28,733	(43,900)	15,166	-	(1)
-Transfer to stage 3	7,812	9,042	(16,854)	-	-
-Increases due to change in credit risk	(2,786)	(154,110)	(338,417)	-	(495,313)
-Decreases due to change in credit risk	5,797	10,106	968	-	16,871
-Write-offs	-	-	268,315	-	268,315
-Changes due to modifications that did not result in derecognition	(34,392)	(75,615)	97,257	327	(12,750)
New financial assets originated or purchased	(30,846)	(69,707)	(51,481)	-	(152,034)
Financial assets that have been derecognized	20,995	9,627	129,344	-	159,966
Foreign exchange and other movements	3,040	3,537	25,066	260	31,643
Loss allowance as at 31 December 2020	(132,275)	(355,093)	(1,314,981)	(3,519)	(1,802,349)

4. RISK MANAGEMENT (continued)

c) Credit risk (continued)

(iii) Exposure to credit risk (continued)

The movements, for Group, in loan commitments, letters of credit and financial guarantees of financial assets are summarized as follows:

2021		Group			
RON thousands Loan commitments, letters of credit and financial guarantees	Stage 1 12- month ECL	Stage 2 - Lifetime ECL	Stage 3 - Lifetime ECL	Of which: POCI Financial Assets	Total
Gross amount as at 31 December 2020	12,479,003	2,496,796	296,577	-	15,272,376
Changes in the gross amount					
-Transfer to stage 1	566,476	(566,467)	(9)	-	-
-Transfer to stage 2	(1,355,268)	1,359,806	(4,538)	-	-
-Transfer to stage 3	(26,963)	(16,371)	43,334	-	-
-Changes due to modifications that did not result in derecognition	(2,333,187)	(521,568)	(150,358)	-	(3,005,113)
New financial assets originated or purchased	4,805,223	805,377	32,392	-	5,642,992
Write-offs	(35,565)	(1,061)	-	-	(36,626)
Other changes	105,747	46,941	1,549	-	154,237
Gross amount as at 31 December 2021	14,205,466	3,603,453	218,947	-	18,027,866
Loss allowance as at 31 December 2021	(16,836)	(44,742)	(135,068)	-	(196,646)
Carrying amount as at 31 December 2021	14,188,630	3,558,711	83,879	-	17,831,220

The movements, for Group, in loss allowances for off balance exposures is summarized as follows:

2021 RON thousands Loss allowance – Loan commitments, letters of credit and financial quarantees	Stage 1 12- month ECL	Group Stage 2 - Lifetime ECL	Stage 3 - Lifetime ECL	Of which: POCI Financial Assets	Total
Loss allowance as at 31 December 2020	(13,437)	(33,869)	(128,152)	-	(175,458)
Changes in the loss allowance					
-Transfer to stage 1	(3,037)	2,962	75	-	-
-Transfer to stage 2	1,833	(4,575)	2,742	-	-
-Transfer to stage 3	102	401	(503)	-	-
-Increases due to change in credit risk	(396)	(10,900)	(20,248)	-	(31,544)
-Decreases due to change in credit risk	1,981	2,816	4	-	4,801
-Changes due to modifications that did not result in derecognition	436	11,240	27,645	-	39,321
New financial assets originated or purchased	(4,671)	(11,306)	(17,711)	-	(33,688)
Financial assets that have been derecognized	226	(2,084)	158	-	(1,700)
Foreign exchange and other movements	127	573	922	-	1,622
Loss allowance as at 31 December 2021	(16,836)	(44,742)	(135,068)	-	(196,646)

4. RISK MANAGEMENT (continued)

c) Credit risk (continued)

(iii) Exposure to credit risk (continued)

The movements, for Group, in off balance sheet exposures are summarized as follows:

2020		Group			
RON thousands Loan commitments, letters of credit and financial guarantees	Stage 1 12- month ECL	Stage 2 - Lifetime ECL	Stage 3 - Lifetime ECL	Of which: POCI Financial Assets	Total
Gross amount as at 31 December 2019	12,167,252	1,606,574	226,420	-	14,000,246
Changes in the gross amount					
-Transfer to stage 1	291,095	(291,008)	(87)	-	-
-Transfer to stage 2	(606,934)	644,672	(37,738)	-	-
-Transfer to stage 3	(60,417)	(64,338)	124,755	-	-
-Changes due to modifications that did not result in derecognition	(1,935,474)	829,768	39,100	-	(1,066,606)
New financial assets originated or purchased	2,600,030	664,622	39,070	-	3,303,722
Other changes	23,451	(893,494)	(94,943)	-	(964,986)
Gross amount as at 31 December 2020	12,479,003	2,496,796	296,577	-	15,272,376
Loss allowance as at 31 December 2020	(13,437)	(33,869)	(128,152)	-	(175,458)
Carrying amount as at 31 December 2020	12,465,566	2,462,927	168,425	-	15,096,918

The movements, for Group, in loss allowances for off balance exposures is summarized as follows:

2020 RON thousands		Group		Of which:	
Loss allowance – Loan commitments, letters of credit and financial guarantees	Stage 1 12- month ECL	Stage 2 - Lifetime ECL	Stage 3 - Lifetime ECL	POCI Financial Assets	Total
Loss allowance as at 31 December 2019	(12,787)	(8,578)	(132,815)	-	(154,180)
Changes in the loss allowance					
-Transfer to stage 1	(1,214)	1,109	3	-	(102)
-Transfer to stage 2	490	(22,119)	21,629	-	-
-Transfer to stage 3	37	1,744	(1,781)	-	-
-Increases due to change in credit risk	(246)	(3,788)	(22,513)	-	(26,547)
-Decreases due to change in credit risk	1,069	19,483	1,732	-	22,284
-Changes due to modifications that did not result in derecognition	806	(8,820)	33,191	-	25,177
New financial assets originated or purchased	(2,122)	(6,917)	(10,826)	-	(19,865)
Foreign exchange and other movements	530	(5,983)	(16,772)	-	(22,225)
Loss allowance as at 31 December 2020	(13,437)	(33,869)	(128,152)	-	(175,458)

4. RISK MANAGEMENT (continued)

c) Credit risk (continued)

(iii) Exposure to credit risk (continued)

The tables below presents, for Group and Bank, the analysis of the movements during the year per class of assets:

2021	Group/Bank		5.1.	
RON thousands Stage 1 - 12 month ECL		Loans and advances to banks	Debt and equity investment securities at FVTOCI*	Debt instruments at amortized cost
Gross amount as at 31 December 2020		212,187	3,022,925	6,153,873
Changes in the gross amount				
Changes due to modifications that did not result in derecog	nition	209,978	(151,962)	1,887,234
New financial assets originated or purchased		76,643	1,211,940	61,323
Financial assets that have been derecognized		(6,809)	(2,415,064)	(149,639)
Other changes		1,701	10,191	-
Gross amount as at 31 December 2021		493,700	1,678,030	7,952,791
Loss allowance as at 31 December 2021		(89)	(615)	(2,162)
Carrying amount as at 31 December 2021		493,611	1,677,415	7,950,629

^{*} The amounts include financial assets held at FVTOCI representing equity investments held by UniCredit Leasing in UniCredit Leasing Fleet Management, which are classified entirely in Stage 1 - 12 month ECL, with a gross amount of 2,346 RON thousands as at 31 December 2020 and as at 31 December 2021.

2021	Group/Bank			
RON thousands Stage 1 - 12 month ECL		Loss allowance – Loans and advances to banks	Loss allowance – Debt and equity investment securities at FVTOCI	Loss allowance – Debt instruments at amortized cost
Loss allowance as at 31 December 2020		(57)	(2,552)	(5,735)
Changes in the loss allowance				
-Changes due to modifications that did not result in derecog	§nition	(26)	-	3,516
New financial assets originated or purchased		(8)	(50)	(17)
Financial assets that have been derecognized		2	1,993	74
Foreign exchange and other movements		-	(6)	-
Loss allowance as at 31 December 2021		(89)	(615)	(2,162)

4. RISK MANAGEMENT (continued)

c) Credit risk (continued)

(iii) Exposure to credit risk (continued)

The tables below presents, for Group and Bank, the analysis of the movements during the year per class of assets:

2020	Group/Bank		
RON thousands Stage 1 - 12 month ECL	Loans and advances to banks	Debt and equity investment securities at FVTOCI*	Debt instruments at amortized cost
Gross amount as at 31 December 2019	572,918	8,621,166	-
Changes in the gross amount			
Changes due to modifications that did not result in derecog	nition (270,936)	80,611	-
New financial assets originated or purchased	8,100	2,148,511	6,153,873
Financial assets that have been derecognized	(98,096)	(7,845,762)	-
Other changes	201	18,399	-
Gross amount as at 31 December 2020	212,187	3,022,925	6,153,873
Loss allowance as at 31 December 2020	(57)	(2,552)	(5,735)
Carrying amount as at 31 December 2020	212,130	3,020,373	6,148,138

^{*} The amounts include financial assets held at FVTOCI representing equity investments held by UniCredit Leasing in UniCredit Leasing Fleet Management, which are classified entirely in Stage 1 - 12 month ECL, with a gross amount of 2,346 RON thousands as at 31 December 2019 and as at 31 December 2020.

2020 Group/I RON thousands Stage 1 - 12 month ECL	Loss allowance – Loans and advances to banks	Loss allowance – Debt and equity investment securities at FVTOCI	Loss allowance – Debt instruments at amortized cost
Loss allowance as at 31 December 2019	(351)	(6,526)	-
Changes in the loss allowance			
-Changes due to modifications that did not result in derecognition	123	-	-
New financial assets originated or purchased	(5)	(46)	(5,735)
Financial assets that have been derecognized	173	4,032	-
Foreign exchange and other movements	3	(12)	-
Loss allowance as at 31 December 2020	(57)	(2,552)	(5,735)

4. RISK MANAGEMENT (continued)

c) Credit risk (continued)

(iii) Exposure to credit risk (continued)

The movements of on balance exposures of the Bank's financial assets are summarized as follows:

2021		Bank			
RON thousands Loans and advances to customers at amortized cost (on balance)	Stage 1 12- month ECL	Stage 2 - Lifetime ECL	Stage 3 - Lifetime ECL	Of which: POCI Financial Assets	Total
Gross amount as at 31 December 2020	15,422,207	6,685,083	1,733,525	22,967	23,840,815
Changes in the gross amount					
-Transfer to stage 1	1,959,723	(1,959,189)	(534)	-	-
-Transfer to stage 2	(2,161,905)	2,211,743	(49,838)	-	-
-Transfer to stage 3	(187,981)	(208,893)	396,874	-	-
-Changes due to modifications that did not result in derecognition	(258,589)	(385,041)	(39,280)	-	(682,910)
New financial assets originated or purchased	7,875,925	1,327,166	86,082	(1)	9,289,173
Financial assets that have been derecognized	(2,249,618)	(834,554)	(359,127)	(2,846)	(3,443,299)
Write-offs	-	-	(184,557)	-	(184,557)
Other changes	118,843	78,599	16,477	(3,872)	213,919
Gross amount as at 31 December 2021	20,518,605	6,914,914	1,599,622	16,248	29,033,141
Loss allowance as at 31 December 2021	(136,959)	(273,961)	(1,194,648)	(856)	(1,605,568)
Carrying amount as at 31 December 2021	20,381,646	6,640,953	404,974	15,392	27,427,573

The movements, for Bank, in loss allowances of financial assets are summarized as follows:

2021		Bank			
RON thousands Loss allowance – Loans and advances to customers at amortized cost (on balance)	Stage 1 12- month ECL	Stage 2 - Lifetime ECL	Stage 3 - Lifetime ECL	Of which: POCI Financial Assets	Total
Loss allowance as at 31 December 2020	(85,501)	(287,651)	(1,181,123)	(3,519)	(1,554,275)
Changes in the loss allowance					
-Transfer to stage 1	(47,164)	46,988	176	-	-
-Transfer to stage 2	16,079	(39,066)	22,987	-	-
-Transfer to stage 3	3,339	20,985	(24,324)	-	-
-Increases due to change in credit risk	(2,706)	(48,709)	(183,959)	-	(235,374)
-Decreases due to change in credit risk	28,278	23,021	118	-	51,417
-Write-offs	-	-	184,551	-	184,551
-Changes due to modifications that did not result in derecognition	(6,422)	4,485	(113,488)	(443)	(115,425)
New financial assets originated or purchased	(56,982)	(40,817)	(69,837)	-	(167,636)
Financial assets that have been derecognized	14,965	49,248	182,408	3,106	246,621
Foreign exchange and other movements	(845)	(2,445)	(12,157)	-	(15,447)
Loss allowance as at 31 December 2021	(136,959)	(273,961)	(1,194,648)	(856)	(1,605,568)

4. RISK MANAGEMENT (continued)

c) Credit risk (continued)

(iii) Exposure to credit risk (continued)

The movements of on balance exposures of the Bank's financial assets are summarized as follows:

2020		Bank			
RON thousands Loans and advances to customers at amortized cost (on balance)	Stage 1 12- month ECL	Stage 2 - Lifetime ECL	Stage 3 - Lifetime ECL	Of which: POCI Financial Assets	Total
Gross amount as at 31 December 2019	18,836,183	3,321,623	1,687,120	25,265	23,844,926
Changes in the gross amount					
-Transfer to stage 1	492,066	(486,019)	(6,047)	-	-
-Transfer to stage 2	(3,598,369)	3,620,278	(21,909)	-	-
-Transfer to stage 3	(339,063)	(189,580)	528,643	-	-
-Changes due to modifications that did not result in derecognition	(916,438)	(363,895)	(181,792)	-	(1,462,125)
New financial assets originated or purchased	3,296,398	1,092,346	64,587	-	4,453,331
Financial assets that have been derecognised	(2,420,873)	(377,062)	(66,320)	(1,324)	(2,864,255)
Write-offs	-	-	(286,272)	-	(286,272)
Other changes	72,303	67,392	15,515	(974)	155,210
Gross amount as at 31 December 2020	15,422,207	6,685,083	1,733,525	22,967	23,840,815
Loss allowance as at 31 December 2020	(85,501)	(287,651)	(1,181,123)	(3,519)	(1,554,275)
Carrying amount as at 31 December 2020	15,336,706	6,397,432	552,402	19,448	22,286,540

The movements, for Bank, in loss allowances of financial assets are summarized as follows:

2020		Bank			
RON thousands Loss allowance – Loans and advances to customers at amortized cost (on balance)	Stage 1 12- month ECL	Stage 2 - Lifetime ECL	Stage 3 - Lifetime ECL	Of which: POCI Financial Assets	Total
Loss allowance as at 31 December 2019	(49,836)	(35,658)	(1,276,169)	(4,106)	(1,361,663)
Changes in the loss allowance					
-Transfer to stage 1	(6,477)	5,460	1,017	-	-
-Transfer to stage 2	15,617	(23,811)	8,194	-	-
-Transfer to stage 3	912	3,393	(4,305)	-	-
-Increases due to change in credit risk	(2,784)	(150,094)	(330,392)	-	(483,270)
-Decreases due to change in credit risk	5,118	7,904	331	-	13,353
-Write-offs	-	-	265,614	-	265,614
-Changes due to modifications that did not result in derecognition	(37,402)	(44,276)	145,345	327	63,667
New financial assets originated or purchased	(19,605)	(56,770)	(45,833)	-	(122,208)
Financial assets that have been derecognized	8,456	2,933	44,495	-	55,884
Foreign exchange and other movements	500	3,268	10,580	260	14,348
Loss allowance as at 31 December 2020	(85,501)	(287,651)	(1,181,123)	(3,519)	(1,554,275)

4. RISK MANAGEMENT (continued)

c) Credit risk (continued)

(iii) Exposure to credit risk (continued)

The movements, for Bank, in loan commitments, letters of credit and financial guarantees of financial assets are summarized as follows:

2021		Bank			
RON thousands Loan commitments, letters of credit and financial guarantees	Stage 1 12- month ECL	Stage 2 - Lifetime ECL	Stage 3 - Lifetime ECL	Of which: POCI Financial Assets	Total
Gross amount as at 31 December 2020	11,953,675	2,469,669	279,590	-	14,702,934
Changes in the gross amount					
-Transfer to stage 1	542,585	(542,576)	(9)	-	-
-Transfer to stage 2	(1,280,221)	1,284,759	(4,538)	-	-
-Transfer to stage 3	(26,298)	(16,133)	42,431	-	-
-Changes due to modifications that did not result in derecognition	(2,288,287)	(538,774)	(134,934)	-	(2,961,995)
New financial assets originated or purchased	4,799,189	799,708	32,312	-	5,631,209
Other changes	105,748	46,941	1,536	-	154,225
Gross amount as at 31 December 2021	13,806,391	3,503,594	216,388	-	17,526,373
Loss allowance as at 31 December 2021	(15,484)	(49,105)	(134,441)	-	(199,030)
Carrying amount as at 31 December 2021	13,790,907	3,454,489	81,947	-	17,327,343

The movements, for Bank, in loss allowances for off balance exposures is summarized as follows:

2021		Bank			
RON thousands Loss allowance – Loan commitments, letters of credit and financial guarantees	Stage 1 12- month ECL	Stage 2 - Lifetime ECL	Stage 3 - Lifetime ECL	Of which: POCI Financial Assets	Total
Loss allowance as at 31 December 2020	(11,290)	(37,986)	(126,887)	-	(176,163)
Changes in the loss allowance					
-Transfer to stage 1	(2,784)	2,784	-	-	-
-Transfer to stage 2	1,387	(3,940)	2,553	-	-
-Transfer to stage 3	94	364	(458)	-	-
-Increases due to change in credit risk	(392)	(10,888)	(20,248)	-	(31,528)
-Decreases due to change in credit risk	1,970	2,814	4	-	4,788
-Changes due to modifications that did not result in derecognition	(287)	8,388	27,369	-	35,470
New financial assets originated or purchased	(4,318)	(11,214)	(17,702)	-	(33,234)
Foreign exchange and other movements	136	573	928	-	1,637
Loss allowance as at 31 December 2021	(15,484)	(49,105)	(134,441)	-	(199,030)

4. RISK MANAGEMENT (continued)

c) Credit risk (continued)

(iii) Exposure to credit risk (continued)

The movements, for Bank, in loan commitments, letters of credit and financial guarantees of financial assets are summarized as follows:

2020		Bank			
RON thousands Loan commitments, letters of credit and financial guarantees	Stage 1 12- month ECL	Stage 2 - Lifetime ECL	Stage 3 - Lifetime ECL	Of which: POCI Financial Assets	Total
Gross amount as at 31 December 2019	11,576,734	1,605,620	220,876	-	13,403,230
Changes in the gross amount					
-Transfer to stage 1	318,407	(318,320)	(87)	-	-
-Transfer to stage 2	(606,934)	644,672	(37,738)	-	-
-Transfer to stage 3	(57,205)	(64,338)	121,543	-	-
-Changes due to modifications that did not result in derecognition	(1,937,341)	835,251	36,482	-	(1,065,608)
New financial assets originated or purchased	2,600,029	664,622	39,070	-	3,303,721
Other changes	59,985	(897,838)	(100,556)	-	(938,409)
Gross amount as at 31 December 2020	11,953,675	2,469,669	279,590	-	14,702,934
Loss allowance as at 31 December 2020	(11,290)	(37,986)	(126,887)	-	(176,163)
Carrying amount as at 31 December 2020	11,942,385	2,431,683	152,703	-	14,526,771

The movements, for Bank, in loss allowances for off balance exposures is summarized as follows:

2020		Bank			
RON thousands Loss allowance – Loan commitments, letters of credit and financial guarantees	Stage 1 12- month ECL	Stage 2 - Lifetime ECL	Stage 3 - Lifetime ECL	Of which: POCI Financial Assets	Total
Loss allowance as at 31 December 2019	(10,220)	(18,316)	(149,747)	-	(178,283)
Changes in the loss allowance					
-Transfer to stage 1	(1,160)	1,157	3	-	-
-Transfer to stage 2	490	(22,119)	21,629	-	-
-Transfer to stage 3	31	1,744	(1,775)	-	-
-Increases due to change in credit risk	(246)	(3,788)	(22,043)	-	(26,077)
-Decreases due to change in credit risk	1,069	19,479	1,732	-	22,280
-Changes due to modifications that did not result in derecognition	808	(8,824)	33,181	-	25,165
New financial assets originated or purchased	(2,122)	(6,917)	(10,826)	-	(19,865)
Foreign exchange and other movements	60	(402)	959	-	617
Loss allowance as at 31 December 2020	(11,290)	(37,986)	(126,887)	-	(176,163)

4. RISK MANAGEMENT (continued)

c) Credit risk (continued)

(iii) Exposure to credit risk (continued)

The movements of on balance exposures for the lease receivables are summarized as follows:

2021	UCLC (Unicredit Leasing Corporation)						
RON thousands Loans and advances to customers at amortized cost (on balance)	Stage 1 12- month ECL	Stage 2 - Lifetime ECL	Stage 3 - Lifetime ECL	Of which: POCI Financial Assets	Total		
Gross amount as at 31 December 2020	3,134,267	333,132	338,193	-	3,805,592		
Changes in the gross amount							
-Transfer to stage 1	47,287	(37,724)	(9,563)	-	-		
-Transfer to stage 2	(117,536)	120,021	(2,485)	-	-		
-Transfer to stage 3	(102,104)	(12,439)	114,543	-	-		
-Changes due to modifications that did not result in derecognition	(714,877)	(86,636)	(99,527)	-	(901,040)		
New financial assets originated or purchased	1,453,190	24,742	19,536	-	1,497,468		
Financial assets that have been derecognized	(323,204)	(25,497)	(22,861)	-	(371,562)		
Write-offs	-	-	(32,150)	-	(32,150)		
Gross amount as at 31 December 2021	3,377,023	315,599	305,686	-	3,998,308		
Loss allowance as at 31 December 2021	(55,467)	(32,495)	(188,044)	-	(276,006)		
Carrying amount as at 31 December 2021	3,321,556	283,104	117,642	-	3,722,302		

The movements in loss allowances for lease receivables are summarized as follows:

2021	UCLC (Unicredit Leasing Corporation)						
RON thousands Loss allowance – Loans and advances to customers at amortized cost (on balance)	Stage 1 12- month ECL	Stage 2 - Lifetime ECL	Stage 3 - Lifetime ECL	Of which: POCI Financial Assets	Total		
Loss allowance as at 31 December 2020	(68,893)	(45,176)	(175,709)	-	(289,778)		
Changes in the loss allowance							
-Transfer to stage 1	(5,300)	3,767	1,533	-	-		
-Transfer to stage 2	4,650	(5,200)	550	-	-		
-Transfer to stage 3	1,779	932	(2,711)	-	-		
-Increases due to change in credit risk	(1)	(215)	(38,615)	-	(38,831)		
-Decreases due to change in credit risk	5,047	1,812	22	-	6,881		
-Write-offs	-	-	32,150	-	32,150		
-Changes due to modifications that did not result in derecognition	22,894	5,344	3,809	-	32,047		
New financial assets originated or purchased	(17,639)	(468)	(13,740)	-	(31,847)		
Financial assets that have been derecognized	3,111	7,365	7,507	-	17,983		
Foreign exchange and other movements	(1,115)	(656)	(2,840)	-	(4,611)		
Loss allowance as at 31 December 2021	(55,467)	(32,495)	(188,044)	-	(276,006)		

4. RISK MANAGEMENT (continued)

c) Credit risk (continued)

(iii) Exposure to credit risk (continued)

The movements of on balance exposures for the lease receivables are summarized as follows:

2020	UCLC (Unicredit Leasing Corporation)						
RON thousands Loans and advances to customers at amortized cost (on balance)	Stage 1 12- month ECL	Stage 2 - Lifetime ECL	Stage 3 - Lifetime ECL	Of which: POCI Financial Assets	Total		
Gross amount as at 31 December 2019	3,034,128	251,219	315,407	-	3,600,754		
Changes in the gross amount							
-Transfer to stage 1	126,892	(121,122)	(5,769)	-	1		
-Transfer to stage 2	(169,379)	246,341	(76,962)	-	-		
-Transfer to stage 3	(105,646)	(51,978)	157,624	-	-		
-Changes due to modifications that did not result in derecognition	(642,289)	(47,817)	(40,123)	-	(730,229)		
New financial assets originated or purchased	1,113,274	67,887	27,211	-	1,208,372		
Financial assets that have been derecognized	(222,713)	(11,398)	(12,539)	-	(246,650)		
Write-offs	-	-	(26,656)	-	(26,656)		
Gross amount as at 31 December 2020	3,134,267	333,132	338,193	-	3,805,592		
Loss allowance as at 31 December 2020	(68,893)	(45,176)	(175,709)	-	(289,778)		
Carrying amount as at 31 December 2020	3,065,374	287,956	162,484	-	3,515,814		

The movements in loss allowances for on balance exposures for the lease receivables are summarized as follows:

2020	ווכו כ /ווי	nicredit Leasing Co	rnoration)		
RON thousands	OCLC (OI	incredit Leasing Co	ii poration)		
Loss allowance – Loans and advances to customers at amortized cost (on balance)	Stage 1 12- month ECL	Stage 2 - Lifetime ECL	Stage 3 - Lifetime ECL	Of which: POCI Financial Assets	Total
Loss allowance as at 31 December 2019	(49,397)	(11,843)	(215,998)	-	(277,238)
Changes in the loss allowance					
-Transfer to stage 1	(5,696)	4,610	1,086	-	-
-Transfer to stage 2	2,138	(45,565)	43,427	-	-
-Transfer to stage 3	919	998	(1,917)	-	-
-Increases due to change in credit risk	(113)	(8,132)	(30,571)	-	(38,816)
-Decreases due to change in credit risk	1,516	22,644	20	-	24,180
-Write-offs	-	-	26,656	-	26,656
-Changes due to modifications that did not result in derecognition	13,912	(1,292)	11,489	-	24,109
New financial assets originated or purchased	(32,678)	(6,417)	(10,499)	-	(49,594)
Financial assets that have been derecognized	1,428	97	5,236	-	6,761
Foreign exchange and other movements	(922)	(276)	(4,638)	-	(5,836)
Loss allowance as at 31 December 2020	(68,893)	(45,176)	(175,709)	-	(289,778)

4. RISK MANAGEMENT (continued)

c) Credit risk (continued)

(iii) Exposure to credit risk (continued)

The movements for off balance lease receivables are summarized as follows:

2021	UCLC (Unicredit Leasing Corporation)							
RON thousands Loan commitments, letters of credit and financial guarantees	Stage 1 12- month ECL	Stage 2 - Lifetime ECL	Stage 3 - Lifetime ECL	Of which: POCI Financial Assets	Total			
Gross amount as at 31 December 2020	90,535	365	1,804	-	92,704			
Changes in the gross amount								
-Transfer to stage 1	114	-	(114)	-	-			
-Changes due to modifications that did not result in derecognition	(79,530)	(102)	(1,609)	-	(81,241)			
New financial assets originated or purchased	130,804	1,620	142	-	132,566			
Gross amount as at 31 December 2021	141,923	1,883	223	-	144,029			
Loss allowance as at 31 December 2021	(916)	(12)	(22)	-	(950)			
Carrying amount as at 31 December 2021	141,007	1,871	201	-	143,079			

The movements in loss allowance for off balance lease receivables are summarized as follows:

2021	UCLC (Unicredit Leasing Corporation)							
RON thousands Loss allowance – Loan commitments, letters of credit and financial guarantees	Stage 1 12- month ECL	Stage 2 - Lifetime ECL	Stage 3 - Lifetime ECL	Of which: POCI Financial Assets	Total			
Loss allowance as at 31 December 2020	(1,036)	(2)	(238)	-	(1,276)			
Changes in the loss allowance								
-Transfer to stage 1	(9)	-	9	-	-			
-Decreases due to change in credit risk	8	-	-	-	8			
-Changes due to modifications that did not result in derecognition	993	1	223	-	1,217			
New financial assets originated or purchased	(855)	(11)	(12)	-	(878)			
Foreign exchange and other movements	(17)	-	(4)	-	(21)			
Loss allowance as at 31 December 2021	(916)	(12)	(22)	-	(950)			

4. RISK MANAGEMENT (continued)

c) Credit risk (continued)

(iii) Exposure to credit risk (continued)

The movements for off balance lease receivables are summarized as follows:

2020	UCLC (Unicredit Leasing Corporation)						
RON thousands Loan commitments, letters of credit and financial guarantees	Stage 1 12- month ECL	Stage 2 - Lifetime ECL	Stage 3 - Lifetime ECL	Of which: POCI Financial Assets	Total		
Gross amount as at 31 December 2019	124,611	-	957	-	125,568		
Changes in the gross amount							
-Transfer to stage 1	185	-	(185)	-	-		
-Transfer to stage 2	(254)	254	-	-	-		
-Transfer to stage 3	(112)	-	112	-	-		
-Changes due to modifications that did not result in derecognition	(107,174)	5	(549)	-	(107,718)		
New financial assets originated or purchased	73,279	106	1,469	-	74,854		
Gross amount as at 31 December 2020	90,535	365	1,804	-	92,704		
Loss allowance as at 31 December 2020	(1,036)	(2)	(238)	-	(1,276)		
Carrying amount as at 31 December 2020	89,499	363	1,566	-	91,428		

The movements in loss allowance for off balance lease receivables are summarized as follows:

2020	UCLC (Unicredit Leasing Corporation)						
RON thousands Loss allowance – Loan commitments, letters of credit and financial guarantees	Stage 1 12- month ECL	Stage 2 - Lifetime ECL	Stage 3 - Lifetime ECL	Of which: POCI Financial Assets	Total		
Loss allowance as at 31 December 2019	(927)	-	(133)	-	(1,060)		
Changes in the loss allowance							
-Transfer to stage 1	1	-	(1)	-	-		
-Transfer to stage 3	(16)	-	16	-	-		
-Increases due to change in credit risk	-	-	(8)	-	(8)		
-Decreases due to change in credit risk	15	-	1	-	16		
-Write-offs	-	-	-	-	-		
-Changes due to modifications that did not result in derecognition	803	(1)	95	-	897		
New financial assets originated or purchased	(895)	(1)	(205)	-	(1,101)		
Foreign exchange and other movements	(17)	-	(3)	-	(20)		
Loss allowance as at 31 December 2020	(1,036)	(2)	(238)	-	(1,276)		

4. RISK MANAGEMENT (continued)

d) Liquidity risk

The liquidity risk is the probability of the bank falling short of its due payments resulting from its contractual relations with clients and third parties. Under normal conditions of market functioning, the liquidity risk may materialize also through the need for the bank to pay a premium over market rates to be able to access liquidity. Among the main potential generators of liquidity risk are liquidity mismatch risk, liquidity contingency risk, market liquidity risk.

In line with the Group's liquidity framework, the main goal of the Bank's overall liquidity management is to keep the liquidity exposure at such a level that the bank is able to honor its payment obligations on an on-going basis, but also during a crisis without jeopardizing its franchise value or its brand's name.

Hence, two main operating models for the liquidity management are defined: Going Concern Liquidity Management and the Contingent Liquidity Management.

From a liquidity risk governance perspective, the Bank keeps two layers of Managing Bodies acting as strategic decision taking functions and Operational units acting as operative liquidity management functions, i.e. Finance, Financial Risk and Markets – Treasury, respectively.

In accordance with the strategic goal of self-sufficient funding, Bank's medium and long term funding strategy is centered on:

- encouraging sticky client deposits;
- development of strategic funding through own bonds issues.

The liquidity cost benefit allocation is an important part of the liquidity management framework. Liquidity is a scarce resource and accordingly a proper management of costs and benefits is essential in order to support sound and sustainable business models. Therefore, the Bank has put in place proper funds transfer pricing mechanism.

Key measures used by the Group for measuring liquidity risk are:

- the daily short-term liquidity report, through which cash inflows and outflows mainly coming from inter-bank transactions are monitored;
- the structural liquidity ratios/gaps, used to assess the proportion of medium-long term assets sustained with stable funding;
- regulatory indicators: the Bank has to comply with the limits imposed by National Bank of Romania, such as the liquidity indicator calculated according to NBR Regulation no. 25/2011, Liquidity coverage ratio, Net stable funding ratio, Additional liquidity monitoring metrics;
- other key indicators for the management of liquidity and funding needs used to assess the liquid assets, the concentration of funding, the way in which loans to customers are financed by commercial funding.

The Group sets the limit and triggers levels for the main indicators used to measure the liquidity risk and in case a breach is observed or anticipated, specific requested actions are taken for correcting the structure of the asset and liability mix of the Group.

A regular stress testing assessment is done in order to evaluate the liquidity position of the Group. In case of a deteriorating position, liquidity stress tests are one of the main metrics in order to support management's decisions before and also during stress situations. In particular, liquidity stress test results are useful in order assess the "right" sizing and composition of a liquidity buffer on a regular basis. As such, liquidity stress testing serves as an essential tool of assessment of the liquidity risk in an on-going basis, rather than in a crisis situation only.

4. RISK MANAGEMENT (continued)

d) Liquidity risk (continued)

An analysis of financial assets and liabilities of the Group as at 31 December 2021 by residual contractual maturity at the reporting date is presented below:

31.12.2021			Gro	nb		
In RON thousands	Up to 3 months	3 months to 1 year	1-5 years	Over 5 years	No fixed maturity	Total carrying amount
Cash and cash equivalents	11,269,108	-	-	-	-	11,269,108
Financial assets at fair value through profit or loss	11,721	68,662	8,769	123,443	46,760	259,355
Derivatives assets designated as hedging instruments	11,709	-	-	540	-	12,249
Loans and advances to banks	1,040	226,827	265,744	-	-	493,611
Loans and advances to customers	3,190,105	9,267,688	10,127,086	6,810,531	-	29,395,410
Net Lease receivables	18,833	289,362	3,098,428	315,679	-	3,722,302
Debt instruments at amortized cost	86,331	633,378	3,663,909	3,567,011	-	7,950,629
Financial assets at fair value through other comprehensive income	29,868	20,589	791,938	826,591	8,429	1,677,415
Other financial assets	199,308	1,006	9,170	-	-	209,484
Total financial assets	14,818,023	10,507,512	17,965,044	11,643,795	55,189	54,989,563
Financial liabilities at fair value through profit or loss	5,934	5,609	10,314	10,272	-	32,129
Derivatives liabilities designated as hedging instruments	862	1,823	15,660	48,467	-	66,812
Deposits from banks	609,633	-	57,357	-	-	666,990
Loans from banks and other financial institutions, including subordinated liabilities	147,647	601,199	3,284,404	1,081,806	-	5,115,056
Debt securities issued	-	1,761,201	185,770	544,908	-	2,491,879
Deposits from customers	38,308,973	1,503,094	3,461	-	-	39,815,528
Other financial liabilities	465,001	-	35,898	-	-	500,899
Leasing Liabilities	22,843	35,760	103,767	6,421	-	168,791
Total financial liabilities	39,560,893	3,908,686	3,696,631	1,691,874	-	48,858,084
Liquidity surplus/ (shortfall)	(24,742,870)	6,598,826	14,268,413	9,951,921	55,189	6,131,479
Adjustment for investment securities available for refinancing*	1,639,118	(20,589)	(791,938)	(826,591)	-	-
Liquidity surplus/ (shortfall) adjusted	(23,103,752)	6,578,237	13,476,475	9,125,330	55,189	6,131,479

^{*)} As part of its liquidity management the Group holds treasury bills and bonds which can easily be converted into cash in case of increasing liquidity risk. Also, most of these securities are available for refinancing in order to ensure quick access to funds.

4. RISK MANAGEMENT (continued)

d) Liquidity risk (continued)

31.12.2021			Grou	ıρ			
In RON thousands	Up to 3 months	3 months to 1 year	1-5 years	Over 5 years	No fixed maturity		Gross nominal flow
Commitments							
Irrevocable commitments given outflow	(3,742,591)	(502,755)	(221,791)	-		-	(4,467,137)
Irrevocable commitments taken inflow	1,426,402	381,004	-	-		-	1,807,406
Issued financial guarantees outflow	-	(6,958,026)	-	-		-	(6,958,026)
Commitments surplus/ (shortfall)	(2,316,189)	(7,079,777)	(221,791)	-		-	(9,617,757)

The table disclosed above shows the undiscounted cash flows of the Group, including financial guarantee contracts, and unrecognized loan commitments on the basis of their earliest possible contractual maturity, under a highly prudential approach.

4. RISK MANAGEMENT (continued)

d) Liquidity risk (continued)

An analysis of financial assets and liabilities of the Group as at 31 December 2020 by residual contractual maturity at the reporting date is presented below:

31.12.2020			Gro	Jb		
In RON thousands	Up to 3 months	3 months to 1 year	1-5 years	Over 5 years	No fixed maturity	Total carrying amount
Cash and cash equivalents	12,236,808	-	-	-	-	12,236,808
Financial assets at fair value through profit or loss	61,464	46,646	210,261	193,728	43,238	555,337
Loans and advances to banks	4,183	157,451	50,496	-	-	212,130
Loans and advances to customers	3,092,170	8,220,987	7,846,903	6,069,255	-	25,229,315
Net Lease receivables	72,740	186,568	2,943,703	312,803	-	3,515,814
Debt instruments at amortized cost	-	149,564	4,386,886	1,611,688	-	6,148,138
Financial assets at fair value through other comprehensive income	93,507	33,048	1,648,006	1,237,812	8,000	3,020,373
Other financial assets	126,270	-	12,507	-	-	138,777
Total financial assets	15,687,142	8,794,264	17,098,762	9,425,286	51,238	51,056,692
Financial liabilities at fair value through profit or loss	9,150	26,140	25,134	12,593	-	73,017
Derivatives liabilities designated as hedging instruments	846	1,785	16,812	61,773	-	81,216
Deposits from banks	519,812	-	75,264	-	-	595,076
Loans from banks and other financial institutions, including subordinated liabilities	249,606	1,016,591	4,185,529	1,042,534	-	6,494,260
Debt securities issued	-	284,492	1,637,544	-	-	1,922,036
Deposits from customers	34,014,824	1,691,768	65,770	3	-	35,772,365
Other financial liabilities	474,375	-	43,669	-	-	518,044
Leasing Liabilities	21,998	37,536	128,807	8,495	-	196,836
Total financial liabilities	35,290,611	3,058,312	6,178,529	1,125,398	-	45,652,850
Liquidity surplus/ (shortfall)	(19,603,469)	5,735,952	10,920,233	8,299,888	51,238	5,403,842
Adjustment for investment securities available for refinancing*	2,924,520	(33,048)	(1,648,006)	(1,243,466)	-	-
Liquidity surplus/ (shortfall) adjusted	(16,678,949)	5,702,904	9,272,227	7,056,422	51,238	5,403,842

^{*)} As part of its liquidity management the Group holds treasury bills and bonds which can easily be converted into cash in case of increasing liquidity risk. Also, most of these securities are available for refinancing in order to ensure quick access to funds.

4. RISK MANAGEMENT (continued)

d) Liquidity risk (continued)

31.12.2020			Gro	up		
In RON thousands	Up to 3 months	3 months to 1 year	1-5 years	Over 5 years	No fixed maturity	Gross nominal flow
Commitments						
Irrevocable commitments given outflow	(2,083,092)	(394,379)	(224,128)	-		- (2,701,599)
Irrevocable commitments taken inflow	243,470	1,578,647	365,205	-		- 2,187,322
Issued financial guarantees outflow	-	(5,793,497)	-	-	•	- (5,793,497)
Commitments surplus/ (shortfall)	(1,839,622)	(4,609,229)	141,077	-	•	- (6,307,774)

The table disclosed above shows the undiscounted cash flows of the Group, including financial guarantee contracts, and unrecognized loan commitments on the basis of their earliest possible contractual maturity, under a highly prudential approach.

4. RISK MANAGEMENT (continued)

d) Liquidity risk (continued)

An analysis of financial assets and liabilities of the Bank as at 31 December 2021 by residual contractual maturity at the reporting date is presented below:

31.12.2021			Ban	ık		
In RON thousands	Up to 3 months	3 months to 1 year	1-5 years	Over 5 years	No fixed maturity	Total carrying amount
Cash and cash equivalents	11,269,028	-	-	-	-	11,269,028
Financial assets at fair value through profit or loss	11,721	68,662	8,769	123,443	46,760	259,355
Derivatives assets designated as hedging instruments	11,709	-	-	540	-	12,249
Loans and advances to banks	1,040	226,827	265,744	-	-	493,611
Loans and advances to customers	3,377,101	8,457,008	8,846,729	6,746,735	-	27,427,573
Debt instruments at amortized cost	86,331	633,378	3,663,909	3,567,011	-	7,950,629
Financial assets at fair value through other comprehensive income	29,868	20,589	791,938	826,591	6,083	1,675,069
Other financial assets	192,123	-	-	-	-	192,123
Total financial assets	14,978,921	9,406,464	13,577,089	11,264,320	52,843	49,279,637
Financial liabilities at fair value through profit or loss	5,934	5,609	10,314	10,272	-	32,129
Derivatives liabilities designated as hedging instruments	862	1,823	15,660	48,467	-	66,812
Deposits from banks	609,633	-	57,357	-	-	666,990
Loans from banks and other financial institutions, including subordinated liabilities	47,564	170,634	352,391	835,657	-	1,406,246
Debt securities issued	-	283,713	185,770	544,908	-	1,014,391
Deposits from customers	38,562,588	1,503,094	3,461	-	-	40,069,143
Other financial liabilities	434,967	-	-	-	-	434,967
Leasing Liabilities	22,531	34,824	101,293	6,247	-	164,895
Total financial liabilities	39,684,079	1,999,697	726,246	1,445,551	-	43,855,573
Liquidity surplus/ (shortfall)	(24,705,158)	7,406,767	12,850,843	9,818,769	52,843	5,424,064
Adjustment for investment securities available for refinancing*	1,639,118	(20,589)	(791,938)	(826,591)	-	
Liquidity surplus/ (shortfall) adjusted	(23,066,040)	7,386,178	12,058,905	8,992,178	52,843	5,424,064

^{*)} As part of its liquidity management the Bank holds treasury bills and bonds which can easily be converted into cash in case of increasing liquidity risk. Also, most of these securities are available for refinancing in order to ensure quick access to funds.

4. RISK MANAGEMENT (continued)

d) Liquidity risk (continued)

31.12.2021		Bank					
In RON thousands	Up to 3 months	3 months to 1 year	1-5 years	Over 5 years	No fixed maturity		Gross nominal flow
Commitments							
Irrevocable commitments given outflow	(3,606,476)	-	-	-		-	(3,606,476)
Irrevocable commitments taken inflow	247,405	-	-	-		-	247,405
Issued financial guarantees outflow	-	(6,958,026)	-	-		-	(6,958,026)
Commitments surplus/ (shortfall)	(3,359,071)	(6,958,026)	-	-		-	(10,317,097)

The table disclosed above shows the undiscounted cash flows of the Bank, including financial guarantee contracts, and unrecognized loan commitments on the basis of their earliest possible contractual maturity, under a highly prudential approach.

.

4. RISK MANAGEMENT (continued)

d) Liquidity risk (continued)

liabilities of the Bank as at 31 December 2020 by residual contractual maturity at the reporting date is presented below:

31.12.2020			Ban	ık		
In RON thousands	Up to 3 months	3 months to 1 year	1-5 years	Over 5 years	No fixed maturity	Total carrying amount
Cash and cash equivalents	12,229,614	-	-	-	-	12,229,614
Financial assets at fair value through profit or loss	61,464	46,646	210,261	193,728	43,238	555,337
Loans and advances to banks	4,183	157,451	50,496	-	-	212,130
Loans and advances to customers	2,951,570	7,276,288	6,002,797	6,055,885	-	22,286,540
Debt instruments at amortized cost	-	149,564	4,386,886	1,611,688	-	6,148,138
Financial assets at fair value through other comprehensive income	93,507	33,048	1,648,006	1,237,812	5,654	3,018,027
Other financial assets	113,032	-	-	-	-	113,032
Total financial assets	15,453,370	7,662,997	12,298,446	9,099,113	48,892	44,562,818
Financial liabilities at fair value through profit or loss	9,150	26,140	25,134	12,593	-	73,017
Derivatives liabilities designated as hedging instruments	846	1,785	16,812	61,773	-	81,216
Deposits from banks	519,812	-	75,264	-	-	595,076
Loans from banks and other financial institutions, including subordinated liabilities	90,620	135,150	554,322	820,577	-	1,600,669
Debt securities issued	-	284,492	186,255	-	-	470,747
Deposits from customers	34,501,543	1,691,768	65,770	-	-	36,259,081
Other financial liabilities	453,359	-	-	-	-	453,359
Leasing Liabilities	22,025	36,150	126,047	8,495	-	192,717
Total financial liabilities	35,597,355	2,175,485	1,049,604	903,438	-	39,725,882
Liquidity surplus/ (shortfall)	(20,143,985)	5,487,512	11,248,842	8,195,675	48,892	4,836,936
Adjustment for investment securities available for refinancing*	2,924,520	(33,048)	(1,648,006)	(1,243,466)	-	-
Liquidity surplus/ (shortfall) adjusted	(17,219,465)	5,454,464	9,600,836	6,952,209	48,892	4,836,936

^{*)} As part of its liquidity management the Bank holds treasury bills and bonds which can easily be converted into cash in case of increasing liquidity risk. Also, most of these securities are available for refinancing in order to ensure quick access to funds.

4. RISK MANAGEMENT (continued)

d) Liquidity risk (continued)

31.12.2020		Bank					
In Thousand RON	Up to 3 months	3 months to 1 year	1-5 years	Over 5 years	No fixed maturity		Gross nominal flow
Commitments							
Irrevocable commitments given outflow	(1,990,387)	-	-	-		-	(1,990,387)
Irrevocable commitments taken inflow	243,470	-	-	-		-	243,470
Issued financial guarantees outflow	-	(5,793,497)	-	-		-	(5,793,497)
Commitments surplus/ (shortfall)	(1,746,917)	(5,793,497)	-	-		-	(7,540,414)

The table disclosed above shows the undiscounted cash flows of the Bank, including financial guarantee contracts, and unrecognized loan commitments on the basis of their earliest possible contractual maturity, under a highly prudential approach.

4. RISK MANAGEMENT (continued)

d) Liquidity risk (continued)

Future cash flows of financial liabilities

The maturity profile of the Group's financial liabilities at 31 December 2021 and 31 December 2020 which is based on contractual undiscounted future payments are listed below:

31.12.2021		Group						
In RON thousands	Up to 3 months	3 months to 1 year	1-5 years	Over 5 years	Total contractual amount			
Financial liabilities at fair value through profit or loss	1,321,081	631,199	18,201	7,272	1,977,753			
Deposits from banks	609,633	157	57,200	-	666,990			
Loans from banks and other financial institutions, including subordinated liabilities	364,667	884,545	3,313,841	989,524	5,552,577			
Deposits from customers	39,096,107	519,699	163,244	36,478	39,815,528			
Debt securities issued	6,101	1,772,382	183,500	544,290	2,506,273			
Leasing Liabilities	27,295	77,195	64,127	174	168,791			
Total financial liabilities	41,424,884	3,885,177	3,800,113	1,577,738	50,687,912			

31.12.2020		Group				
In RON thousands	Up to 3 months	3 months to 1 year	1-5 years	Over 5 years	Total contractual amount	
Financial liabilities at fair value through profit or loss	655,707	611,044	22,262	6,776	1,295,789	
Deposits from banks	521,477	210	75,054	-	596,741	
Loans from banks and other financial institutions, including subordinated liabilities	507,899	1,661,184	3,789,084	959,115	6,917,282	
Deposits from customers	35,383,589	158,138	210,337	35,516	35,787,580	
Debt securities issued	7,329	30,748	1,953,613	-	1,991,690	
Leasing Liabilities	41,483	85,941	81,006	-	208,430	
Total financial liabilities	37,117,484	2,547,265	6,131,356	1,001,407	46,797,512	

4. RISK MANAGEMENT (continued)

d) Liquidity risk (continued)

Future cash flows of financial liabilities (continued)

Maturity profile of financial liabilities at 31 December 2021 and 31 December 2020 which is based on contractual undiscounted future payments are listed below:

31.12.2021	Bank						
In RON thousands	Up to 3 months	3 months to 1 year	1-5 years	Over 5 years	Total contractual amount		
Financial liabilities at fair value through profit or loss	1,321,081	631,199	18,201	7,272	1,977,753		
Deposits from banks	609,633	157	57,200	-	666,990		
Loans from banks and other financial institutions, including subordinated liabilities	8,271	49,308	705,634	887,138	1,650,351		
Deposits from customers	39,349,722	519,699	163,244	36,478	40,069,143		
Debt securities issued	6,101	280,500	183,500	544,290	1,014,391		
Leasing Liabilities	26,983	76,259	61,653	-	164,895		
Total financial liabilities	41,321,791	1,557,122	1,189,432	1,475,178	45,543,523		

31.12.2020			Bank		
In RON thousands	Up to 3 months	3 months to 1 year	1-5 years	Over 5 years	Total contractual amount
Financial liabilities at fair value through profit or loss	655,707	611,044	22,262	6,776	1,295,789
Deposits from banks	521,477	210	75,054	-	596,741
Loans from banks and other financial institutions, including subordinated liabilities	50,289	32,637	885,521	873,028	1,841,475
Deposits from customers	35,875,593	158,138	210,337	35,516	36,279,584
Debt securities issued	7,329	21,987	476,038	-	505,354
Leasing Liabilities	26,285	85,309	81,006	-	192,600
Total financial liabilities	37,136,680	909,325	1,750,218	915,320	40,711,543

4. RISK MANAGEMENT (continued)

d) Liquidity risk (continued)

An analysis of notional amounts of the Group's and the Bank's derivative financial assets/liabilities by residual contractual maturity at the reporting date is presented below:

31.12.2021				Group/Bank			
In RON thousands	Carrying amount	Gross nominal inflow /(outflow)	Less than 1 month	1 to 3 Months	3 months to 1 year	1-5 years	Over 5 years
Derivative assets	33,353	22,455	1,181	7,363	16,200	(9,657)	7,368
Outflow		(1,765,035)	(352,027)	(419,391)	(921,652)	(79,237)	7,272
Inflow		1,787,490	353,208	426,754	937,852	69,580	96
Derivative liabilities	(98,941)	(46,366)	(2,909)	(2,597)	4,146	(2,590)	(42,416)
Outflow		(2,024,279)	(1,107,385)	(250,927)	(628,475)	6,703	(44,195)
Inflow		1,977,913	1,104,476	248,330	632,621	(9,293)	1,779

31.12.2020	31.12.2020 Group/Bank									
In RON thousands	Carrying amount	Gross nominal inflow /(outflow)	Less than 1 month	1 to 3 Months	3 months to 1 year	1-5 years	Over 5 years			
Derivative assets	75,768	87,946	5,509	13,860	32,414	24,320	11,843			
Outflow		(2,939,972)	(1,089,955)	(1,022,105)	(843,222)	8,534	6,776			
Inflow		3,027,918	1,095,464	1,035,965	875,636	15,786	5,067			
Derivative liabilities	(154,233)	(163,165)	(1,804)	(6,954)	(32,676)	(38,460)	(83,271)			
Outflow		(1,372,026)	(308,433)	(348,087)	(611,044)	(34,081)	(70,381)			
Inflow		1,208,861	306,629	341,133	578,368	(4,379)	(12,890)			

4. RISK MANAGEMENT (continued)

e) Market risk

Market risk is the risk that changes in market prices, such as interest rate, equity prices, foreign exchange rates and credit spreads (not relating to changes in the obligor's/ issuer's credit standing) will affect the Group's income or the value of its holdings of financial instruments. The objective of market risk management is to manage and control market risk exposures within acceptable parameters, while optimizing the return on risk.

Management of Market Risk

Organizational structure

The Supervisory Board lays down strategic guidelines for taking on market risks by calculating, depending on the propensity to risk and objectives of value creation in proportion to risks assumed, capital allocation for all business segments, in compliance with UniCredit Group strategies.

The Risk Management Committee provides advice and recommendations in respect of decisions taken by the Chief Executive Officer and in drawing up proposals made by the Chief Executive Officer to the Directorate or the Supervisory Board with regards to the following:

- quidance as to the methods to be used to realize models for the measurement and monitoring of Group risks;
- the Group's risk policies (identification of risk, analysis of the level of propensity to risk, definition of capital allocation objectives and the limits for each type of risk, assignment of related functional responsibilities to the relevant departments and divisions);
- corrective action aimed at rebalancing the Group's risk positions.

The overall authority for market risk is delegated towards Financial Risk Committee. The Financial Risk unit ensures the measurement and monitoring of risks assumed in accordance with the guidelines set out by UniCredit Group.

Asset and Liability Management ("Finance") unit, in coordination with Markets Treasury manages strategic and operational Balance sheet management, with the objective of ensuring a balanced asset position and the operating and financial sustainability of the Group's growth policies on the loans market, optimizing the Group's exchange rate, interest rate and liquidity risk.

The Group separates its exposure to market risk between trading and non-trading portfolios. Trading portfolio is held by Markets Trading unit, and includes positions arising from market making and proprietary position taking, together with most financial assets that are managed on a fair value basis. Also all foreign exchange risk is transferred and sold down by Assets and Liability Management to the Markets Trading unit. Accordingly, the foreign exchange position is treated as part of the Group's trading portfolios for risk management purposes.

Exposure to market risk - Value at Risk Tool

The main tool used to measure and control market risk exposure is Value at Risk (VaR). VaR is the maximum estimated loss that will arise on the entire portfolio over a specified period of time (holding period) from an adverse market movement with a specified probability (confidence level).

The VaR model used by the Group is based upon a 99 percentage confidence level and assumes a 1 day holding period. Use of a 1-day time-horizon makes it possible to make an immediate comparison between profits/losses realized.

4.RISK MANAGEMENT (continued)

e) Market risk (continued)

Exposure to market risks - Value at Risk Tool (continued)

Although VaR is an important tool for measuring market risk, the assumptions on which the model is based do give rise to some limitations, including the following:

- A 1 day holding period assumes that it is possible to hedge or dispose of positions within that period. This is considered to be a realistic assumption in almost all cases but may not be the case in situations in which there is severe market illiquidity for a prolonged period.
- A 99 percent confidence level does not reflect losses that may occur beyond this level. Even within the model used there is a one percent probability that losses could exceed the VaR.
- VaR is calculated on an end-of-day basis and does not reflect exposures that may arise on positions during the trading day.
- The use of historical data as a basis for determining the possible range of future outcomes may not always cover all possible scenarios, especially those of an exceptional nature.
- The VaR measure is dependent upon the Group's position and the volatility of market prices. The VaR of an unchanged position reduces if the market price volatility declines and vice versa.

The Group uses a VaR warning limit for total market risk and banking book and a limit for trading book; this limit is subject to review and approval by UniCredit Group and ALCO. VaR is measured daily by a common system throughout the UniCredit Group; data is automatically upload from the core banking system and other front office systems.

A summary of the VaR position of the Group and of the Bank is as follows:

31.12.2021		Gr	up	Bank				
in EUR thousands	At 31 December	Average	Maximum	Minimum	At 31 December	Average	Maximum	Minimum
Foreign currency risk	10	35	85	3	10	36	86	4
Interest rate risk	4,540	4,880	6,048	3,226	4,058	4,590	5,467	3,098
Credit spread risk	7,825	10,209	24,257	5,820	7,825	10,209	24,257	5,820
Overall	7,126	10,533	23,205	6,571	7,010	10,425	23,042	6,482

31.12.2020		Gr	ир	Bank				
In EUR thousands	At 31 December	Average	Maximum	Minimum	At 31 December	Average	Maximum	Minimum
Foreign currency risk	29	39	160	2	28	40	157	2
Interest rate risk	4,628	3,209	5,947	1,297	4,447	2,950	5,045	1,386
Credit spread risk	23,685	15,441	24,376	1,467	23,685	15,711	24,376	3,959
Overall	22,529	15,097	23,300	4,239	22,428	15,064	23,198	4,275

The limitations of the VaR methodology are recognized by supplementing VaR limits with other position and sensitivity limit analyses. The Group uses a range of stress tests to model the financial impact of a variety of exceptional market scenarios on the Group's positions.

4. RISK MANAGEMENT (continued)

e) Market risk (continued)

Foreign exchange (FX) analysis

The FX net open position limits are assigned by the Group and are lower than the prudential limits imposed by the National Bank of Romania.

The limits are expressed in EUR equivalent and the exposure to the limits is monitored on a daily basis by Market Risk department.

The table shows the average usage of the limits during 2021 and 2020, which correlate also with the stable FX VaR figure.

Foreign exchange (FX) Open Position of the Bank is as follows:

	Group						
in EUR thousands	31.12.20	.12.2021 31.12.2020		20			
	Limits (EUR equivalent)	Average usage	Limits (EUR equivalent)	Average usage			
EUR	60,000	26.73%	60,000	22.26%			
USD	5,000	5.52%	5,000	8.52%			

		Bank		
in EUR thousands	EUR thousands 31.12.2021 31.12.20			020
	Limits (EUR equivalent)	· Average lisage		Average usage
EUR	60,000	26.78%	60,000	22.39%
USD	5,000	4.06%	5,000	5.68%

Exposure to market risks - Interest Rate Gap tool

Interest rate risk is managed principally through monitoring interest rate gaps and by having pre-approved limits for repricing bands. ALCO is the monitoring body for compliance with these limits and it is assisted by Market Risk in its day to day monitoring activities.

.

4. RISK MANAGEMENT (continued)

e) Market risk (continued)

A summary of the Group's interest rate gap position on interest earning assets and liabilities, based on the earlier date between contractual maturity and repricing date, as at 31 December 2021, is presented below:

31.12.2021		Group				
in RON thousands	Up to 3 months	3 months to 1 year	1-5 years	Over 5 years	No fixed maturity	Total carrying amount
Cash and cash equivalents	11,269,108	-	-	-	-	11,269,108
Financial assets held for trading	11,721	68,662	8,769	123,443	46,760	259,355
Derivatives assets designated as hedging instruments	11,709	-	-	540	-	12,249
Loans and advances to banks	130,960	226,827	135,824	-	-	493,611
Loans and advances to customers	17,881,698	6,427,618	4,865,582	220,512	-	29,395,410
Net Lease receivables	2,384,475	121,765	1,175,836	40,226	-	3,722,302
Debt instruments at amortized cost	86,331	633,378	3,663,909	3,567,011	-	7,950,629
Financial assets at fair value through other comprehensive income	29,868	20,589	791,938	828,937	6,083	1,677,415
Other financial assets	208,136	1,006	342	-	-	209,484
Total financial assets	32,014,006	7,499,845	10,642,200	4,780,669	52,843	54,989,563
Financial liabilities at fair value through profit or loss	5,935	5,609	10,314	10,271	-	32,129
Derivatives liabilities designated as hedging instruments	862	1,823	15,660	48,467	-	66,812
Deposits from banks	609,633	57,357	-	-	-	666,990
Loans from banks and other financial institutions, including subordinated liabilities	2,384,409	405,707	2,202,364	122,576	-	5,115,056
Deposits from customers	3,8308,973	1,503,094	3,461	-	-	39,815,528
Debt securities issued	-	2,491,879	-	-	-	2,491,879
Other financial liabilities	500,899	-	-	-	-	500,899
Leasing Liabilities	24,552	35,760	102,058	6,421	-	168,791
Total financial liabilities	41,835,263	4,501,229	2,333,857	187,735	-	48,858,084
Interest sensitivity surplus / (shortfall)	(9,821,257)	2,998,616	8,308,343	4,592,934	52,843	6,131,479

4. RISK MANAGEMENT (continued)

e) Market risk (continued)

A summary of the Group's interest rate gap position on interest earning assets and liabilities, based on the earlier date between contractual maturity and repricing date, as at 31 December 2020, is presented below:

31.12.2020		Group				
In Thousand RON	Up to 3 months	3 months to 1 year	1-5 years	Over 5 years	No fixed maturity	Total carrying amount
Cash and cash equivalents	12,236,808	-	-	-	-	12,236,808
Financial assets held for trading	61,464	46,646	210,261	193,728	43,238	555,337
Loans and advances to banks	14,283	157,451	40,396	-	-	212,130
Loans and advances to customers	13,983,502	6,713,052	3,004,776	1,527,985	-	25,229,315
Net Lease receivables	2,209,053	86,388	1,146,743	73,630	-	3,515,814
Debt instruments at amortized cost	-	149,564	4,386,886	1,611,688	-	6,148,138
Financial assets at fair value through other comprehensive income	93,507	33,048	1,648,006	1,237,812	8,000	3,020,373
Other financial assets	138,777	-	-	-	-	138,777
Total financial assets	28,737,394	7,186,149	10,437,068	4,644,843	51,238	51,056,692
Financial liabilities at fair value through profit or loss	9,150	26,140	25,134	12,593	-	73,017
Derivatives liabilities designated as hedging instruments	846	1,785	16,812	61,773	-	81,216
Deposits from banks	519,812	75,264	-	-	-	595,076
Loans from banks and other financial institutions, including subordinated liabilities	3,838,031	678,202	1,939,828	38,199	-	6,494,260
Deposits from customers	34,014,824	1,691,768	65,770	3	-	35,772,365
Debt securities issued	-	470,747	1,451,289	-	-	1,922,036
Other financial liabilities	518,044	-	-	-	-	518,044
Leasing Liabilities	22,630	37,536	128,175	8,495	-	196,836
Total financial liabilities	38,923,337	2,981,442	3,627,008	121,063	-	45,652,850
Interest sensitivity surplus / (shortfall)	(10,185,943)	4,204,707	6,810,060	4,523,780	51,238	5,403,842

4. RISK MANAGEMENT (continued)

e) Market risk (continued)

A summary of the Bank's interest rate gap position on interest earning assets and liabilities, based on the earlier date between contractual maturity and repricing date, as at 31 December 2021, is presented below:

31.12.2021		Bank				
in RON thousands	Up to 3 months	3 months to 1 year	1-5 years	Over 5 years	No fixed maturity	Total carrying amount
Cash and cash equivalents	11,269,028	-	-	-	-	11,269,07
Financial assets held for trading	11,721	68,662	8,769	123,443	46,760	259,35
Derivatives assets designated as hedging instruments	11,709	-	-	540	-	12,24
Loans and advances to banks	130,960	226,827	135,824	-	-	493,61
Loans and advances to customers	17,291,519	6,193,435	3,781,483	161,136	-	27,427,57
Debt instruments at amortized cost	86,331	633,378	3,663,909	3,567,011	-	7,950,67
Financial assets at fair value through other comprehensive income	29,868	20,589	791,938	826,591	6,083	1,675,06
Other financial assets	192,123	-	-	-	-	192,17
Total financial assets	29,023,259	7,142,891	8,381,923	4,678,721	52,843	49,279,63
Financial liabilities at fair value through profit or loss	5,935	5,609	10,314	10,271	-	32,17
Derivatives liabilities designated as hedging instruments	862	1,823	15,660	48,467	-	66,81
Deposits from banks	609,633	57,357	-	-	-	666,99
Loans from banks and other financial institutions, including subordinated liabilities	1,406,246	-	-	-	-	1,406,24
Deposits from customers	38,562,588	1,503,094	3,461	-	-	40,069,14
Debt securities issued	-	1,014,391	-	-	-	1,014,39
Other financial liabilities	434,967	-	-	-	-	434,96
Leasing Liabilities	22,531	34,824	101,293	6,247	-	164,89
Total financial liabilities	41,042,762	2,617,098	130,728	64,985	-	43,855,57
Interest sensitivity surplus / (shortfall)	(12,019,503)	4,525,793	8,251,195	4,613,736	52,843	5,424,06

4. RISK MANAGEMENT (continued)

e) Market risk (continued)

A summary of the Bank's interest rate gap position on interest earning assets and liabilities, based on the earlier date between contractual maturity and repricing date, as at 31 December 2020, is presented below:

31.12.2020		Bank				
In Thousand RON	Up to 3 months	3 months to 1 year	1-5 years	Over 5 years	No fixed maturity	Total carrying amount
Cash and cash equivalents	12,229,614	-	-	-	-	12,229,614
Financial assets held for trading	61,464	46,646	210,261	193,728	43,238	555,337
Loans and advances to banks	14,283	157,451	40,396	-	-	212,130
Loans and advances to customers	13,456,887	5,783,722	1,529,751	1,516,180	-	22,286,540
Debt instruments at amortized cost	-	149,564	4,386,886	1,611,688	-	6,148,138
Financial assets at fair value through other comprehensive income	93,507	33,048	1,648,006	1,237,812	5,654	3,018,027
Other financial assets	113,032	-	-	-	-	113,032
Total financial assets	25,968,787	6,170,431	7,815,300	4,559,408	48,892	44,562,818
Financial liabilities at fair value through profit or loss	9,150	26,140	25,134	12,593	-	73,017
Derivatives liabilities designated as hedging instruments	846	1,785	16,812	61,773	-	81,216
Deposits from banks	519,812	75,264	-	-	-	595,076
Loans from banks and other financial institutions, including subordinated liabilities	1,600,669	-	-	-	-	1,600,669
Deposits from customers	34,501,543	1,691,768	65,770	-	-	36,259,081
Debt securities issued	-	470,747	-	-	-	470,747
Other financial liabilities	453,359	-	-	-	-	453,359
Leasing Liabilities	22,025	36,150	126,047	8,495	-	192,717
Total financial liabilities	37,107,404	2,301,854	233,763	82,861	-	39,725,882
Interest sensitivity surplus / (shortfall)	(11,138,617)	3,868,577	7,581,537	4,476,547	48,892	4,836,936

4. RISK MANAGEMENT (continued)

e) Market risk (continued)

The following table shows the yearly average interest rates obtained or offered during 2021:

31.12.2021		Group			Bank	
	RON	EUR	USD	RON	EUR	USD
	Average	Average	Average	Average	Average	Average
Assets						
Current accounts with the National Bank of Romania	0.09%	0.00%	-	0.09%	0.00%	-
Loans and advances to banks	1.73%	-0.59%	0.05%	1.73%	-0.59%	0.05%
Debt securities	4.52%	1.54%	-	4.52%	1.54%	-
Loans and advances to customers	4.89%	2.52%	2.82%	4.13%	2.47%	2.82%
Net lease receivables	5.72%	3.32%	6.75%	0.00%	0.00%	0.00%
Liabilities						
Deposits from banks	1.40%	0.22%	0.02%	1.40%	0.22%	0.02%
Deposits from customers	1.32%	0.13%	0.60%	1.32%	0.13%	0.60%
Loans from banks	3.19%	1.23%	0.00%	2.26%	0.31%	0.00%
Subordinated loans	-	3.34%	-	-	3.51%	-

The following table shows the yearly average interest rates obtained or offered during 2020:

31.12.2020		Group			Bank	
	RON	EUR	USD	RON	EUR	USD
	Average	Average	Average	Average	Average	Average
Assets						
Current accounts with the National Bank of Romania	0.13%	0.00%	-	0.13%	0.00%	-
Loans and advances to banks	2.71%	-0.51%	0.55%	2.71%	-0.51%	0.55%
Debt securities	4.10%	1.83%	-	4.10%	1.83%	-
Loans and advances to customers	5.77%	2.68%	3.43%	4.90%	2.62%	3.43%
Net lease receivables	5.40%	3.33%	5.54%	0.00%	0.00%	0.00%
Liabilities						
Deposits from banks	1.95%	1.27%	1.11%	1.95%	1.27%	1.11%
Deposits from customers	2.17%	0.36%	0.85%	2.17%	0.36%	0.85%
Loans from banks	3.16%	1.38%	0.00%	3.04%	0.46%	0.00%
Subordinated loans	-	3.47%	-	-	3.65%	-

The interest rates related to the local currency and the major foreign currencies as at 31 December 2021 and 31 December 2020 were as follows:

Currencies	Interest rate	31.12.2021	31.12.2020
RON	Robor 3 months	3.01%	2.03%
RON	Robor 6 months	3.13%	2.10%
EUR	Euribor 3 months	-0.57%	-0.55%
EUR	Euribor 6 months	-0.55%	-0.53%
USD	Libor 3 months	0.21%	0.24%
USD	Libor 6 months	0.34%	0.26%

4. RISK MANAGEMENT (continued)

e) Market risk (continued)

The amounts of assets and liabilities held in RON and in foreign currencies for the Group as at 31 December 2021 are presented below:

31.12.2021		Group			
in RON thousands	RON	USD	EUR	Other	Total
Financial assets					
Cash and cash equivalents	3,046,913	937,288	7,226,343	58,564	11,269,108
Financial assets at fair value through profit or loss	159,304	47,881	52,156	14	259,355
Derivatives assets designated as hedging instruments	397	-	11,852	-	12,249
Loans and advances to banks	402,170	-	91,441	-	493,611
Loans and advances to customers	18,746,013	393,245	10,255,583	569	29,395,410
Net Lease receivables	184,964	367	3,536,971	-	3,722,302
Debt instruments at amortized cost	7,950,629	-	-	-	7,950,629
Financial assets at fair value through other comprehensive income	1,472,061	-	205,354	-	1,677,415
Other financial assets	179,541	565	29,375	3	209,484
Total financial assets	32,141,992	1,379,346	21,409,075	59,150	54,989,563
Financial liabilities					
Financial liabilities at fair value through profit or loss	13,418	1,121	17,576	14	32,129
Derivatives liabilities designated as hedging instruments	417	-	66,395	-	66,812
Deposits from banks	519,602	-	147,388	-	666,990
Loans from banks and other financial institutions at amortized cost	1,416,369	-	2,754,504	-	4,170,873
Subordinated liabilities	-	-	944,183	-	944,183
Deposits from customers	24,499,058	2,029,267	13,133,163	154,040	39,815,528
Debt securities issued	469,516	-	2,022,363	-	2,491,879
Other financial liabilities	271,024	43,642	177,692	8,541	500,899
Lease liabilities	4,079	405	164,307	-	168,791
Total financial liabilities	27,193,483	2,074,435	19,427,571	162,595	48,858,084
Net financial assets/(liabilities)	4,948,509	(695,089)	1,981,504	(103,445)	6,131,479

4. RISK MANAGEMENT (continued)

e) Market risk (continued)

The amounts of assets and liabilities held in RON and in foreign currencies for the Group as at 31 December 2020 are presented below:

31.12.2020		Group			
In Thousand RON	RON	USD	EUR	Other	Total
Financial assets					
Cash and cash equivalents	4,501,497	88,613	7,548,752	97,946	12,236,808
Financial assets at fair value through profit or loss	428,717	60,699	65,921	-	555,337
Loans and advances to banks	184,711	-	27,419	-	212,130
Loans and advances to customers	14,923,916	399,304	9,904,084	2,011	25,229,315
Net Lease receivables	190,181	600	3,325,033	-	3,515,814
Debt instruments at amortized cost	6,148,138	-	-	-	6,148,138
Financial assets at fair value through other comprehensive income	2,254,900	-	765,473	-	3,020,373
Other financial assets	117,324	(300)	21,736	17	138,777
Total financial assets	28,749,384	548,916	21,658,418	99,974	51,056,692
Financial liabilities					
Financial liabilities at fair value through profit or loss	18,926	16,644	37,447	-	73,017
Derivatives liabilities designated as hedging instruments	-	1,015	80,201	-	81,216
Deposits from banks	369,168	-	225,908	-	595,076
Loans from banks and other financial institutions at amortized cost	2,095,519	-	3,469,148	-	5,564,667
Subordinated liabilities	-	-	929,593	-	929,593
Deposits from customers	21,307,520	1,817,602	12,505,001	142,242	35,772,365
Debt securities issued	470,747	-	1,451,289	-	1,922,036
Other financial liabilities	291,169	32,280	184,493	10,102	518,044
Lease liabilities	4,492	836	191,508	-	196,836
Total financial liabilities	24,557,541	1,868,377	19,074,588	152,344	45,652,850
Net financial assets/(liabilities)	4,191,843	(1,319,461)	2,583,830	(52,370)	5,403,842

4. RISK MANAGEMENT (continued)

e) Market risk (continued)

The amounts of assets and liabilities held in RON and in foreign currencies for the Bank as at 31 December 2021 can be analysed as follows:

31.12.2021		Ва	nk		
in RON thousands	RON	USD	EUR	Other	Total
Financial assets					
Cash and cash equivalents	3,046,831	937,288	7,226,345	58,564	11,269,028
Financial assets at fair value through profit or loss	159,304	47,881	52,156	14	259,355
Derivatives assets designated as hedging instruments	397	-	11,852	-	12,249
Loans and advances to banks	402,170	-	91,441	-	493,611
Loans and advances to customers	17,225,476	393,245	9,808,283	569	27,427,573
Debt instruments at amortized cost	7,950,629	-	-	-	7,950,629
Financial assets at fair value through other comprehensive income	1,469,715	-	205,354	-	1,675,069
Other financial assets	163,031	565	28,524	3	192,123
Total financial assets	30,417,553	1,378,979	17,423,955	59,150	49,279,637
Financial liabilities					
Financial liabilities at fair value through profit or loss	13,418	1,121	17,576	14	32,129
Derivatives liabilities designated as hedging instruments	417	-	66,395	-	66,812
Deposits from banks	519,602	-	147,388	-	666,990
Loans from banks and other financial institutions at amortized cost	95,017	-	475,904	-	570,921
Subordinated liabilities	-	-	835,325	-	835,325
Deposits from customers	24,650,465	2,029,289	13,235,349	154,040	40,069,143
Debt securities issued	469,516	-	544,875	-	1,014,391
Other financial liabilities	208,153	43,642	174,631	8,541	434,967
Lease liabilities	183	405	164,307	_	164,895
Total financial liabilities	25,956,771	2,074,457	15,661,750	162,595	43,855,573
Net financial assets/(liabilities)	4,460,782	(695,478)	1,762,205	(103,445)	5,424,064

4. RISK MANAGEMENT (continued)

e) Market risk (continued)

The amounts of assets and liabilities held in RON and in foreign currencies for the Bank as at 31 December 2020 can be analysed as follows:

31.12.2020	Bank				
In Thousand RON	RON	USD	EUR	Other	Total
Financial assets					
Cash and cash equivalents	4,499,339	88,613	7,543,716	97,946	12,229,614
Financial assets at fair value through profit or loss	428,717	60,699	65,921	-	555,337
Loans and advances to banks	184,711	-	27,419	-	212,130
Loans and advances to customers	12,943,889	399,304	8,941,336	2,011	22,286,540
Debt instruments at amortized cost	6,148,138	-	-	-	6,148,138
Financial assets at fair value through other comprehensive income	2,252,554	-	765,473	-	3,018,027
Other financial assets	91,747	(300)	21,568	17	113,032
Total financial assets	26,549,095	548,316	17,365,433	99,974	44,562,818
Financial liabilities					
Financial liabilities at fair value through profit or loss	18,926	16,644	37,447	-	73,017
Derivatives liabilities designated as hedging instruments	-	1,015	80,201	-	81,216
Deposits from banks	369,168	-	225,908	-	595,076
Loans from banks and other financial institutions at amortized cost	150,707	-	627,496	-	778,203
Subordinated liabilities	-	-	822,466	-	822,466
Deposits from customers	21,795,739	1,817,602	12,503,498	142,242	36,259,081
Debt securities issued	470,747	-	-	-	470,747
Other financial liabilities	229,596	32,280	181,381	10,102	453,359
Lease liabilities	373	836	191,508	-	192,717
Total financial liabilities	23,035,256	1,868,377	14,669,905	152,344	39,725,882
Net financial assets/(liabilities)	3,513,839	(1,320,061)	2,695,528	(52,370)	4,836,936

4. RISK MANAGEMENT (continued)

e) Market risk (continued)

IBOR reform

In view of the global benchmark reforms and the introduction of free-risk rates (IBOR Transition), the Bank is exposed to limited interest rate coming from USD exposures (with USD assets representing less than 5% of total assets), as it borrows funds in principle at fixed rates and grants loans at both fixed and floating interest rates. The risk is managed by maintaining an appropriate mix between fixed and floating rate borrowings, and by the use of interest rate swap contracts.

The exposures in other currencies than RON, EUR and USD are insignificant, whilst for EUR the floating-rate financial assets and liabilities are linked almost exclusively to Euribor (exception being few sight deposits for collateral management for which the reference rate is Eonia).

The Bank is part of a UniCredit SpA (Italy) wide project managing the transition to new benchmark rates, aiming at closely monitoring the market and regulatory developments on the topic (including the output of various working group managing the transition), assessing the implications for the Bank and defining the relevant implementation/adoption strategies. Various areas are involved in the project (e.g. business, legal, compliance, IT/data governance, risk, finance, communication), whilst overall governing of the project is ensured at local level by Management Board representants for CFO and Business.

In light of the regulatory and market developments, the strategy of the Bank with regard to IBOR transition foresees:

- the adoption of the alternative reference rates for USD (i.e. Term SOFR), whilst for the other currencies (as GBP, CHF) a strategic decision not to extend business in floating currency was taken;
- -amendment of the legacy contracts (fallback clauses) in accordance with benchmark reform and regulatory requirements (as Benchmark Regulation).

Risks arising from the interest rate benchmark reform

Given the limited exposures to USD & other IBORs, the potential financial risks (interest rate risk, liquidity risk) arising from the transitions are deemed as immaterial.

Other potential risk identified are:

- Market risk for hedge accounting relationship:

The Bank is not seeking to novate derivatives or close out derivatives and enter into new on-market derivatives where derivatives have been designated in hedging relationships.

- Legal (litigation) risk:

In case no agreement to implement interest rate reform (e.g. different interpretation of fallback clauses) is reached with the client on legacy contracts (even if limited as number), there is a risk of prolonged disputes with counterparties which could give rise to additional legal and other costs. The Bank is working closely with all counterparties to avoid this risk from occurring.

- Operational risk:

Relevant IT systems are upgraded in order to fully manage the transition to alternative rates in order with the Bank's strategy, nonetheless there is a risk that the developments are not fully functional in time, which would imply manual procedures giving rise to operational risk. The Bank is overseeing closely the planning & execution of necessary developments with internal/external IT providers and adopted an alternative strategy in order to prevent this operational risk.

4. RISK MANAGEMENT (continued)

e) Market risk (continued)

IBOR reform (continued)

The table below indicates the carrying amount of loans and advances to customers at amortized cost that will be affected by IBOR reform, i.e. those expressed in other currencies than EUR.

	Group	
in RON thousands	31.12.2021	
	Number of clients	Carrying amount
Loans to consumers	25	4,047
Commercial Loans	69	87,913
Total	94	91,960

The table below indicates the nominal amount and market value of interest rate swap derivatives that will be affected by IBOR reform, i.e. those expressed in other currencies than EUR.

Interest rate swap	Group			
in RON thousands	31.12.2021			
	Notional	Assets	Liabilities	
Trading	5,004	-	(628)	
Hedging	38,462	59	(59)	
Total	43,466	59	(687)	

f) Strategic risk

Strategic risk is part of the risks which are evaluated qualitatively within the evaluation process of risks initiated by UniCredit Group and by the Bank.

Strategic risk is analyzed taking into account the following:

- risk of changes in the business environment;
- risk of unsatisfactory implementation of decision;
- risk of lack of reaction.

The following three parameters are analyzed for the above risks: probability, severity and exposure.

The Group has implemented internal regulations and specific mechanisms for managing strategic risk.

g) Compliance risk

In accordance with the legal provisions and UniCredit Group policies, the management of compliance risk is performed by Compliance Function within UniCredit Bank SA through:

- providing advice on the provisions of the legal and regulatory framework and on the standards the Bank needs to meet;
- assessing the possible impact of any changes of the legal and regulatory framework on the Bank's activities;
- verifying that new products and procedures are in compliance with the regulatory framework;
- performing second level controls in the areas under Compliance Function's competence, based on specific control methodologies;
- evaluating, measuring and monitoring of compliance risk in the areas under Compliance Function's competence, as well as through appropriate reporting to the governing bodies of the Bank;
- managing the relationship with regulatory authorities, either directly by Compliance Function, or together with other functions within the Bank.

4. RISK MANAGEMENT (continued)

h) Taxation risk

The Group is committed to ensure sustainable performance of tax risk management maintaining an efficient, effective and transparent tax function within the organization. The Group strictly complies with the legal norms regarding taxes and duties. Differences between IFRS accounting treatment and fiscal requirements have been carefully identified and analysed, resulting in proper recognition of deferred tax effects in the financial statements.

The Group is focused permanently on monitoring the transfer price risks, including the proper documentation of intragroup transactions, through a proactive approach. Tax liabilities of the Group are opened to a general tax inspection for a period of five years.

At the Bank level there was a tax inspection for corporate income tax and withholding tax, for fiscal years 2013 – 2017, finalised in 2020, the results of which are presented in note 18.

i) Operating environment

The Romanian economy grew by 6.4% in 2021, fully recovering the contraction of 3.9% in 2020 caused by the COVID 19 pandemic. Although economic activity continued to be shaped by the coexistence with the virus, private consumption provided a strong boost to growth, supported by the release of pent-up demand with the easing of restrictions, falling savings rates, a 7% increase in the average wage and a rebound in consumer lending. At the same time, public investment remained strong, although private investment in exporting sectors, especially car manufacturing, was delayed due to the persistence of supply-chain bottlenecks. Among the sectors that performed well in 2021, we can mention the retail sector which benefitted from the strong consumption, the IT sector which grew double-digit and agriculture, which had a very good performance, supported by good weather conditions.

In 2022 the Group expects the economy to advance by 3.7% supported by private consumption. Public investment could fall short of the planned 7% of GDP due to smaller-than-planned outlays from the budget. The Group expects building projects to grow at a slower pace amid tightening financial conditions, with logistics and industrial buildings performing best. Private consumption could slow once pent-up demand is exhausted, probably in 1H22. Thereafter, labor-market conditions will be unfavorable for a fast rise in real income and pensions will increase less than living costs in 2022.

The budget deficit was around 8.3% of GDP in 2021, tempering from 9.2% in 2020 (both according to ESA standards), helped by a recovery of some of the forgone revenues during the pandemic, a lower need for anti-pandemic support and the recovery of economic activity. The level was in line with official forecasts and commitments. Thus, the public debt ended the year around 50% of GDP and could peak below 55% if Romania will respect its fiscal commitments in the following years. This level of public debt is lower than the post-COVID median for BBB-rated countries, preserving Romania's investment grade rating.

The annual inflation rate had a pronounced ascending path in 2021, as several supply-side shocks materialized at the global level, coupled with the liberalization of the electricity market for Romanian household consumers. The most important global pressures came from international oil, commodity and energy prices and high transport prices, along with shortages of raw materials and intermediate goods. In this context, the inflation rate reached 8.2% at the end of the year, sharply up from 2.1% at the end of 2020 and the Group expects a return within the 1.5%-3.5% target range only at the end of 2023. Food-price inflation accelerated to 6.7%yoy at the end of 2021 and is likely to rise at a rapid pace at least in 1H22 due to pricey fuels and energy. Commodity traders report that wholesale prices were 2-2.5 times higher in 2021 than in 2020, despite the better harvest.

After one last key rate cut in January 2021 to 1.25% as support during the crisis generated by the COVID-19 pandemic, the NBR joined the global trend to fight against the rapidly rising inflation and started to tighten monetary policy, at first through tight liquidity management as of June and subsequently by hiking the key rate as of October and adjusting the facility corridor. Thus, at the end of 2021, the NBR hiked the key rate by 0.5 percentage points (pp) to 1.75% and increased the facility corridor around the key rate by 0.25pp to \pm 0.75 pp, thus delivering an increase of the credit facility rate by 0.75pp. The Group expects additional monetary tightening during 2022 in line with the global trends, up to a policy rate of 3% which would bring Romania in line with its regional peers and would compensate for the slower fiscal adjustment in 2022. A corridor of \pm 1pp is likely to be associated to the key rate of 3%. In this context an upward trajectory is anticipated for the interbank interest rates (ROBOR), with the NBR managing liquidity to keep ROBOR rates close to the Lombard rate (which we see peaking at 4%).

4. RISK MANAGEMENT (continued)

i) Operating environment (continued)

The EUR-RON exchange fluctuated inside the 4.9-5.0 interval in 2021 with constant RON depreciation pressures due to unfavorable capital flows, political tensions and fiscal worries. The Group expects the EUR-RON to move to a 5.00-5.10 range in 2022, as Romania's outstanding imbalances and risks, mainly related to the current account and the fiscal policy, argue for a continuance of the gradual depreciation of the national currency.

One short-term effect of growth that relies on consumption is a wider current account deficit, as a high share of consumption is satisfied from imports. At the same time, exports were impaired by the lower price competitiveness and the persistent global supply bottlenecks. The external shortfall was already visible in 2020 and opened further in 2021, being only partly covered by EU funds and FDI. The current account deficit reached EUR 16.6 billion in 2021, the equivalent of 6.9% of GDP. For 2022, the Group estimates a current account deficit of around EUR 17.2 billion.

Loans had a surprisingly strong dynamic during 2021 for both companies and individuals, benefiting from strong demand facilitated by the high consumption, along with the IMM Invest program and other support programs for large companies. Thus, the yearly growth pace of non-governmental loans accelerated to 13.5% at the end of 2021 from 5.5% at the end of 2020 mainly due to the strong increase by 18% in local currency lending with the share of RON-denominated loans increasing to 71.7% in December 2021 from 69.5% in December 2020. On the deposits' side, the total savings of the residents increased by 13.4%YoY, as both the private individuals and companies registered significant increases. Although deposits continued to grow at a fast pace, it was slower than the one of loans, reflecting the improved sentiment and lower need for saving in light of the better pandemic situation.

The moratorium was available at the banking system level until March 2021 and along with the individual solutions found by banks for customers it was successful in preventing a rise in the NPL ratio, in spite of the expectations at the beginning of the pandemic crisis. This was also valid once the clients resumed the ordinary repayment schedules, with the NPL ratio down to 3.52% in December 2021 from 3.83% in December 2020.

j) Capital management

The Group's policy is to maintain a strong capital base so as to maintain investor, creditor and market confidence and to sustain future development of the business. The impact of the level of capital on shareholders' return is also recognized and the Group aims to maintain a balance between the higher returns that may be possible with greater gearing and the advantages and security afforded by a sound capital position.

Regulatory capital

Starting with January 2014, Romanian banking system has applied the provisions of Regulation (EU) No 575/2013 of the European Parliament and of the Council of 26 June 2013 on prudential requirements for credit institutions and investment firms and amending Regulation (EU) No 648/2012 and the provisions of Regulation no.5/2013 regarding prudential requirements for the credit institutions issued by National Bank of Romania.

By application of the above mentioned requirements, the structure of own funds is redefined, as well as the eligibility criteria for the equity instruments to be included in the Level 1 Own Funds — Base, Supplementary and Level 2 Own funds. New liquidity and capital indicators are defined which have to be monitored above the minimum capital requirements specified by the respective regulations.

Credit Risk

In July 2012, National Bank of Romania ("NBR") authorized the Bank to calculate the credit risk capital requirement under Foundation IRB Approach for the following categories of clients: corporate (except for real estate clients), multinationals, banks and securities industries. For the rest of the portfolios, the Group is still applying the Standardized Approach. In 2020, the Bank received the approval for the application of the permanent partial use of the standardized approach for non-banking financial institutions.

4. RISK MANAGEMENT (continued)

j) Capital management (continued)

Market Risk

The Bank calculates the capital requirements for market risk for the held for trading portfolio using the standard method in accordance with Regulation (EU) No 575/ 2013 of the European Parliament and of the Council of 26 June 2013 on prudential requirements for credit institutions and investment firms and amending Regulation (EU) No 648/ 2012.

Operational Risk

UniCredit Group developed an internal model under the Advanced Measurement Approach (AMA) for the assessment of capital requirements for operational risk. The capital at risk method used for AMA calculation is obtained by modelling internal loss data, integrated with external loss data (operational loss events collected from the international consortium ORX), scenario generated data (a set of hypothetical, yet foreseeable, extreme operational loss events used to integrate internal and external loss data in the high impact/low frequency range) and key operational risk indicators. The AMA capital requirement is estimated at a 99,9% confidence level.

Own Funds

Level 1 own funds includes: equity instruments, share premiums, retained earnings, other items of comprehensive income, other reserves and a series of deductions (losses of the financial period, intangible assets, deferred tax asset which is based on future profits, negative amounts which results from the calculation of expected values and other adjustments required by laws). Level 2 own funds includes subordinated loans (for the Bank only).

4. RISK MANAGEMENT (continued)

j) Capital management (continued)

The solvency position of the Group and of the Bank is summarised below:

in DON thousands	Grou	p	Bank		
in RON thousands	31.12.2021	31.12.2020	31.12.2021	31.12.2020	
Tier 1 capital-CET1					
Ordinary share capital	1,177,748	1,177,748	1,177,748	1,177,748	
Share premium	621,680	621,680	621,680	621,680	
Retained earnings*	3,482,871	3,028,984	3,122,143	2,757,923	
Accumulated other comprehensive income	(30,506)	73,236	(30,506)	73,236	
Other reserves	244,731	264,362	244,731	264,362	
Funds for general banking risk	111,064	51,453	111,064	51,453	
Adjustments to CET1 due to prudential filters Deductions:	33,407	46,441	33,407	46,441	
(-) Value adjustments due to the requirements for prudent valuation	(8,544)	(1,254)	(8,544)	(1,254)	
(-) Intangible assets	(222,166)	(143,255)	(214,687)	(137,373)	
(-) IRB shortfall of credit risk adjustments to expected losses	(1,268)	(1,173)	(4,703)	(4,608)	
(-) Insufficient coverage for non- performing exposures	(434)	-	(268)	-	
Total Tier 1 capital-CET1	5,408,583	5,118,222	5,052,065	4,849,608	
Total AT1 Capital	-	-	-	-	
Total Tier 1 capital	5,408,583	5,118,222	5,052,065	4,849,608	
Tier 2 capital					
Qualifying subordinated liabilities	833,755	820,494	833,755	820,494	
Excess of ECL over regulatory credit losses	91,904	78,510	95,102	82,100	
Total Tier 2 capital	925,659	899,004	928,857	902,594	
Total own funds	6,334,242	6,017,226	5,980,922	5,752,202	
Own funds requirements, of which:					
Credit risk	28,145,410	24,348,111	23,694,725	19,704,854	
Market risk	85,726	159,815	85,726	159,815	
Operational risk	2,868,367	2,645,093	2,134,232	1,892,892	
Total requirements for own funds of which:	31,099,503	27,153,019	25,914,683	21,757,561	
Capital indicators					
CET1	17.39%	18.85%	19.49%	22.29%	
Tier 1 capital ratio	17.39%	18.85%	19.49%	22.29%	
Total capital ratio	20.37%	22.16%	23.08%	26.44%	
Leverage ratio	8.70%	9.00%	8.99%	9.67%	

^{*} In accordance with local regulations, net profit for the year is not included in the own funds calculations until it is distributed in accordance with General Shareholders' Meeting decision. For comparative purposes net profit for the year is not included in the own funds for both reporting periods.

Capital allocation

The allocation of capital between specific operations and activities is, to a large extent, driven by optimization of the return achieved on the capital allocated. The amount of capital allocated to each business segment is determined as a percentage established by the UniCredit Group of the risk weighted assets.

4. RISK MANAGEMENT (continued)

k) Turnover

The Group has started to apply the requirements of NBR Regulation No 5/2013 regarding prudential requirements for credit institutions since January 2014.

The Group turnover at 2021 is RON thousands 2,633,748 (2020: RON thousands 2,672,214), which is computed and presented in accordance with provisions of art. 644 of the above mentioned Regulation no 5/2013 and consists of Operating income items excluding interest expense and fee expense.

The Bank turnover at 2021 is RON thousands 2,134,605 (2020: RON thousands 2,138,031), which is computed and presented in accordance with provisions of art. 644 of the above mentioned Regulation no 5/2013 and consists of Operating income items excluding interest expense and fee expense.

5. USE OF ESTIMATES AND JUDGEMENTS

The Group makes estimates and assumptions that affect the reported amounts of assets and liabilities within the next financial year. Estimates and judgements are periodically evaluated and are based on historical experience and other factors, including expectations of future events that are believed to be reasonable under the circumstances.

a) Key sources of estimation uncertainty

Allowances for loan losses

The Group reviews its loan portfolios to assess impairment at least on a monthly basis. In determining whether an impairment loss should be recorded in the income statement, the Group makes judgments as to whether there is any observable data indicating that there is a measurable decrease in the estimated future cash flows from a portfolio of loans before the decrease can be identified with an individual loan in that portfolio. This evidence may include observable data indicating that there has been an adverse change in the payment status of borrowers in a group, or national or local economic conditions that correlate with defaults on assets in the group.

The loan impairment assessment considers the visible effects on current market conditions on the individual/collective assessment of loans and advances to customers' impairment. The Group has estimated the impairment loss provision for loans and advances to customers based on the internal methodology harmonized with UniCredit SpA policies. Because of the uncertainties on the local financial markets regarding assets valuation and operating environment of the borrowers, that Group's estimate could be revised after the date of the approval of the consolidated financial statements.

The impact in loss losses allowance has been computed in correlation with the LGD (loss given default) model typology used, therefore starting with 2020 when new LGD overall model has been implemented the impact has been computed by applying LGD overall down / up with 10%.

The impact in loan losses allowance of the increase/decrease by +/-10 percent of the probability of default and loss given default for collective assessment is presented below:

Entity / Impact RON thousands 2021	Impact PD up 10%	Impact PD down 10%	Impact LGD down 10%	Impact LGD up 10%
UCL	8,036	(8,482)	(8,929)	8,125
UCFIN	15,528	(15,525)	(22,090)	21,944
UCB	48,000	(48,000)	(60,609)	60,434
Consolidated	71,564	(72,007)	(91,628)	90,503

Entity / Impact RON thousands 2020	Impact PD up 10%	Impact PD down 10%	Impact LGD down 10%	Impact LGD up 10%
UCL	11,731	(12,382)	(13,034)	11,861
UCFIN	10,579	(10,046)	-	-
UCB	42,623	(42,623)	(56,436)	55,740
Consolidated	64,933	(65,051)	(69,470)	67,601

5. USE OF ESTIMATES AND JUDGEMENTS (continued)

a) Key sources of estimation uncertainty (continued)

Sensitivity analysis for assets at fair value through other comprehensive income (2021-2020).

The fair value of financial assets at fair value through other comprehensive income is directly dependent on the market yield variable and its changes impact the financial position and the net assets of the Group.

In case the market yield varies by +/-10 percent, the negative reserve recorded as at 31 December 2021 on financial assets at fair value through other comprehensive income would vary as follows:

31.12.2021	Bank				
In Thousand RON	Market Yield -10%	Market Yield +10%			
Financial assets at fair value through other comprehensive income denominated in RON	26,307	(25,535)			
Financial assets at fair value through other comprehensive income denominated in EUR	3,285	(3,217)			
Financial assets at fair value through other comprehensive income	29,592	(28,752)			

In case the market yield varies by +/-10 percent, the negative reserve recorded as at 31 December 2020 on financial assets at fair value through other comprehensive income would vary as follows:

31.12.2020	Bank				
In Thousand RON	Market Yield -10%	Market Yield +10%			
Financial assets at fair value through other comprehensive income denominated in RON	27,100	(26,570)			
Financial assets at fair value through other comprehensive income denominated in EUR	2,648	(2,621)			
Financial assets at fair value through other comprehensive income	29,748	(29,191)			

b) Critical accounting judgments in applying the Group's accounting policies

Financial assets and liabilities classification

The Group's accounting policies provide scope for assets and liabilities to be designated on inception into different accounting categories.

The classification and measurement of financial assets depends on the results of the SPPI and the business model test (please see financial assets sections of note 3). The Group determines the business model at a level that reflects how groups of financial assets are managed together to achieve a particular business objective. This assessment includes judgement reflecting all relevant evidence including how the performance of the assets is evaluated and their performance measured, the risks that affect the performance of the assets and how these are managed and how the managers of the assets are compensated.

Monitoring is part of the Group's continuous assessment of whether the business model for which the remaining financial assets are held continues to be appropriate and if it is not appropriate whether there has been a change in business model and so a prospective change to the classification of those assets.

When classifying financial assets or liabilities as "derivative assets / liabilities held for risk management", the Group has determined that it meets the description set out in accounting policy 3 h).

5. USE OF ESTIMATES AND JUDGEMENTS (continued)

b) Critical accounting judgments in applying the Group's accounting policies (continued)

Qualifying hedge relationships

In designating financial instruments in qualifying hedge relationships, the Group has determined that it expects the hedges to be highly effective over the period of the hedging relationship.

In accounting for derivatives as cash flow hedges, the Group has determined that the hedged cash flow exposure relates to highly probable future cash flows.

Determining fair values

The fair value of financial instruments that are not traded in an active market (for example, unlisted treasury securities and certificates of deposit) is determined by using valuation techniques. The Group uses its judgment to select the valuation method and make assumptions that are mainly based on market conditions existing at each reporting date.

The classification of FVTOCI assets between quoted and unquoted financial instruments is presented below:

31.12.2021		Group		Bank			
In Thousand RON	Listed*	Unlisted	Total	Listed*	Unlisted	Total	
Debt securities at fair value through other comprehensive income	1,639,118	29,868	1,668,986	1,639,118	29,868	1,668,986	
Equity instruments at fair value through other comprehensive income	-	8,429	8,429	-	6,083	6,083	
Total assets held at fair value through other comprehensive income	1,639,118	38,297	1,677,415	1,639,118	35,951	1,675,069	

^{*)} Listed financial instruments are those quoted on organized and regulated capital market

31.12.2020		Group		Bank			
In Thousand RON	Listed*	Unlisted	Total	Listed*	Unlisted	Total	
Debt securities at fair value through other comprehensive income	3,012,300	73	3,012,373	3,012,300	73	3,012,373	
Equity instruments at fair value through other comprehensive income	-	8,000	8,000	-	5,654	5,654	
Total assets held at fair value through other comprehensive income	3,012,300	8,073	3,020,373	3,012,300	5,727	3,018,027	

^{*)} Listed financial instruments are those quoted on organized and regulated capital market

The Group measures fair values using the following fair value hierarchy that reflects the significance of the inputs used in making the measurements:

- Level 1: Quoted market price (unadjusted) in an active market for an identical instrument to which the Bank has access at the measurement date. A quoted price on an active market provides the most reliable evidence (as for example the price) or indirect without other adjustments in determining the fair value anytime available.
- Level 2: Valuation techniques based on observable inputs, either directly (i.e., as prices) or indirectly (i.e., derived from prices). This category includes instruments valued using: quoted market prices in active markets for similar instruments; quoted prices for identical or similar instruments in markets that are considered less than active; or other valuation techniques where all significant inputs are directly or indirectly observable from market data.
- Level 3: Valuation techniques using significant unobservable inputs. This category includes all instruments where the valuation technique includes inputs not based on observable data and the unobservable inputs have a significant effect on the instrument's valuation. This category is for instruments that are valued based on unobservable assumptions.

5. USE OF ESTIMATES AND JUDGEMENTS (continued)

b) Critical accounting judgments in applying the Group's accounting policies (continued)

The table below presents the fair value of financial instruments measured at fair value, by the level in the fair value hierarchy into which the fair value measurement is categorized as of 31 December 2021:

31.12.2021	Group						
In RON thousands	Level 1	Level 2	Level 3	Total fair value	Total book value		
Trading assets							
Financial assets held for trading at fair value through profit or loss	178,284	33,817	494	212,595	212,595		
Derivatives financial instruments designated as hedging instruments	-	12,249	-	12,249	12,249		
Total trading assets	178,284	46,066	494	224,844	224,844		
Financial assets at fair value through other comprehensive income							
Debt instruments	1,622,693	-	46,293	1,668,986	1,668,986		
Equity instruments (minority holdings)	-	-	8,429	8,429	8,429		
Total assets at fair value through other comprehensive income	1,622,693	-	54,722	1,677,415	1,677,415		
Non-transactional financial assets at fair value mandatorily through profit or loss							
VISA Shares	-	23,839	22,921	46,760	46,760		
Total assets at fair value through profit or loss	-	23,839	22,921	46,760	46,760		
Liabilities designated for trading and for hedging							
Financial liabilities at fair value through profit or loss	-	31,629	500	32,129	32,129		
Derivatives financial instruments designated at hedging instruments	-	66,812	-	66,812	66,812		
Total liabilities designated for trading and for hedging	-	98,441	500	98,941	98,941		

5. USE OF ESTIMATES AND JUDGEMENTS (continued)

b) Critical accounting judgments in applying the Group's accounting policies (continued)

The table below presents the fair value of financial instruments measured at fair value, by the level in the fair value hierarchy into which the fair value measurement is categorized as of 31 December 2020:

31.12.2020	Group						
In RON thousands	Level 1	Level 2	Level 3	Total fair value	Total book value		
Trading assets							
Financial assets held for trading at fair value through profit or loss	358,955	152,835	309	512,099	512,099		
Total trading assets	358,955	152,835	309	512,099	512,099		
Financial assets at fair value through other comprehensive income							
Debt instruments	2,308,731	703,642	-	3,012,373	3,012,373		
Equity instruments (minority holdings)	-	-	8,000	8,000	8,000		
Total assets at fair value through other comprehensive income	2,308,731	703,642	8,000	3,020,373	3,020,373		
Non-transactional financial assets at fair value mandatorily through profit or loss							
VISA Shares	-	22,202	21,036	43,238	43,238		
Total assets at fair value through profit or loss	-	22,202	21,036	43,238	43,238		
Liabilities designated for trading and for hedging							
Financial liabilities at fair value through profit or loss	-	72,587	430	73,017	73,017		
Derivatives financial instruments designated at hedging instruments		81,216	-	81,216	81,216		
Total liabilities designated for trading and for hedging	-	153,803	430	154,233	154,233		

5. USE OF ESTIMATES AND JUDGEMENTS (continued)

b) Critical accounting judgments in applying the Group's accounting policies (continued)

The table below presents the fair value of financial instruments measured at fair value, by the level in the fair value hierarchy into which the fair value measurement is categorized as of 31 December 2021:

31.12.2021		Bank					
In RON thousands	Level 1	Level 2	Level 3	Total fair value	Total book value		
Trading assets							
Financial assets held for trading at fair value through profit or loss	178,284	33,817	494	212,595	212,595		
Derivatives financial instruments designated as hedging instruments	-	12,249	-	12,249	12,249		
Total trading assets	178,284	46,066	494	224,844	224,844		
Financial assets at fair value through other comprehensive income							
Debt instruments	1,622,693	-	46,293	1,668,986	1,668,986		
Equity instruments (minority holdings)	-	-	6,083	6,083	6,083		
Total assets at fair value through other comprehensive income	1,622,693	-	52,376	1,675,069	1,675,069		
Non-transactional financial assets at fair value mandatorily through profit or loss							
VISA Shares	-	23,839	22,921	46,760	46,760		
Total assets at fair value through profit or loss	-	23,839	22,921	46,760	46,760		
Liabilities designated for trading and for hedging							
Financial Liabilities at fair value through profit or loss	-	31,629	500	32,129	32,129		
Derivatives financial instruments designated as hedging instruments	-	66,812	-	66,812	66,812		
Total liabilities designated for trading and hedging		98,441	500	98,941	98,941		

5. USE OF ESTIMATES AND JUDGEMENTS (continued)

b) Critical accounting judgments in applying the Group's accounting policies (continued)

The table below presents the fair value of financial instruments measured at fair value, by the level in the fair value hierarchy into which the fair value measurement is categorized as of 31 December 2020:

31.12.2020	Bank					
In RON thousands	Level 1	Level 2	Level 3	Total fair value	Total book value	
Trading assets						
Financial assets held for trading at fair value through profit or loss	358,955	152,835	309	512,099	512,099	
Total trading assets	358,955	152,835	309	512,099	512,099	
Financial assets at fair value through other comprehensive income						
Debt instruments	2,308,731	703,642	-	3,012,373	3,012,373	
Equity instruments (minority holdings)	-	-	5,654	5,654	5,654	
Total assets at fair value through other comprehensive income	2,308,731	703,642	5,654	3,018,027	3,018,027	
Non-transactional financial assets at fair value mandatorily through profit or loss						
VISA Shares	-	22,202	21,036	43,238	43,238	
Total assets at fair value through profit or loss	-	22,202	21,036	43,238	43,238	
Liabilities designated for trading and for hedging						
Financial Liabilities at fair value through profit or loss	-	72,587	430	73,017	73,017	
Derivatives financial instruments designated as hedging instruments	-	81,216	-	81,216	81,216	
Total liabilities designated for trading and hedging	-	153,803	430	154,233	154,233	

5. USE OF ESTIMATES AND JUDGEMENTS (continued)

b) Critical accounting judgments in applying the Group's accounting policies (continued)

The table below presents an analysis of the movement of financial instruments held at fair value classified as Level 3, for the year ended 31 December 2021:

31.12.2021				Group			
In RON thousands	Balance at 31 December 2020	Gains / Losses in profit or loss	Gains / Losses in other comprehensive income	Additions	Disposals (-)	Foreign Currency Exchange Effect	Balance at 31 December 2021
Financial assets held for trading	309	(432)	-	7,747	(7,130)	-	494
Financial assets held for trading at fair value through profit or loss	309	(432)	-	7,747	(7,130)	-	494
Non-transactional financial assets at fair value mandatorily through profit or loss	21,036	(261)	-	-	-	2,146	22,921
VISA Shares	21,036	(261)	-	-	-	2,146	22,921
Financial assets at fair value through other comprehensive income	8,000	-	429	-	-	-	8,429
Equity instruments (minority holdings)	8,000	-	429	-	-	-	8,429
Total assets	29,345	(693)	429	7,747	(7,130)	2,146	31,844
Financial liabilities designated for trading	430	(429)	-	8,418	(7,919)	-	500
Derivatives financial instruments	430	(429)	-	8,418	(7,919)	-	500
Total liabilities	430	(429)	-	8,418	(7,919)	-	500

5. USE OF ESTIMATES AND JUDGEMENTS (continued)

b) Critical accounting judgments in applying the Group's accounting policies (continued)

The table below presents an analysis of the movement of financial instruments held at fair value classified as Level 3, for the year ended 31 December 2020:

31.12.2020				Group			
In RON thousands	Balance at 31 December 2019	Gains / Losses in profit or loss	Gains / Losses in other comprehensive income	Additions	Disposals (-)	Foreign Currency Exchange Effect	Balance at 31 December 2020
Financial assets held for trading	849	(390)	-	15,020	(15,170)	-	309
Financial assets held for trading at fair value through profit or loss	849	(390)	-	15,020	(15,170)	-	309
Non-transactional financial assets at fair value mandatorily through profit or loss	39,620	-	-	-	(17,021)	(1,563)	21,036
VISA Shares	39,620	-	-	-	(17,021)	(1,563)	21,036
Financial assets at fair value through other comprehensive income	7,857	-	143	-	-	-	8,000
Equity instruments (minority holdings)	7,857	-	143	-	-	-	8,000
Total assets	48,326	(390)	143	15,020	(32,191)	(1,563)	29,345
Financial liabilities designated for trading	849	(388)	-	15,415	(15,446)	-	430
Derivatives financial instruments	849	(388)	-	15,415	(15,446)	-	430
Total liabilities	849	(388)	-	15,415	(15,446)	-	430

5. USE OF ESTIMATES AND JUDGEMENTS (continued)

b) Critical accounting judgments in applying the Group's accounting policies (continued)

The table below presents an analysis of the movement of financial instruments held at fair value classified as Level 3, for the year ended 31 December 2021:

31.12.2021				Bank			
In RON thousands	Balance at 31 December 2020	Gains / Losses in profit or loss	Gains / Losses in other comprehensive income	Additions	Disposals (-)	Foreign Currency Exchange Effect	Balance at 31 December 2021
Financial assets held for trading	309	(432)	-	7,747	(7,130)	-	494
Financial assets held for trading at fair value through profit or loss	309	(432)	-	7,747	(7,130)	-	494
Non-transactional financial assets at fair value mandatorily through profit or loss	21,036	(261)	-	-	-	2,146	22,921
VISA Shares	21,036	(261)	-	-	-	2,146	22,921
Financial assets at fair value through other comprehensive income	5,654	-	429	-	-	-	6,083
Equity instruments (minority holdings)	5,654	-	429	-	-	-	6,083
Total assets	26,999	(693)	429	7,747	(7,130)	2,146	29,498
Financial liabilities designated for trading	430	(429)	-	8,418	(7,919)	-	500
Derivatives financial instruments	430	(429)	-	8,418	(7,919)	-	500
Total liabilities	430	(429)	-	8,418	(7,919)	-	500

5. USE OF ESTIMATES AND JUDGEMENTS (continued)

b) Critical accounting judgments in applying the Group's accounting policies (continued)

The table below presents an analysis of the movement of financial instruments held at fair value classified as Level 3, for the year ended 31 December 2020:

31.12.2020				Bank			
In RON thousands	Balance at 31 December 2019	Gains / Losses in profit or loss	Gains / Losses in other comprehensive income	Additions	Disposals (-)	Foreign Currency Exchange Effect	Balance at 31 December 2020
Financial assets held for trading	849	(390)	-	15,020	(15,170)	-	309
Financial assets held for trading at fair value through profit or loss	849	(390)	-	15,020	(15,170)	-	309
Non-transactional financial assets at fair value mandatorily through profit or loss	39,620	-	-	-	(17,021)	(1,563)	21,036
VISA Shares	39,620	-	-	-	(17,021)	(1,563)	21,036
Financial assets at fair value through other comprehensive income	5,511	-	143	-	-	-	5,654
Equity instruments (minority holdings)	5,511	-	143	-	-	-	5,654
Total assets	45,980	(390)	143	15,020	(32,191)	(1,563)	26,999
Financial liabilities designated for trading	849	(388)	-	15,415	(15,446)	-	430
Derivatives financial instruments	849	(388)	-	15,415	(15,446)	-	430
Total liabilities	849	(388)	-	15,415	(15,446)	-	430

6. ACCOUNTING CLASSIFICATION AND FAIR VALUE OF FINANCIAL ASSETS/LIABILITIES

The table below sets out the Group's carrying amounts of each class of financial assets and liabilities, and their fair values.

31.12.2021			Group			
In RON thousands	At fair value through profit or loss - held for trading	At amortized cost	Financial assets held at fair value through other comprehensive income	Designated at fair value through profit or loss	Total carrying amount	Fair value
Cash and cash equivalents	-	11,269,108	-	-	11,269,108	11,269,108
Financial assets at fair value through profit or loss	259,355	-	-	-	259,355	259,355
Loans and advances to banks at amortized cost	-	493,611	-	-	493,611	488,513
Loans and advances to customers at amortized cost	-	29,395,410	-	-	29,395,410	29,119,495
Net lease receivables	-	3,722,302	-	-	3,722,302	3,636,027
Debt instruments at amortized cost	-	7,950,629	-	-	7,950,629	7,509,988
Financial assets at fair value through other comprehensive income	-	-	1,677,415	-	1,677,415	1,677,415
Other financial assets at amortized cost	-	209,484	-	-	209,484	209,484
Total financial assets	259,355	53,040,544	1,677,415	-	54,977,314	54,169,385
Financial liabilities at fair value through profit or loss	32,129	-	-	-	32,129	32,129
Derivatives liabilities designated as hedging instruments	66,812	-	-	-	66,812	66,812
Deposits from banks	-	666,990	-	-	666,990	663,580
Loans from banks and other financial institutions, including subordinated liabilities	-	5,115,056	-	-	5,115,056	5,107,866
Debt securities issued	-	2,491,879	-	-	2,491,879	2,491,879
Deposits from customers	-	39,815,528	-	-	39,815,528	39,611,993
Other financial liabilities at amortized cost	-	500,899	-	-	500,899	500,899
Lease liabilities	-	168,791	-	-	168,791	168,791
Total financial liabilities	98,941	48,759,143	-	-	48,858,084	48,643,949

6. ACCOUNTING CLASSIFICATION AND FAIR VALUE OF FINANCIAL ASSETS/LIABILITIES (continued)

The table below sets out the Group's carrying amounts of each class of financial assets and liabilities, and their fair values.

31.12.2020			Group			
In RON thousands	At fair value through profit or loss - held for trading	At amortized cost	Financial assets held at fair value through other comprehensive income	Designated at fair value through profit or loss	Total carrying amount	Fair value
Cash and cash equivalents	-	12,236,808	-	-	12,236,808	12,236,808
Financial assets at fair value through profit or loss	555,337	-	-	-	555,337	555,337
Loans and advances to banks at amortized cost	-	212,130	-	-	212,130	213,807
Loans and advances to customers at amortized cost	-	25,229,315	-	-	25,229,315	25,047,716
Net lease receivables	-	3,515,814	-	-	3,515,814	3,574,683
Debt instruments at amortized cost	-	6,148,138	-	-	6,148,138	6,153,873
Financial assets at fair value through other comprehensive income	-	-	3,020,373	-	3,020,373	3,020,373
Other financial assets at amortized cost	-	138,777	-	-	138,777	138,775
Total financial assets	555,337	47,480,982	3,020,373	-	51,056,692	50,941,372
Financial liabilities at fair value through profit or loss	73,017	-	-	-	73,017	73,017
Derivatives liabilities designated as hedging instruments	81,216	-	-	-	81,216	81,216
Deposits from banks	-	595,076	-	-	595,076	593,643
Loans from banks and other financial institutions, including subordinated liabilities	-	6,494,260	-	-	6,494,260	6,483,303
Debt securities issued	-	1,922,036	-	-	1,922,036	1,922,036
Deposits from customers	-	35,772,365	-	-	35,772,365	35,685,036
Other financial liabilities at amortized cost	-	518,044	-	-	518,044	518,043
Lease liabilities	-	196,836	-	-	196,836	196,836
Total financial liabilities	154,233	45,498,617	-	-	45,652,850	45,553,130

6. ACCOUNTING CLASSIFICATION AND FAIR VALUE OF FINANCIAL ASSETS/LIABILITIES (continued)

The table below sets out the Bank's carrying amounts of each class of financial assets and liabilities, and their fair values.

31.12.2021			Bank			
In RON thousands	At fair value through profit or loss - held for trading	At amortized cost	Financial assets held at fair value through other comprehensive income	Designated at fair value through profit or loss	Total carrying amount	Fair value
Cash and cash equivalents	-	11,269,028	-	-	11,269,028	11,269,028
Financial assets at fair value through profit or loss	259,355	-	-	-	259,355	259,355
Loans and advances to banks at amortized cost	-	493,611	-	-	493,611	488,513
Loans and advances to customers at amortized cost	-	27,427,573	-	-	27,427,573	27,145,768
Debt instruments at amortized cost	-	7,950,629	-	-	7,950,629	7,509,988
Financial assets at fair value through other comprehensive income	-	-	1,675,069	-	1,675,069	1,675,069
Other financial assets at amortized cost	-	192,123	-	-	192,123	192,123
Total financial assets	259,355	47,332,964	1,675,069	-	49,267,388	48,539,844
Financial liabilities at fair value through profit or loss	32,129	-	-	-	32,129	32,129
Derivatives liabilities designated as hedging instruments	66,812	-	-	-	66,812	66,812
Deposits from banks	-	666,990	-	-	666,990	663,580
Loans from banks and other financial institutions, including subordinated liabilities	-	1,406,246	-	-	1,406,246	1,399,056
Debt securities issued	-	1,014,391	-	-	1,014,391	1,014,391
Deposits from customers	-	40,069,143	-	-	40,069,143	39,864,283
Other financial liabilities at amortized cost	-	434,967	-	-	434,967	434,967
Lease liabilities	-	164,895	-	-	164,895	164,895
Total financial liabilities	98,941	43,756,632	-	-	43,855,573	43,640,113

6. ACCOUNTING CLASSIFICATION AND FAIR VALUE OF FINANCIAL ASSETS/LIABILITIES (continued)

The table below sets out the Bank's carrying amounts of each class of financial assets and liabilities, and their fair values.

31.12.2020	Bank					
In RON thousands	At fair value through profit or loss - held for trading	At amortized cost	Financial assets held at fair value through other comprehensive income	Designated at fair value through profit or loss	Total carrying amount	Fair value
Cash and cash equivalents	-	12,229,61	-	-	12,229,614	12,229,614
Financial assets at fair value through profit or loss	555,337	-	-	-	555,337	555,337
Loans and advances to banks at amortized cost	-	212,130	-	-	212,130	213,807
Loans and advances to customers at amortized cost	-	22,286,54	-	-	22,286,540	22,060,028
Debt instruments at amortized cost	-	6,148,138	-	-	6,148,138	6,153,873
Financial assets at fair value through other comprehensive income	-	-	3,018,027	-	3,018,027	3,018,027
Other financial assets at amortized cost	-	113,032	-	-	113,032	113,032
Total financial assets	555,337	40,989,45	3,018,027	-	44,562,818	44,343,718
Financial liabilities at fair value through profit or loss	73,017	-	-	-	73,017	73,017
Derivatives liabilities designated as hedging instruments	81,216	-	-	-	81,216	81,216
Deposits from banks	-	595,076	-	-	595,076	593,643
Loans from banks and other financial institutions, including subordinated liabilities	-	1,600,669	-	-	1,600,669	1,596,814
Debt securities issued	-	470,747	-	-	470,747	470,747
Deposits from customers	-	36,259,08	-	-	36,259,081	36,171,751
Other financial liabilities at amortized cost	-	453,359	-	-	453,359	453,359
Lease liabilities	-	192,717	-	-	192,717	192,717
Total financial liabilities	154,233	39,571,64	-	-	39,725,882	39,633,264

7. NET INTEREST INCOME

	Grou	ıp	Bank	
In RON thousands	31.12.2021	31.12.2020	31.12.2021	31.12.2020
Interest income				
Interest and similar income arising from:				
Loans and advances to customers*	1,229,610	1,311,182	933,038	972,748
Net Lease receivables	130,503	129,245	-	-
Treasury bills and bonds at fair value through other comprehensive income	63,983	171,306	63,983	171,306
Debt instruments at amortized cost	251,414	109,100	251,414	109,100
Current accounts and placements with banks	17,284	38,257	17,277	38,119
Negative interest from financial liabilities	733	127	733	127
Total interest income	1,693,527	1,759,217	1,266,445	1,291,400
Interest expense				
Interest expense and similar charges arising from:				
Deposits from customers	106,741	196,852	106,904	197,262
Loans from banks and other financial institutions	139,447	167,528	34,485	38,760
Deposits from banks	6,055	15,758	6,055	15,758
Repurchase agreements	83	549	83	549
Interest related to the bonds issued	33,407	39,806	13,717	20,397
Hedging derivatives	-	-	-	-
Negative interest on financial assets	30,434	28,564	30,434	28,564
Debt from leasing operations	872	1,254	659	1,039
Defined benefit obligations	239	240	239	240
Total interest expense	317,278	450,551	192,576	302,569
Net interest income	1,376,249	1,308,666	1,073,869	988,831

^{*)} Interest income as at December 2021 includes expenses with interest adjustments related to depreciated financial assets in the total amount of RON thousands 48,880 (31 December 2020: RON thousands 84,551) for the Group and RON thousands 29,357 (31 December 2020: RON thousands 43,524) for the Bank.

Interest expense and income on assets and liabilities, other than those that are recognized at fair value through profit or loss, are calculated using the effective interest rate method.

8. NET FEES AND COMMISSIONS INCOME

	Grou	Group		k
In RON thousands	31.12.2021	31.12.2020	31.12.2021	31.12.2020
Fees and commissions income				
Payments transactions	351,433	280,791	351,433	278,146
Risk participation fee (refer to Note 43)	100	193	100	193
Guarantees and letters of credit	33,636	34,454	33,636	34,454
Loan administration	37,246	13,850	13,462	7,882
Commissions from other types of financial services	85,202	77,827	108,438	77,092
Commissions from insurance intermediation	62,205	40,532	8,251	7,643
Commissions on securities transactions	4,468	5,161	4,468	5,161
Total fees and commission income	574,290	452,808	519,788	410,571
Fees and commission expense				
Inter-banking fees	95,073	67,522	94,196	67,559
Payments transactions	65,321	57,570	61,494	53,030
Commitments and similar fees	223	471	223	471
Intermediary agents fees	8,924	5,048	3,467	3,088
Other	17,566	15,591	14,137	13,828
Total fees and commissions expense	187,107	146,202	173,517	137,976
Net fees and commissions income	387,183	306,606	346,271	272,595

9. NET INCOME FROM TRADING AND OTHER FINANCIAL INSTRUMENTS AT FAIR VALUE THROUGH PROFIT AND LOSS

	Gro	up	Bar	nk
In RON thousands	31.12.2021	31.12.2020	31.12.2021	31.12.2020
Net gains from foreign exchange operations (including FX derivatives)	335,797	284,345	335,810	284,424
Net gains / (losses) from interest derivatives	(967)	(12,977)	(967)	(13,054)
Net income / (losses) from trading bonds	(19,610)	22,935	(19,610)	22,935
Net gains / (losses) from other derivatives	691	4,224	691	4,224
Net income from trading for financial instruments held at fair value through profit or loss	315,911	298,527	315,924	298,529
Net gains from non-transactional financial instruments held at fair value through profit or loss	(589)	6,659	(589)	6,659
Net income from financial instruments held at fair value through profit or loss	315,322	305,186	315,335	305,188

10. DIVIDENDS INCOME

The Group received dividends from the following companies:

	Gro	ир	Bank		
in RON thousands	31.12.2021	31.12.2020	31.12.2021	31.12.2020	
Transfond SA	1,992	1,698	1,992	1,698	
Biroul de Credit SA	237	274	237	274	
Total dividends income	2,229	1,972	2,229	1,972	

^{*)} Revenue from dividends on Visa shares is reported under earnings on non-trading financial assets, measured at fair value through profit or loss.

11. PERSONNEL EXPENSES

	Group		Ban	k
In RON thousands	31.12.2021	31.12.2020	31.12.2021	31.12.2020
Wages and salaries	445,146	414,974	393,772	366,136
Social security charges, unemployment fund and health fund	13,064	12,607	11,616	11,260
Other (income)/costs	9,347	1,087	6,728	(1,304)
Total	467,557	428,668	412,116	376,092

The number of employees of the Group at 31 December 2021 was 3,358 (31 December 2020: 3,390). The number of employees of the Bank at 31 December 2021 was 3,001 (31 December 2020: 3,024).

Remuneration of Board's members for 2021 was RON thousands 15,977 (2020: RON thousands 15,742).

The Group has in place incentive plans for its senior management, consisting in stock options and performance shares which provide that UniCredit SpA ("the Parent") shares will be settled to the grantees. The cost of this scheme is incurred by the Group and not by its Parent, and as a consequence, it is recognised as an employee benefit expense (please refer to Note 3 x (iii)). In 2021 the Bank paid in RON thousands equivalent 1,836 (2020: RON thousands equivalent 718), related to these benefits.

12. DEPRECIATION AND AMORTISATION

	Group		Bar	nk
in RON thousands	31.12.2021	31.12.2020	31.12.2021	31.12.2020
Depreciation expenses related to tangible assets	35,325	34,897	32,708	31,967
Depreciation expenses related to the rights of use (please see Note 3n and Note 45)	64,253	63,578	59,013	58,641
Write-off of property, plant and equipment	942	260	942	260
Depreciation expenses of intangible assets	58,380	51,919	53,513	47,431
Net expenses/(income) from disposal of intangible assets	433	51	433	51
Total	159,333	150,705	146,609	138,350

13. OTHER ADMINISTRATIVE COSTS

	Gro	Group		nk
in RON thousands	31.12.2021	31.12.2020	31.12.2021	31.12.2020
Office space expenses (rental, maintenance, other)	35,765	37,501	31,884	33,889
IT services	120,201	110,259	117,393	105,285
Other taxes and duties	78,665	56,064	78,665	56,064
Communication expenses	18,561	21,611	15,757	19,004
Advertising and promotional expenses	34,326	26,815	26,489	24,371
Consultancy, legal and other professional services	9,247	10,497	5,075	5,871
Materials and consumables	7,631	11,264	6,633	10,290
Personnel training and recruiting	1,692	1,859	1,135	1,222
Insurance expenses	3,959	3,836	3,222	3,083
Other	33,480	24,149	30,376	20,650
Total	343,527	303,855	316,629	279,729

The fees due by the Group for 2021 year to the auditing firm Deloitte and other companies from their group, without VAT, were as follows:

- audit and assurance services: RON thousands 2,902 (31 December 2020: RON thousands 3,000);
- tax services related to transfer price matters: RON thousands 0 (31 December 2020: RON thousands 88).
- other services: RON thousands 364 (31 December 2020: RON thousands 0).

The fees due by UniCredit Bank SA for 2021 year to the auditing firm Deloitte and other companies from their group, without VAT, were as follows:

- audit and assurance services: RON thousands 1,875 (31 December 2020: RON thousands 1,827)
- tax services related to transfer price matters: RON thousands 0 (31 December 2020: RON thousands 88);
- other services: RON thousands 85 (31 December 2020: RON thousands 0).

14. OTHER OPERATING EXPENSES

	Group		Bar	nk
in RON thousands	31.12.2021	31.12.2020	31.12.2021	31.12.2020
Expenses with third party services for recovery of assets	14,149	5,731	-	-
Net income/expenses regarding repossessed assets	2,690	(7,438)	-	-
Other operating expenses	21,490	23,416	10,711	10,973
Total	38,329	21,709	10,711	10,973

15. NET IMPAIRMENT LOSSES ON FINANCIAL ASSETS

	Group		Ban	k
In RON thousands	31.12.2021	31.12.2020	31.12.2021	31.12.2020
Net provision charges for loans and advances to customers (Note 22)	263,897	520,506	204,271	409,596
Net provision charges for banks	(4,090)	525	(3,847)	931
Net provision charges for securities	(5,516)	1,749	(5,516)	1,749
Loans written-off	1,094	2,063	1,094	2,063
Net provision charges for lease receivables (Note 23)	11,124	33,359	-	-
Recoveries from loans previously written-off	(106,063)	(55,327)	(106,063)	(55,327)
Net provisions charges for other financial instruments	6,533	8,043	8,001	7,449
Total	166,979	510,918	97,940	366,461

16. NET PROVISIONS LOSSES

In DON thousands	Grou	ıp	Bank		
In RON thousands	31.12.2021	31.12.2020	31.12.2021	31.12.2020	
Net provision charges/(releases) for financial guarantees and off-balance commitments (Note 38)	20,005	(1,915)	20,874	(3,313)	
Net provision charges/(releases) for litigations (Note 38)	(24,980)	(17,262)	(1,117)	(317)	
Other net charges of provisions (Note 38)	(937)	(733)	196	(23,713)	
Net (gains)/losses from provisions	(5,912)	(19,910)	19,953	(27,343)	

17. NET GAINS / (LOSSES) ON OTHER INVESTMENTS

	Group		Bank		
in RON thousands	31.12.2021	31.12.2020	31.12.2021	31.12.2020	
Gains on equity liquidation	(403)	-	-	-	
Gains/ (losses) on disposals groups held for sale assets	78	-	78	-	
Net Profit / (Loss) from other investment activities	(325)	-	78	-	

18. INCOME TAX

The reconciliation of profit before tax to income tax expense in the income statement is presented below:

	Group	0	Bank		
In RON thousands	31.12.2021	31.12.2020	31.12.2021	31.12.2020	
Profit/ (Loss) before tax	952,815	674,668	754,251	545,272	
Direct taxes at 16% (2020: 16%) of taxable profits determined in accordance with Romanian law	(143,663)	(95,951)	(106,182)	(59,931)	
Additional tax expenses*	(6,891)	(79,015)	(7,500)	(79,015)	
Deferred tax income	3,390	4,231	(1,263)	(2,664)	
Income tax	(147,164)	(170,735)	(114,945)	(141,610)	
Profit/ (Loss) before tax	952,815	674,668	754,251	545,272	
Taxation at statutory rate of 16%	(152,450)	(107,947)	(120,680)	(87,244)	
Non-deductible expenses	(88,535)	(80,922)	(68,017)	(54,147)	
Non-taxable revenues	73,332	65,730	62,804	55,785	
Origination and reversal of temporary differences	3,804	4,941	(1,263)	(2,664)	
Fiscal credit	23,577	26,478	19,711	25,675	
Additional tax expenses*	(6,891)	(79,015)	(7,500)	(79,015)	
Taxation in the income statement	(147,164)	(170,735)	(114,945)	(141,610)	

^{*} In September 2020, the result of the tax audit for the period 2013 – 2017 was received by the Bank, consisting in additional tax expense of RON thousands 62,656 (additional CIT RON thousands 34,529 and additional WHT RON thousands 28,127). The analysis of the tax audit team was focused on the loans and deposits carried out by the Bank with its affiliated entities. Thus, following the checks and analyzes performed, the tax audit team proceeded to establish certain transfer pricing adjustments, as in their view certain interest rates did not fall within the market values. UniCredit Romania has challenged the findings of the tax audit through a tax appeal in a preliminary phase. Further, on April 28, 2021 the Bank received the Tax authority decision, according to which the amounts mentioned above should be reduced by MRON 1.2 (CIT: MRON 0.6, WHT: MRON 0.6). Given the results, the Bank decided to further appeal the decision of the RTA by going to the local court. This request was submitted on November 1, 2021. The local court file and its results will be further monitored and additional measures regarding the internal process and actions will be taken, if case.

19. CASH AND CASH EQUIVALENTS

	Grou	Group		k
In RON thousands	31.12.2021	31.12.2020	31.12.2021	31.12.2020
Accounts at NBR	3,105,944	4,554,747	3,105,944	4,554,747
Cash (including cash in ATMs)	1,972,680	1,695,242	1,972,673	1,695,232
Short term Money Market placements	6,112,033	5,915,625	6,112,033	5,915,625
Current balances with other banks	79,849	76,449	79,775	69,268
Total gross value	11,270,506	12,242,063	11,270,425	12,234,872
Impairment allowance	(1,398)	(5,255)	(1,397)	(5,258)
Total net book value	11,269,108	12,236,808	11,269,028	12,229,614

The balance of current accounts with the National Bank of Romania represents the minimum reserve maintained in accordance with the National Bank of Romania requirements. As at 31 December 2021, the minimum reserve level was settled as 8% (31 December 2020: 8%) for liabilities to customers in RON and 5% (31 December 2020: 5%) for liabilities to customers in foreign currency both with residual maturity less than 2 years from the end of reporting period and for liabilities with the residual maturity greater than 2 years with reimbursement, transfer and anticipated withdrawals clause or 0% for all the other liabilities included in the calculation base.

20. DERIVATIVE ASSETS/LIABILITIES AT FAIR VALUE THROUGH PROFIT OR LOSS

• Financial assets at fair value through profit or loss

	Gro	Group		ınk
In RON thousands	31.12.2021	31.12.2021 31.12.2020		31.12.2020
Derivatives	33,353	75,768	33,353	75,768
Investment securities held for trading	179,242	436,331	179,242	436,331
VISA Shares*	46,760	43,238	46,760	43,238
Total	259,355	555,337	259,355	555,337

^{*)} VISA Inc shares class A are classified as "Capital Instruments – Financial assets at fair value through profit and loss" and VISA Inc shares class C are classified as "Debt Instruments – Financial assets at fair value through profit and loss" (as described in Note 3 b1) iv) and Note 3 o) iii).

	Group Bank		nk	
In RON thousands	31.12.2021	31.12.2020	31.12.2021	31.12.2020
Equity instruments (Class A)	23,839	22,202	23,839	22,202
Debt instruments (Class C)	22,921	21,036	22,921	21,036
Total VISA Shares	46,760	43,238	46,760	43,238

	Grou	Jb	Bank		
In RON thousands	31.12.2021	31.12.2020	31.12.2021	31.12.2020	
Investment-grade	236,100	517,280	236,100	517,280	
No rating*	23,255	38,057	23,255	38,057	
Total	259,355	555,337	259,355	555,337	

^{*)} The majority of these represent financial assets at fair value through profit or loss (derivatives contracts) for which the counterparties are Romanian companies.

The analysis is based on the ratings issued by Standard & Poor, if available, or by Moody's and Fitch converted to the nearest equivalent on the Standard rating scale. & Poor.

The investment-grade category includes financial assets at fair value through profit or loss (derivatives contracts, investment securities held for trading, VISA shares) for which the counterparties have the following ratings: A+, A, A-, BBB+, BBB, BBB-, BAA1 and BAA3.

The Non-investment grade category includes financial assets at fair value through profit or loss for which the counterparties have the following ratings: BB+, BB- and B+.

The No-rating category includes financial assets at fair value through profit or loss for which the counterparties have no ratings.

20. DERIVATIVE ASSETS/LIABILITIES AT FAIR VALUE THROUGH PROFIT OR LOSS (continued)

• Derivative assets/ liabilities

		Group			Bank	
		31.12.2021			31.12	.2021
In RON thousands	Notional	Presen	t value	Notional	Presen	t value
	amount	Assets	Liabilities	amount	Assets	Liabilities
Foreign currency Derivatives						
Forward contracts	3,424,330	11,781	5,414	3,424,330	11,781	5,414
Purchased options	157,886	638	-	157,886	638	-
Sold options	156,714	-	638	156,714	-	638
Total foreign currency derivatives	3,738,930	12,419	6,052	3,738,930	12,419	6,052
Interest rates derivatives						
Interest Rate Swaps	3,622,006	17,145	22,201	3,622,006	17,145	22,201
Purchased options	456,863	3,248	-	456,863	3,248	-
Sold options	456,863	-	3,335	456,863	-	3,335
Total interest rate derivatives	4,535,732	20,393	25,536	4,535,732	20,393	25,536
Other derivatives on purchased merchandise	2,217	541	-	2,217	541	-
Other derivatives on sold merchandise	2,217	-	541	2,217	-	541
Total derivatives - merchandise	4,434	541	541	4,434	541	541
Total	8,279,096	33,353	32,129	8,279,096	33,353	32,129

		Group			Bank	
		31.12.2020			31.12	.2020
In RON thousands	Notional	Presen	t value	Notional	Presen	t value
	amount	Assets	Liabilities	amount	Assets	Liabilities
Foreign currency Derivatives						
Forward contracts	3,898,650	24,245	15,861	3,898,650	24,245	15,861
Purchased options	159,158	217	7	159,158	217	7
Sold options	159,158	-	217	159,158	-	217
Total foreign currency derivatives	4,216,966	24,462	16,085	4,216,966	24,462	16,085
Interest rates derivatives						
Interest Rate Swaps	2,339,452	24,687	29,330	2,339,452	24,687	29,330
Purchased options	558,310	10,179	9,679	558,310	10,179	9,679
Sold options	558,310	-	1,511	558,310	-	1,511
Total interest rate derivatives	3,456,072	34,866	40,520	3,456,072	34,866	40,520
Other derivatives on purchased merchandise	70,161	16,440	-	70,161	16,440	-
Other derivatives on sold merchandise	70,161	-	16,412	70,161	-	16,412
Total derivatives - merchandise	140,322	16,440	16,412	140,322	16,440	16,412
Total	7,813,360	75,768	73,017	7,813,360	75,768	73,017

As at 31 December 2021, the Bank has non-matured SPOT foreign currency transactions, as follows: assets notional amount RON thousands 742,484 (as at 31 December 2020: RON thousands 2,662,580) and liabilities notional amount RON thousands 742,305 (as at 31 December 2020: RON thousands 2,663,302). The net present value for SPOT transactions amounted to RON thousands 179 (asset) (as at 31 December 2020: RON thousands 722 (liability)).

21. LOANS AND ADVANCES TO BANKS

	Gro	oup	Ва	nk
In RON thousands	31.12.2021	31.12.2020	31.12.2021	31.12.2020
Loans to banks - non-residents	493,611	209,464	493,611	209,464
Loans to banks - residents	-	2,666	-	2,666
Total	493,611	212,130	493,611	212,130

Loans to banks include money market deposits to domestic and foreign commercial banks. These exposures with grade from 1 to 7 (31 December 2020: 1 to 7) are assessed as performing according with Bank's internal rating as at 31 December 2021 and 31 December 2020.

	Group Banl		nk	
In RON thousands	31.12.2021	31.12.2020	31.12.2021	31.12.2020
Investment-grade	493,611	212,130	493,611	212,130
Total	493,611	212,130	493,611	212,130

The analysis is based on the ratings issued by Standard & Poor, if available, or by Moody's and Fitch converted to the nearest equivalent on the Standard & Poor rating scale.

The investment-grade category includes loans to banks for which the debtor has the following ratings: A+, A, A-, BBB+, BBB-, BAA1 and BAA3.

The Non-investment grade category includes loans to banks for which the debtor has the following ratings: BB+, BB- and B+.

The No-rating category includes loans to banks for which the debtor has no ratings.

For further details on the asset quality of this portfolio please see Note 4.c.(iii) – Loans and advances to banks.

22. LOANS AND ADVANCES TO CUSTOMERS

The Group's commercial lending is concentrated on companies and individuals located mainly in Romania. The below amounts show gross book value and provision for impairment after including IRC.

The breakdown of loan portfolio by type of loan was as follows:

Group					
in RON thousands	Stage 1 and Stage 2	Stage 3	Of which: POCI financial assets	31.12.2021	
Mortgages	6,544,829	260,297	-	6,805,126	
Personal loans and car loans	1,962,047	113,346	-	2,075,393	
Credit cards and overdraft	224,516	15,251	-	239,767	
Corporate loans	16,848,943	943,858	16,248	17,792,801	
SME loans	3,170,565	266,491	-	3,437,056	
Factoring, Discounting, Forfaiting	752,245	162,081	-	914,326	
Loans and advances to customers before provisions	29,503,145	1,761,324	16,248	31,264,469	
Less provision for impairment losses on loans	(566,673)	(1,302,386)	(856)	(1,869,059)	
Net loans and advances to customers	28,936,472	458,938	15,392	29,395,410	

	Group				
in RON thousands	Stage 1 and Stage 2	Stage 3	Of which: POCI financial assets	31.12.2020	
Mortgages	5,951,808	297,752	-	6,249,560	
Personal loans and car loans	1,932,773	143,422	-	2,076,195	
Credit cards and overdraft	234,085	15,231	-	249,316	
Corporate loans	13,516,103	921,243	22,967	14,437,346	
SME loans	2,873,391	293,597	-	3,166,988	
Factoring, Discounting, Forfaiting	599,351	252,908	-	852,259	
Loans and advances to customers before provisions	25,107,511	1,924,153	22,967	27,031,664	
Less provision for impairment losses on loans	(487,368)	(1,314,981)	(3,519)	(1,802,349)	
Net loans and advances to customers	24,620,143	609,172	19,448	25,229,315	

The Bank's commercial lending is concentrated on companies and individuals located in Romania mainly. The breakdown of loan portfolio by type of loan was as follows:

	Ban	k		
in RON thousands	Stage 1 and Stage 2	Stage 3	Of which: POCI financial assets	31.12.2021
Mortgages	6,544,830	260,297	-	6,805,127
Personal loans and car loans	23,707	6,549	-	30,256
Credit cards and overdraft	111,518	10,669	-	122,187
Corporate loans	17,619,075	943,857	16,248	18,562,932
SME loans	2,382,144	216,169	-	2,598,313
Factoring, Discounting, Forfaiting	752,245	162,081	-	914,326
Loans and advances to customers before provisions	27,433,519	1,599,622	16,248	29,033,141
Less provision for impairment losses on loans	(410,920)	(1,194,648)	(856)	(1,605,568)
Net loans and advances to customers	27,022,599	404,974	15,392	27,427,573

22. LOANS AND ADVANCES TO CUSTOMERS (continued)

Bank					
in RON thousands	Stage 1 and Stage 2	Stage 3	Of which: POCI financial assets	31.12.2020	
Mortgages	5,951,808	297,752	-	6,249,560	
Personal loans and car loans	35,754	7,376	-	43,130	
Credit cards and overdraft	116,851	9,043	-	125,894	
Corporate loans	13,416,178	921,243	22,967	14,337,421	
SME loans	1,987,348	245,203	-	2,232,551	
Factoring, Discounting, Forfaiting	599,351	252,908	-	852,259	
Loans and advances to customers before provisions	22,107,290	1,733,525	22,967	23,840,815	
Less provision for impairment losses on loans	(373,152)	(1,181,123)	(3,519)	(1,554,275)	
Net loans and advances to customers	21,734,138	552,402	19,448	22,286,540	

The movements in loan allowances for impairment are summarized as follows:

Group				
in RON thousands	31.12.2021	31.12.2020		
Balance at the 31st of December	1,802,349	1,619,046		
Net impairment charge for the period (Note 15)	263,897	520,506		
Foreign currency exchange effect	16,368	14,490		
Release of allowances for impairment of loans written-off and loans sold	(254,223)	(394,951)		
Other adjustments	40,668	43,258		
Final balance at 31 December	1,869,059	1,802,349		

	Bank	
in RON thousands	31.12.2021	31.12.2020
Balance at the 31st of December	1,554,275	1,361,663
Net impairment charge for the period (Note 15)	204,271	409,596
Foreign currency exchange effect	15,446	13,817
Release of allowances for impairment of loans written-off and loans sold	(208,550)	(294,468)
Other adjustments	40,126	63,667
Final balance at 31 December	1,605,568	1,554,275

23. NET FINANCIAL LEASE RECEIVABLES

The Group acts as lessor for the finance lease granted mainly to finance purchases of cars, trucks and trailers, equipment and real estate. Lease contracts are mainly in EUR, USD and RON, and are offered for a period between 1 and 15 years, transferring the ownership on the leased assets at the end of lease contract. The interest is invoiced over the lease period using equal instalments. Lease receivables are guaranteed by the goods leased and other guarantees.

The values below indicate the gross carrying amount and the adjustment for impairment including IRC. The split of net lease receivable by stages and by maturities is presented in the following table below:

	UCLC (Unicredit Leasing Corporation)			
	31.12.2021			
in RON thousands	Total, of which	Stage 1	Stage 2	Stage 3
Lease receivables up to one year, gross	1,481,178	1,249,098	101,608	130,472
Lease receivables 1-2 years, gross	1,113,067	950,254	111,810	51,003
Lease receivables 2-3 years, gross	766,913	680,002	50,540	36,371
Lease receivables 3-4 years, gross	458,818	403,754	28,338	26,726
Lease receivables 4-5 years, gross	216,799	180,302	13,991	22,506
Lease receivables over 5 years, gross	206,170	98,005	37,006	71,159
Total contractual undiscounted lease payments receivable	4,242,945	3,561,415	343,293	338,237
Unearned finance income (future interest)	(244,637)	(184,392)	(27,694)	(32,551)
Discounted unguaranteed residual value	-	-	-	-
Total gross lease investment net of future interest and unguaranteed residual value	3,998,308	3,377,023	315,599	305,686
Impairment allowance for lease receivables	(276,006)	(55,468)	(32,494)	(188,044)
Total net lease investment	3,722,302	3,321,555	283,105	117,642

	UCLC (Unicredit Leasing Corporation)			
	31.12.2020			
in RON thousands	Total, of which	Stage 1	Stage 2	Stage 3
Lease receivables up to one year, gross	1,433,991	1,147,020	110,346	176,625
Lease receivables 1-2 years, gross	1,033,265	883,590	91,129	58,546
Lease receivables 2-3 years, gross	757,539	621,066	97,691	38,782
Lease receivables 3-4 years, gross	433,386	370,409	36,779	26,198
Lease receivables 4-5 years, gross	195,465	162,212	18,005	15,248
Lease receivables over 5 years, gross	196,547	138,543	3,847	54,157
Total contractual undiscounted lease payments receivable	4,050,193	3,322,840	357,797	369,556
Unearned finance income (future interest)	(244,601)	(188,574)	(24,665)	(31,362)
Discounted unguaranteed residual value	-	-	-	-
Total gross lease investment net of future interest and unguaranteed residual value	3,805,592	3,134,266	333,132	338,194
Impairment allowance for lease receivables	(289,778)	(68,893)	(45,176)	(175,709)
Total net lease investment	3,515,814	3,065,373	287,956	162,485

23. NET FINANCIAL LEASE RECEIVABLES (continued)

The movements in impairment allowances for lease receivables are summarized as follows:

UCLC (Unicredit Leasing Corporation)				
in RON thousands	31.12.2021	31.12.2020		
Balance at the 31st of December	289,778	277,238		
Net impairment charge for the period (Note 15)	11,124	33,359		
Foreign currency exchange effect	4,496	5,837		
Release of allowances for impairment of loans written-off and loans sold	(32,150)	(26,656)		
Unwinding effect on provisions	2,758	-		
Balance at 31 December	276,006	289,778		

The split between leas receivables on credit types was made as follows:

UCLC (Unicredit Leasing Corporation)					
in RON thousands	Stage 1 and Stage 2	Stage 3	Of which: POCI financial assets	31.12.2021	
Leasing receivables - real estate assets financed	312,793	94,739	-	407,532	
Other leasing receivables - legal entities and retail	3,379,829	210,947	-	3,590,776	
Leasing receivables before provisions	3,692,622	305,686	-	3,998,308	
Less impairment allowance for lease receivables	(87,962)	(188,044)	-	(276,006)	
Net lease receivables	3,604,660	117,642	-	3,722,302	

UCLC (Unicredit Leasing Corporation)				
in RON thousands	Stage 1 and Stage 2	Stage 3	Of which: POCI financial assets	31.12.2020
Leasing receivables - real estate assets financed	344,012	69,951	-	413,963
Other leasing receivables - legal entities and retail	3,123,387	268,242	-	3,391,629
Leasing receivables before provisions	3,467,399	338,193	-	3,805,592
Less impairment allowance for lease receivables	(114,069)	(175,709)	-	(289,778)
Net lease receivables	3,353,330	162,484	-	3,515,814

24. FINANCIAL ASSETS HELD AT FAIR VALUE THROUGH OTHER COMPREHENSIVE INCOME

The Group held the following financial assets at fair value through other comprehensive income:

	Group		Bank	
in RON thousands	31.12.2021	31.12.2020	31.12.2021	31.12.2020
Investment securities held at fair value through other comprehensive income	1,668,986	3,012,373	1,668,986	3,012,373
Equity investments (minority holdings)	8,429	8,000	6,083	5,654
Total	1,677,415	3,020,373	1,675,069	3,018,027

As at 31 December 2021, the Group included in investment securities held at fair value through other comprehensive income bonds, T-bills issued by Romanian Government, bonds issued by the municipality of Bucharest and bonds issued by the Ministry of Public Finance in amount of RON thousands 1,668,986 (31 December 2020: RON thousands 3,012,373).

	Gro	oup	Bank		
in RON thousands	31.12.2021	31.12.2020	31.12.2021	31.12.2020	
Investment-grade	1,668,986	3,012,373	1,668,986	3,012,373	
No rating*	8,429	8,000	6,083	5,654	
Total	1,677,415	3,020,373	1,675,069	3,018,027	

^{*)} It represent the equity investments (minority holdings) in companies incorporated in Romania.

The analysis is based on the ratings issued by Standard & Poor, if available, or by Moody's and Fitch converted to the nearest equivalent on the Standard rating scale. & Poor.

The investment-grade category includes financial assets at fair value through other comprehensive income for which the debtor has the following ratings: A+, A, A-, BBB+, BBB, BBB-, BAA1 and BAA3.

The Non-investment grade category includes financial assets at fair value through other comprehensive income for which the debtor has the following ratings: BB+, BB- and B+.

The No-rating category includes financial assets at fair value through other comprehensive income for which the debtor has no ratings.

As at 31 December 2021, the investment securities held at fair value through other comprehensive income are pledged in amount of RON thousands 0 (31 December 2020: RON thousands 24,044).

The Group transferred to profit or loss during 2021 an amount of RON thousands 28,879 (2020: RON thousands 47,322) representing net gain from disposal of financial assets at fair value through other comprehensive income investment securities.

Equity investments

The Group held the following unlisted equity investments, financial assets held at fair value through other comprehensive income as at 31 December 2021 and 31 December 2020:

	Group			
31.12.2021	Nature of business	% interest	Fair value	
In RON thousands	Nature of business	held	raii value	
UniCredit Leasing Fleet Management	Operational leasing	9.99%	2,346	
Transfond SA	Other financial services	8.04%	4,355	
Biroul de Credit SA	Financial services	6.80%	1,191	
Fondul Roman de Garantare a Creditelor pentru Intreprinzatorii Privati IFN SA	Financial services	3.10%	537	
Total			8,429	

24. FINANCIAL ASSETS HELD AT FAIR VALUE THROUGH OTHER COMPREHENSIVE INCOME (continued)

	Group			
31.12.2020	Nature of business	% Interest	Fair value	
In RON thousands	Nature of business	held	i ali vatue	
UniCredit Leasing Fleet Management	Operational leasing	9.99%	2,346	
Transfond SA	Other financial services	8.04%	3,882	
Biroul de Credit SA	Financial services	6.80%	1,105	
Fondul Roman de Garantare a Creditelor pentru Intreprinzatorii Privati IFN SA	Financial services	3.10%	667	
Total			8,000	

The above mentioned companies are incorporated in Romania.

The Bank held the following unlisted equity investments classified as FVTOCI as at 31 December 2021 and 31 December 2020:

	Bank			
31.12.2021	Nature of business	% interest	Fair value	
In RON thousands	reactive of dosiness	held	Tan value	
Transfond SA	Other financial services	8.04%	4,355	
Biroul de Credit SA	Financial services	6.80%	1,191	
Fondul Roman de Garantare a Creditelor pentru Intreprinzatorii Privati IFN SA	Financial services	3.10%	537	
Total			6,083	

	Bank			
31.12.2020	Nature of business	% Interest	Fair value	
In RON thousands	Nature of dusiness	held	raii value	
Transfond SA	Other financial services	8.04%	3,882	
Biroul de Credit SA	Financial services	6.80%	1,105	
Fondul Roman de Garantare a Creditelor pentru Intreprinzatorii Privati IFN SA	Financial services	3.10%	667	
Total			5,654	

The above mentioned companies are incorporated in Romania.

25. FINANCIAL ASSETS (DEBT INSTRUMENTS) AT AMORTIZED COST

As at 31 December 2021, the Group and the Bank held debt instruments at amortized cost representing bonds and T-bills issued by Romanian Government in amount of RON thousands 7,950,629 (31 December 2020 RON thousands 6,148,138).

As at 31 December 2021, the debt instruments at amortized cost are pledged in amount of RON thousands 549,653 (31 December 2020: RON thousands 553,516).

As at 31 December 2021 and 31 December 2020, the Group and the Bank held debt instruments at amortized cost that can be included in the investment-grade category (debt instruments issued by debtors which have the following ratings: A+, A, A-, BBB+, BBB-, BAA1 and BAA3 issued by Standard & Poor, if available, or by Moody's and Fitch converted to the nearest equivalent on the Standard & Poor rating scale).

26. INVESTMENTS IN SUBSIDIARIES

Bank						
		31.12.2021 31.12.2020			.2020	
In RON thousands	Nature of business	Country of incorporation	% interest held	Carrying amount	% interest held	Carrying amount
UniCredit Consumer Financing IFN S.A.	Consumer finance	Romania	50.10%	64,767	50.10%	64,767
UniCredit Leasing Corporation IFN S.A.	Leasing services	Romania	99.98%	78,349	99.98%	78,349
Total				143,116		143,116

The following information is taken from the individual financial statements of the subsidiaries, prepared in accordance with the accounting policies of the UniCredit Group, which is based on the IFRS standards adopted by the European Union:

31.12.2021		Bank			
In RON thousands	% Interest held	Total assets	Total liabilities	Operating income	Profit / (Loss)
31.12.2021					
UniCredit Consumer Financing IFN S.A.	50.10%	2,068,706	1,774,415	161,238	52,293
UniCredit Leasing Corporation IFN S.A.	99.98%	4,939,871	4,450,145	181,623	88,751
31.12.2020					
UniCredit Consumer Financing IFN S.A.	50.10%	2,149,898	1,907,900	185,182	21,933
UniCredit Leasing Corporation IFN S.A.	99.98%	5,025,517	4,624,569	182,350	58,873

27. PROPERTY, PLANT AND EQUIPMENT

31.12.2021	Group					
In RON thousands	Land and buildings	Computers and equipment	Motor vehicles	Furniture and other assets	Assets in course of production	Total
Cost						
Balance at 1 January 2021	79,655	204,170	207	104,714	57,534	446,280
Additions	11,154	17,047	-	20,091	14,173	62,465
Revaluation - cancel cumulated depreciation	(8,781)	-	-	-	-	(8,781)
Revaluation*	2,598	(175)	-	-	-	2,423
Disposals	(1,000)	(16,168)	(55)	(3,975)	(48,676)	(69,874)
Balance at 31 December 2021	83,626	204,874	152	120,830	23,031	432,513
Depreciation and impairment losses						
Balance at 1 January 2021	(3,495)	(160,635)	(88)	(66,557)	-	(230,775)
Charge for the year	(8,955)	(18,149)	(23)	(8,198)	-	(35,325)
Revaluation - cancel cumulated depreciation	8,781	-	-	-	-	8,781
Disposals	56	15,776	25	3,532	-	19,389
Balance at 31 December 2021	(3,613)	(163,008)	(86)	(71,223)	-	(237,930)
Carrying amounts						
At 1 January 2021	76,160	43,535	119	38,157	57,534	215,505
At 31 December 2021	80,013	41,866	66	49,607	23,031	194,583

^{*} The most recent revaluation for the land and builings class was performed by SVN Research & Valuation Advisors S.R.L. as of 31 December 2021. In accordance with the International Standards for Valuation, the estimation of fair value was perfomed by the valuator using two alternative aprroaches, income approach and market approach, using the most approapriate one depending on the nature and purpose of each element.

27. PROPERTY, PLANT AND EQUIPMENT (continued)

31.12.2020	Group					
In RON thousands	Land and buildings	Computers and equipment	Motor vehicles	Furniture and other assets	Assets in course of production	Total
Cost						
Balance at 1 January 2020 (**)	83,699	191,775	137	100,930	34,710	411,251
Additions	4,682	15,598	70	7,404	50,125	77,879
Revaluation - cancel cumulated depreciation	(9,048)	-	-	-	-	(9,048)
Revaluation*	322	-	-	-	-	322
Disposals	-	(3,203)	-	(3,620)	(27,301)	(34,124)
Balance at 31 December 2020	79,655	204,170	207	104,714	57,534	446,280
Depreciation and impairment losses						
Balance at 1 January 2020 (**)	(3,379)	(144,406)	(43)	(63,055)	-	(210,883)
Charge for the year	(9,163)	(18,760)	(45)	(6,930)	-	(34,898)
Revaluation - cancel cumulated depreciation	9,048	-	-	-	-	9,048
Disposals	(1)	2,531	-	3,428	-	5,958
Balance at 31 December 2020	(3,495)	(160,635)	(88)	(66,557)	-	(230,775)
Carrying amounts						
At 1 January 2020	80,320	47,369	94	37,875	34,710	200,368
At 31 December 2020	76,160	43,535	119	38,157	57,534	215,505

^{*} The most recent revaluation for the land and builings class was performed by Coldwell Banker SRL as of 31 December 2020. In accordance with the International Standards for Valuation, the estimation of fair value was performed by the valuator using two alternative aprroaches, income approach and market approach, using the most approariate one depending on the nature and purpose of each element.

^{**} The Group reclassified during 2020, an amount of RON thousands 3,379 gross book value and of RON thousands 3,379 acummulated depreciation as at December 31, 2019 (total net book value is nill as at December 31, 2019) from Other assets to Land and Buildings in Property, Plant and Equipment caption, representing leasehold improvements.

27. PROPERTY, PLANT AND EQUIPMENT (continued)

31.12.2021	Bank					
In RON thousands	Land and buildings	Computers and equipment	Motor vehicles	Furniture and other assets	Assets in course of production	Total
Cost						
Balance at 1 January 2021	75,943	173,415	-	103,514	57,534	410,406
Additions	11,148	16,447	-	20,077	14,173	61,845
Revaluation - cancel cumulated depreciation	(8,781)	-	-	-	-	(8,781)
Revaluation*	2,598	-	-	-	-	2,598
Disposals	(1,000)	(10,509)	-	(3,975)	(48,676)	(64,160)
Balance at 31 December 2021	79,908	179,353	-	119,616	23,031	401,908
Depreciation and impairment losses						
Balance at 1 January 2021	-	(139,882)	-	(65,423)	-	(205,305)
Charge for the year	(8,837)	(15,702)	-	(8,169)	-	(32,708)
Revaluation - cancel cumulated depreciation	8,781	-	-	-	-	8,781
Disposals	56	10,359	-	3,533	-	13,948
Balance at 31 December 2021	-	(145,225)	-	(70,059)	-	(215,284)
Carrying amounts		_	_	_		_
At 1 January 2021	75,943	33,533	-	38,091	57,534	205,101
At 31 December 2021	79,908	34,128	-	49,557	23,031	186,624

^{*} The most recent revaluation for the land and builings class was performed by SVN Research & Valuation Advisors S.R.L. as of 31 December 2021. In accordance with the International Standards for Valuation, the estimation of fair value was performed by the valuator using two alternative aprroaches, income approach and market approach, using the most approapriate one depending on the nature and purpose of each element.

27. PROPERTY, PLANT AND EQUIPMENT (continued)

31.12.2020	Bank					
In RON thousands	Land and buildings	Computers and equipment	Motor vehicles	Furniture and other assets	Assets in course of production	Total
Cost						
Balance at 1 January 2020	80,320	162,210	-	99,793	34,710	377,033
Additions	4,349	13,819	-	7,341	50,125	75,634
Revaluation - cancel cumulated depreciation	(9,048)	-	-	-	-	(9,048)
Revaluation*	322	-	-	-	-	322
Disposals	-	(2,614)	-	(3,620)	(27,301)	(33,535)
Balance at 31 December 2020	75,943	173,415	-	103,514	57,534	410,406
Depreciation and impairment losses						
Balance at 1 January 2020	-	(126,445)	-	(61,975)	-	(188,420)
Charge for the year	(9,048)	(16,032)	-	(6,887)	-	(31,967)
Revaluation - cancel cumulated depreciation	9,048	-	-	-	-	9,048
Disposals	-	2,595	-	3,439	-	6,034
Balance at 31 December 2020	-	(139,882)	-	(65,423)	-	(205,305)
Carrying amounts						
At 1 January 2020	80,320	35,765	-	37,818	34,710	188,613
At 31 December 2020	75,943	33,533	-	38,091	57,534	205,101

^{*} The most recent revaluation for the land and builings class was performed by Coldwell Banker SRL as of 31 December 2020. In accordance with the International Standards for Valuation, the estimation of fair value was perfomed by the valuator using two alternative aprroaches, income approach and market approach, using the most approaching on the nature and purpose of each element.

28. INTANGIBLE ASSETS

31.12.2021	Group					
In RON thousands	Intangible assets	Intangible assets in progress	Total			
Balance at 1 January 2021	555,496	105,281	660,777			
Additions	40,045	106,557	146,602			
Disposals	(77,559)	(31,911)	(109,470)			
Balance at 31 December 2021	517,982	179,927	697,909			
Depreciation and impairment losses						
Balance at 1 January 2021	(414,843)	-	(414,843)			
Charge for the year	(58,380)	-	(58,380)			
Disposals	76,066	-	76,066			
Balance at 31 December 2021	(397,157)	-	(397,157)			
Valoarea contabila neta						
At 1 January 2021	140,653	105,281	245,934			
At 31 December 2021	120,825	179,927	300,752			

31.12.2020		Group	
In RON thousands	Intangible assets	Intangible assets in progress	Total
Balance at 1 January 2020	516,419	81,026	597,445
Additions	77,176	91,269	168,445
Disposals	(38,099)	(67,014)	(105,113)
Balance at 31 December 2020	555,496	105,281	660,777
Depreciation and impairment losses			
Balance at 1 January 2020	(401,161)	-	(401,161)
Charge for the year	(51,919)	-	(51,919)
Disposals	38,237	-	38,237
Balance at 31 December 2020	(414,843)	-	(414,843)
Carrying amounts			
At 1 January 2020	115,258	81,026	196,284
At 31 December 2020	140,653	105,281	245,934

28. INTANGIBLE ASSETS (continued)

31.12.2021		Bank	
In RON thousands	Intangible assets	Intangible assets in progress	Total
Balance at 1 January 2021	514,991	105,281	620,272
Additions	31,490	106,557	138,047
Disposals	(68,514)	(31,911)	(100,425)
Balance at 31 December 2021	477,967	179,927	657,894
Depreciation and impairment losses			
Balance at 1 January 2021	(388,296)	-	(388,296)
Charge for the year	(53,513)	-	(53,513)
Disposals	68,513	-	68,513
Balance at 31 December 2021	(373,296)	-	(373,296)
Carrying amounts			
At 1 January 2021	126,695	105,281	231,976
At 31 December 2021	104,671	179,927	284,598

31.12.2020		Bank		
In RON thousands	Intangible assets	Intangible assets in progress	Total	
Balance at 1 January 2020	463,445	81,026	544,471	
Additions	68,807	91,269	160,076	
Disposals	(17,261)	(67,014)	(84,275)	
Balance at 31 December 2020	514,991	105,281	620,272	
Depreciation and impairment losses				
Balance at 1 January 2020	(357,955)	-	(357,955)	
Charge for the year	(47,431)	-	(47,431)	
Disposals	17,090	-	17,090	
Balance at 31 December 2020	(388,296)	-	(388,296)	
Carrying amounts				
At 1 January 2020	105,490	81,026	186,516	
At 31 December 2020	126,695	105,281	231,976	

29. DEFERRED TAX ASSETS AND LIABILITIES

Deferred tax assets and deferred tax liabilities at 31 December 2021 are attributable to the items detailed in the table below:

31.12.2021		Group			Bank	
In RON thousands	Assets	Liabilities	Net	Assets	Liabilities	Net
Net lease receivables	40,324	-	40,324	-	-	-
Property, equipment and intangible assets	1,040	9,381	(8,341)	1,040	9,381	(8,341)
Other assets	5,162	-	5,162	28	-	28
Provisions, other debts, forecasted expenses	99,779	801	98,978	61,386	154	61,232
Financial assets at amortized cost	1,012	-	1,012	1,012	-	1,012
Deferred tax asset/ (liability) at 16% through profit and loss account	147,317	10,182	137,135	63,466	9,535	53,931
FVTOCI instruments	2,577	598	1,979	2,577	598	1,979
Derivative financial instruments held for hedging	6,363	-	6,363	6,363	-	6,363
Tangible fixed assets revaluation reserve	-	2,590	(2,590)	-	2,590	(2,590)
Deferred tax asset/ (liability) at 16% through equity	8,940	3,188	5,752	8,940	3,188	5,752
Deferred tax asset/ (liability) at 16%	156,257	13,370	142,887	72,406	12,723	59,683

Deferred tax assets and deferred tax liabilities at 31 December 2020 are attributable to the items detailed in the table below:

31.12.2020		Group		Bank		
In RON thousands	Assets	Liabilities	Net	Assets	Liabilities	Net
Net lease receivables	42,463	-	42,463	-	-	-
Property, equipment and intangible assets	1,040	9,192	(8,152)	1,040	9,192	(8,152)
Other assets	4,708	-	4,708	68	-	68
Provisions, other debts, forecasted expenses	94,580	359	94,221	62,927	154	62,773
Deferred tax asset/ (liability) at 16% through profit and loss account	142,791	9,551	133,240	64,035	9,346	54,689
FVTOCI instruments	2,676	23,230	(20,554)	2,676	23,230	(20,554)
Derivative financial instruments held for hedging	8,846	-	8,846	8,846	-	8,846
Tangible fixed assets revaluation reserve	-	1,735	(1,735)	-	1,735	(1,735)
Deferred tax asset/ (liability) at 16% through equity	11,522	24,965	(13,443)	11,522	24,965	(13,443)
Deferred tax asset/ (liability) at 16%	154,313	34,516	119,797	75,557	34,311	41,246

Taxes recognized in other comprehensive income at 31 December 2021 are presented in the table below:

31.12.2021		Group			Bank	
In RON thousands	Before Tax	Deferred Tax	Net of tax	Before Tax	Deferred Tax	Net of tax
FVTOCI reserve i)	(12,368)	1,979	(10,389)	(12,368)	1,979	(10,389)
Cash flow hedging reserve ii)	(39,770)	6,363	(33,407)	(39,770)	6,363	(33,407)
Revaluation reserve on property, plant and equipment iii)	16,185	(2,590)	13,595	16,185	(2,590)	13,595

29. DEFERRED TAX ASSETS AND LIABILITIES (continued)

Taxes recognized in other comprehensive income at 31 December 2020 are presented in the table below:

31.12.2020	Group Bank					
In RON thousands	Before Tax	Deferred Tax	Net of tax	Before Tax	Deferred Tax	Net of tax
FVTOCI reserve i)	128,462	(20,554)	107,908	128,462	(20,554)	107,908
Cash flow hedging reserve ii)	(55,287)	8,846	(46,441)	(55,287)	8,846	(46,441)
Revaluation reserve on property, plant and equipment iii)	14,457	(1,735)	12,722	14,457	(1,735)	12,722

i) The movements in the Reserve for financial assets at fair value through other comprehensive income at 31 December 2021 are presented below:

31.12.2021		Group			Bank	
In RON thousands	Before tax	Deferred Tax	Net of tax	Before tax	Deferred Tax	Net of tax
January 1	128,462	(20,554)	107,908	128,462	(20,554)	107,908
Transfer to profit and loss	(28,879)	4,621	(24,258)	(28,879)	4,621	(24,258)
Net change in other comprehensive income	(111,951)	17,912	(94,039)	(111,951)	17,912	(94,039)
December 31	(12,368)	1,979	(10,389)	(12,368)	1,979	(10,389)

The movements in the Reserve for financial assets at fair value through other comprehensive income at 31 December 2020 are presented below:

31.12.2020	Group Bank					
In RON thousands	Before tax	Deferred Tax	Net of tax	Before tax	Deferred Tax	Net of tax
January 1	24,203	(3,873)	20,330	24,203	(3,873)	20,330
Transfer to profit and loss	(47,322)	7,572	(39,750)	(47,322)	7,572	(39,750)
Net change in other comprehensive income	151,581	(24,253)	127,328	151,581	(24,253)	127,328
December 31	128,462	(20,554)	107,908	128,462	(20,554)	107,908

ii) The movements in the Cash flow hedging reserve at 31 December 2021 are presented below:

31.12.2021		Group			Bank	
In RON thousands	Before tax	Deferred Tax	Net of tax	Before tax	Deferred Tax	Net of tax
1 January	(55,287)	8,846	(46,441)	(55,287)	8,846	(46,441)
Transfer to profit and loss	1,262	(202)	1,060	1,262	(202)	1,060
Net change in other comprehensive income	14,255	(2,281)	11,974	14,255	(2,281)	11,974
31 December	(39,770)	6,363	(33,407)	(39,770)	6,363	(33,407)

The movements in the Cash flow hedging reserve at 31 December 2020 are presented below:

31.12.2020		Group			Bank	
In RON thousands	Before tax	Deferred Tax	Net of tax	Before tax	Deferred Tax	Net of tax
1 January	(56,944)	9,111	(47,833)	(56,944)	9,111	(47,833)
Transfer to profit and loss	931	(149)	782	931	(149)	782
Net change in other comprehensive income	726	(116)	610	726	(116)	610
31 December	(55,287)	8,846	(46,441)	(55,287)	8,846	(46,441)

30. OTHER FINANCIAL AND NON-FINANCIAL ASSETS

	Grou	р	Bank		
In RON Thousand	31.12.2021	31.12.2020	31.12.2021	31.12.2020	
Other financial assets					
Suspense accounts - banks	61,646	77,452	61,646	77,452	
Suspense accounts - non-banks	98,595	8,224	98,595	8,224	
Sundry debtors	54,136	54,221	34,336	26,954	
Collateral deposits	1,813	2,214	1,853	2,194	
Amounts receivables	21,141	18,986	23,540	20,528	
Total gross amounts	237,331	161,097	219,970	135,352	
Less impairment for sundry debtors	(27,847)	(22,320)	(27,847)	(22,320)	
Total other financial assets	209,484	138,777	192,123	113,032	
Other non-financial assets					
Sundry debtors	63,479	44,089	49,532	23,605	
Prepaid Expenses	44,501	40,637	23,879	15,094	
Inventories (including repossessed assets)*	22,312	15,003	1,264	1,498	
Other	8,923	39,374	7,677	39,546	
Total gross amounts	139,215	139,103	82,352	79,743	
Less impairment for sundry debtors	(23,381)	(8,138)	(23,381)	(8,138)	
Total other non-financial assets	115,834	130,965	58,971	71,605	
Total other assets	325,318	269,742	251,094	184,637	

The Group booked as prepayments, during 2021 and 2020 prepaid rents, local taxes, insurance for premises and bankers' blanket bond (insurance).

Repossessed assets

The Group and the Bank have the following assets from workout process arisen during normal course of business:

		Group		
In RON Thousand	Inventories*	Non-current assets and disposal groups classified as held for sale	Property, plant and equipment**	Total
Balance at 31 of December 2020	13,306	-	9,501	22,807
Balance at 31 of December 2021	20,955	-	7,224	28,179

		Bank		
In RON Thousand	Inventories*	Non-current assets and disposal groups classified as held for sale	Property, plant and equipment**	Total
Balance at 31 of December 2020	324	-	-	324
Balance at 31 of December 2021	292	-	-	292

^{*} Repossessed assets are presented in Inventories line — Other non-financial assets from Statement of Financial Position.

^{**} At 31 of December 2021 the carrying amount of inventories-repossessed assests reclassified to Property, Plant and Equipment is RON thousands 6,052 (gross book value RON thousands 18,621/cummulated depreciations and impairments RON thousands 12,569) and the carrying amount of inventories-repossessed assests reclassified to Motor vehicles is RON thousands 0 (gross book value RON thousands 0/cummulated depreciations and impairments RON thousands 0).

At 31 of December 2020 the carrying amount of inventories-repossessed assests reclassified to Property, Plant and Equipment is RON thousands 7,643 (gross book value RON thousands 22,931/cummulated depreciations and impairments RON thousands 15,288) and the carrying amount of inventories-repossessed assests reclassified to Motor vehicles is RON thousands 32 (gross book value RON thousands 55/cummulated depreciations and impairments RON thousands 23).

30. OTHER FINANCIAL AND NON-FINANCIAL ASSETS (continued)

Inventories - Repossessed assets	Group		
In RON Thousand	31.12.2021	31.12.2020	
Gross value at 01 January	29,991	28,813	
Additions	37,434	19,723	
Disposals	(21,107)	(18,541)	
Other adjustments	(32)	(4)	
Gross value at 31 December	46,286	29,991	
Impairments	(25,331)	(16,685)	
Carrying amount at 31 December	20,955	13,306	

Impairments - Repossessed assets	Group		
In RON Thousand	31.12.2021	31.12.2020	
Balance at 01 January	16,685	16,385	
Charges with impairments - repossessed assets	17,263	10,204	
Release of impairments - repossessed assets	(10,845)	(10,388)	
Other adjustments	2,228	484	
Balance at 31 December	25,331	16,685	

Inventories - Repossessed assets	Bar	nk
In RON Thousand	31.12.2021	31.12.2020
Gross value at 01 January	324	328
Other adjustments	(32)	(4)
Gross value at 31 December	292	324
Impairments	-	-
Carrying amount at 31 December	292	324

31. DERIVATIVES ASSETS/LIABILITIES DESIGNATED AS HEDGING INSTRUMENTS

The Group uses interest rate swaps to hedge interest rate risks arising from customers' deposits, loans and securities.

The fair values of derivatives designated as cash flow hedges ("CFH") and fair value hedges ("FVH") are:

		Group				
in RON thousands		31.12.2021		31.12.2020		
	Notional	Assets	Liabilities	Notional	Assets	Liabilities
Interest rate swap - CFH	10,440	-	(46,744)	248,741	-	(60,749)
Interest rate swap - FVH	173,184	12,249	(20,068)	146,082	-	(20,467)
Total Interest rate swap - Hedges	183,624	12,249	(66,812)	394,823	-	(81,216)

The time periods in which the hedged cash flows are expected to occur and affect the statement of comprehensive income are as follows:

Group						
in DON thousands	31.12.2021			31.12.2020		
in RON thousands	Within 1 year	1-5 years	Over 5 years	Within 1 year	1-5 years	Over 5 years
Cash inflow	(33)	(508)	1,875	-	-	-
Cash outflow	(829)	(12,108)	(36,923)	(845)	(13,155)	(49,769)

As 31 December 2021, all cash flow and fair value hedge relationships have been assessed as effective.

For cash flow hedges reserve please refer to Note 29.

32. DEPOSITS FROM BANKS

	Gro	пир	Bank		
In RON thousands	31.12.2021	31.12.2020	31.12.2021	31.12.2020	
Term deposits	246,498	242,942	246,498	242,942	
Sight deposits	420,492	352,134	420,492	352,134	
Total	666,990	595,076	666,990	595,076	

33. LOANS FROM BANKS AND OTHER FINANCIAL INSTITUTIONS

	Grou	Jb	Bank		
In RON thousands	31.12.2021	31.12.2020	31.12.2021	31.12.2020	
Commercial Banks	2,735,047	4,202,693	18,957	81,405	
Multilateral development banks	1,261,441	1,274,474	551,964	696,798	
International financial institutions	174,385	87,500	-	-	
Total	4,170,873	5,564,667	570,921	778,203	

As at 31 December 2021, the final maturity of loans varies from February 2022 to September 2026.

UniCredit Consumer Financing IFN S.A. made during the year 2021 withdrawals from a facility approved in 2020 by the European Bank for Reconstruction and Development and the International Cooperation and Development Fund from Taiwan in the total amount of RON 72.6 million with a maturity of 4.5 years. The funds were withdrawn in order to finance investments projects aimed at energy efficiency measures for residential buildings. This product is intended for individuals through the product "Green Credit".

UniCredit Leasing Corporation IFN S.A. made during the year 2021 withdrawals in the total amount of EUR 52.5 million out of which 27.5 million due in 2025 from a facility approved in 2020 by the International Finance Corporation and 25 million due in 2026 from a facility approved in 2019 by the European Investment Bank. The funds were withdrawn for the purpose of granting leasing loans to the SME customer segment.

UniCredit Bank S.A. did not make during the year 2021 any withdrawals.

34. DEBTS ARISING FROM FINANCING ACTIVITIES

The Group's liabilities arising from the financing activities for the years 2021 and 2020 are presented below:

2021	Group					
In RON thousands	Balance at 01 January	Drawdowns	Repayments	Accumulated interest	Other changes*	Balance at 31 December
Loans from banks and other financial institutions at amortized cost	5,564,667	981,740	(2,427,549)	7,623	44,392	4,170,873
Debt securities issued	1,922,036	544,401	(8,279)	16,969	16,752	2,491,879
Subordinated liabilities	929,593	-	-	1,570	13,020	944,183
Lease liabilities	196,836	16,064	(64,523)	78	20,336	168,791
Total	8,613,132	1,542,205	(2,500,351)	26,240	94,500	7,775,726

^{*}Other changes are the effect of the exchange rate change on the revaluation of balances.

34. DEBTS ARISING FROM FINANCING ACTIVITIES (continued)

2020	Group					
In RON thousands	Balance at 01 January	Drawdowns	Repayments	Accumulated interest	Other changes*	Balance at 31 December
Loans from banks and other financial institutions at amortized cost	6,483,236	1,522,235	(2,507,888)	11,006	56,078	5,564,667
Debt securities issued	2,044,046	-	(154,146)	17,458	14,678	1,922,036
Subordinated liabilities	912,449	-	-	1,972	15,172	929,593
Lease liabilities	163,898	13,116	(57,442)	129	77,135	196,836
Total	9,603,629	1,535,351	(2,719,476)	30,565	163,063	8,613,132

^{*}Other changes are the effect of the exchange rate change on the revaluation of balances.

The Bank's liabilities arising from the financing activities for the years 2021 and 2020 are presented below:

2021	Bank					
In RON thousands	Balance at 01 January	Drawdowns	Repayments	Accumulated interest	Other changes*	Balance at 31 December
Loans from banks and other financial institutions at amortized cost	778,203	-	(216,638)	645	8,711	570,921
Debt securities issued	470,747	544,401	-	6,101	(6,858)	1,014,391
Subordinated liabilities	822,466	-	-	1,570	11,289	835,325
Lease liabilities	192,717	13,876	(62,429)	78	20,653	164,895
Total	2,264,133	558,277	(279,067)	8,394	33,795	2,585,532

^{*}Other changes are the effect of the exchange rate change on the revaluation of balances.

2020	Bank					
In RON thousands	Balance at 01 January	Drawdowns	Repayments	Accumulated interest	Other changes*	Balance at 31 December
Loans from banks and other financial institutions at amortized cost	795,267	217,775	(245,879)	884	10,156	778,203
Debt securities issued	621,823	-	(146,000)	6,747	(11,823)	470,747
Subordinated liabilities	807,304	-	-	1,972	13,190	822,466
Lease liabilities	158,752	13,037	(57,000)	129	77,799	192,717
Total	2,383,146	230,812	(448,879)	9,732	89,322	2,264,133

^{*}Other changes are the effect of the exchange rate change on the revaluation of balances.

35. DEPOSITS FROM CUSTOMERS

	Gro	ир	Bank		
In RON thousands	31.12.2021	31.12.2020	31.12.2021	31.12.2020	
Term deposits	7,124,232	8,215,363	7,139,262	8,215,363	
Payable on demand	31,692,731	26,658,000	31,930,448	27,146,663	
Collateral deposits	998,460	898,740	999,328	896,793	
Certificates of deposits	105	262	105	262	
Total	39,815,528	35,772,365	40,069,143	36,259,081	

As of 31 December 2021, retail clients (individuals and small and medium companies) represents 39% of the portfolio, corporate accounts for 56% of the portfolio, while private banking clients represents 5% (31 December 2020: retail clients 38%, corporate clients 56%, private banking clients 6%).

36. DEBT SECURITIES ISSUED

	Grou	JP	Bank		
In RON thousands	31.12.2021	31.12.2020	31.12.2021	31.12.2020	
Debt securities issued	2,491,879	1,922,036	1,014,391	470,747	
Total	2,491,879	1,922,036	1,014,391	470,747	

To diversify its funding sources UNICREDIT LEASING CORPORATION IFN SA has issued senior, unsubordinated Eurobonds in October 2019 for a total amount of 300 million Euro that are admitted to trading on the Euro MTF market on the Luxembourg Stock Exchange. (ISIN: XS2066749461). The senior bonds have a maturity of 3 years (issue date 18 October 2019 and maturity date on 18 October 2022) and have a fixed coupon of 0.502% paid annually. The issue price was 100% out of face value and the whole issue is guaranteed by the parent group — UniCredit S.p.A.

In July 2017, the Bank issued RON denominated bonds in amount of RON thousands 610,000 with semi-annual coupon payments and the following maturities: 3, 5 and 7 years. The debt issuance from July 2017 was aderred to by classified investors. The initial nominal amount was oversubscribed, and 61,000 debt instruments for the maturities listed above were issued.

Out of the initial maturities the 3 years one (ISIN ROUCTBDB022) matured in Q3 2020 (15 July, 2020) and the principal of RON thousands 146,000 was repaid to the bond holders.

The remaining bonds are listed on Bucharest Stock Exchange (date of listing: 07.08.2017), having the following characteristics:

ISIN	BVB Code	Maturity	Notional amount in RON thousands	Interest rate
ROUCTBDB030	UCB22	15-Jul-22	280,500	ROBOR6M+ 0,85% p.a.
ROUCTBDB048	UCB24	15-Jul-24	183,500	ROBOR6M+ 1,05% p.a.

In order to cover the new internal minimum requirement for own funds and eligible liabilities (internal Minimum Requirement for own funds and Eligible Liabilities – "MREL") UniCredit Bank S.A. has issued senior non preferred bonds in December 2021 for a total amount of 110 million EUR that were fully subscribed by UniCredit S.p.A. (the parent company) following the Single Point of Entry Strategy adopted at UniCredit Group level. The Senior Non preferred bonds have a maturity of 6 years with a call provision after 5 years.

37. SUBORDINATED LIABILITIES

	Group		Ва	nk
In RON thousands	31.12.2021	31.12.2020	31.12.2021	31.12.2020
UniCredit SPA	835,325	822,466	835,325	822,466
UniCredit Bank Austria AG	108,858	107,127	-	-
Total	944,183	929,593	835,325	822,466

As of 31 December 2021, the following agreements were in place:

- subordinated debt from UniCredit SPA, Italy, in amount of in eq. RON thousands 239,983 (EUR thousands 48,500), with maturity in July 2027, beneficiary UniCredit Bank S.A.;
- subordinated debt from UniCredit SPA, Italy, in amount of in eq. RON thousands 593,772 thousands (EUR thousands 120,000), with maturity in December 2027, beneficiary UniCredit Bank S.A.;
- subordinated debt from UniCredit Bank Austria AG, in amount of in eq. RON thousands 108,858 (EUR thousands 22,000), with maturity in July 2024, beneficiary Unicredit Leasing Corporation IFN S.A.;

Interest accrued amounts to eq. RON thousands 1,570 (EUR thousands 317).

The repayment of outstanding principal and accrued interest of the above-mentioned loans is subordinated to all other obligations of the Group.

38. PROVISIONS

	Grou	Group		k
In RON thousands	31.12.2021	31.12.2020	31.12.2021	31.12.2020
Provision for financial guarantees	110,298	106,322	116,006	110,894
Provision for legal disputes	15,087	23,931	9,792	10,686
Provision for off-balance commitments	87,536	70,613	83,261	65,472
Other provisions	7,203	22,710	7,142	6,822
Total	220,124	223,576	216,201	193,874

The movements in provisions during the year were as follows:

	Grou	ıp	Banl	k
In RON thousands	31.12.2021	31.12.2020	31.12.2021	31.12.2020
Balance at 31 December	223,576	240,959	193,874	218,819
Net expense/(release) with provision for financial guarantees and off-balance commitments (Note 16)	20,005	(1,915)	20,874	(3,313)
Net expense/(release) with provision for legal disputes (Note 16)	(24,980)	(17,262)	(1,117)	(317)
Net expense/(release) with other provisions (Note 16)	(937)	(733)	196	(23,713)
FX effect	2,460	2,527	2,374	2,398
Balance at 31 December	220,124	223,576	216,201	193,874

39. OTHER LIABILITIES

	Grou	Group		k
In RON thousands	31.12.2021	31.12.2020	31.12.2021	31.12.2020
Other financial liabilities				
Suspense accounts - banks	205,161	197,393	205,161	197,393
Suspense accounts - non-banks	101,636	128,438	101,636	128,438
Accruals for third party services	35,482	44,095	25,374	31,112
Amounts payable to suppliers	65,331	53,429	11,008	4,700
Sundry creditors	93,289	94,689	91,788	91,716
Total other financial liabilities	500,899	518,044	434,967	453,359
Other non-financial liabilities				
Deferred income	120,687	118,958	86,416	81,735
Payable to state budget	49,685	46,655	24,662	23,495
Amounts due to employees	64,364	61,108	58,517	53,985
Other	13,700	16,643	2,176	5,100
Total other non-financial liabilities	248,436	243,364	171,771	164,315
Total other liabilities	749,335	761,408	606,738	617,674

40. ISSUED CAPITAL

The statutory share capital of the Bank as at 31 December 2021 is represented by 48,948,331 ordinary shares (31 December 2020: 48,948,331 ordinary shares) having a face value of RON 9.30 each and a share premium of RON 75.93 per share. The total value of the share premium is RON thousands 621,680.

The shareholders of the Bank are as follows:

	Bank	
	31.12.2021	31.12.2020
	%	%
UniCredit SpA*)	98.6298	98.6298
Other shareholders	1.3702	1.3702
Total	100	100

^{*)} UniCredit SpA has taken over the CEE operations and subsidiaries from UniCredit Bank Austria AG since 1st of October 2016.

The share capital comprises of the following:

	Bank	
In RON thousands	31.12.2021	31.12.2020
Statutory share capital	455,219	455,219
Effect of hyperinflation – IAS 29	722,529	722,529
Share capital under IFRS	1,177,748	1,177,748

41. OTHER RESERVES

The breakdown of other reserves is presented below:

	Gro	Group		k
In RON thousands	31.12.2021	31.12.2020	31.12.2021	31.12.2020
Statutory general banking risks	115,785	115,785	115,785	115,785
Statutory legal reserve	91,044	91,044	91,044	91,044
Effect of hyperinflation – IAS 29	19,064	19,064	19,064	19,064
Actuarial (gain)/loss	(833)	(953)	(833)	(953)
Other reserves*	140,556	100,576	140,556	100,576
Total	365,616	325,516	365,616	325,516

^{*)} According to the decision of the General Meeting of Shareholders of 14 April 2021, it was decided to allocate a part of the Bank's net profit for 2020 (403,662 RON thousands) to the reinvested profit reserve amounting to 39,980 RON thousands, exempt from the payment of the profit tax according to art. 22 of Law 227/2015, and to reinvest of the net profit remained undistributed amounting to 363,682 RON thousands. Of the 2021 profit, the Bank will also propose to Supervisory Board and General Shareholders' Meeting the distribution in 2022 to the reinvested profit reserve, of an amount of RON 32,452 thousands, exempt from the payment of the profit tax according to article 22 of Law 227/2015.

Reserves for general banking risks include amounts set aside for future losses and other unforeseen risks or contingencies. These reserves are not distributable.

Statutory legal reserves represent the accumulated transfers from retained earnings built in accordance with Company Law 31/1991, requiring to transfer maximum 5% of profit of the year, up to an amount equal to 20% of statutory share capital. These reserves are not distributable. As at 31 December 2018 the legal reserve recorded by the Bank reached the maximum level of 20% of the statutory share capital.

42. RELATED PARTY TRANSACTIONS

The Group entered into a number of banking transactions with UniCredit S.p.A and with members of the UniCredit Group in the normal course of business. These transactions were carried out on commercial terms and conditions and at market rate.

The following transactions took place between Group and UniCredit S.p.A and its subsidiaries:

	Gro	QUD		
In RON thousands	31.12	•	31.12.	2020
	Parent Company	Other related entities	Parent Company	Other related entities
Derivative assets at fair value through profit or loss	2	6,550	16,445	10,306
Derivatives assets designated as hedging instruments	-	540	-	-
Current accounts and deposits at banks	5,873,361	19,218	5,844,315	30,394
Loans and advances to banks	21,413	77,669	21,985	2,997
Loans and advances to customers	-	40,641	-	23,054
Other assets	17,650	15,684	10,754	23,528
Outstanding receivables	5,912,426	160,302	5,893,499	90,279
Derivative liabilities at fair value through profit or loss	9,735	16,315	17,578	24,632
Derivatives liabilities designated as hedging instruments	10,630	56,182	20,466	60,749
Current accounts	14,204	223,568	13,378	275,492
Deposit attracted	3,538	165,467	696	78,395
Loans received	2,249,110	238,288	3,256,835	659,508
Debts securities issued	544,291	-	-	-
Subordinated liabilities	835,325	108,858	822,466	107,127
Other liabilities	3,907	8,929	4,474	3,088
Outstanding payables	3,670,740	817,607	4,135,893	1,208,991
Interest income	66	481	154	631
Interest expense	(134,241)	(30,642)	(154,450)	(47,318)
Fee and commission income	3,438	6,960	824	13,443
Fee and commission expense	(92)	(2,084)	(137)	(3,463)
Other operating income		2,823		2,240
Operating expenses	(1,612)	(52,634)	(1,597)	(48,671)
Net revenue/(expense)	(132,441)	(75,096)	(155,206)	(83,138)
Commitments	1,379,069	363,828	159,367	413,952

42. RELATED PARTY TRANSACTIONS (continued)

		Ban	k			
In RON thousands		31.12.2021			31.12.2020	
	Parent Company	Subsidiaries	Other related entities	Parent Company	Subsidiaries	Other related entities
Derivative assets at fair value through profit or loss	2	-	6,550	16,445	18	10,306
Derivatives assets designated as hedging instruments	-	-	540	-	-	-
Current accounts and deposits at banks	5,873,361	-	19,215	5,844,315	-	23,292
Loans and advances to banks	21,413	-	77,669	21,985	-	2,997
Loans and advances to customers	-	869,083	40,641	-	-	23,054
Other assets	16,834	2,400	11,712	10,403	1,536	15,631
Outstanding receivables	5,911,610	871,483	156,327	5,893,148	1,554	75,280
Derivative liabilities at fair value through profit or loss	9,735	-	16,315	17,578	-	24,632
Derivatives liabilities designated as hedging instruments	10,630	-	56,182	20,466	-	60,749
Current accounts	14,204	242,541	223,568	13,378	465,116	275,492
Deposit attracted	3,538	16,363	165,467	696	372	77,688
Loans received	-	-	18,803	-	-	39,625
Debts securities issued	544,291	-	-	-	-	-
Subordinated liabilities	835,325	-	-	822,466	-	-
Other liabilities	3,390	-	8,903	4,474	-	3,088
Outstanding payables	1,421,113	258,904	489,238	879,058	465,488	481,274
Interest income	66	5,950	481	154	11	631
Interest expense	(60,053)	(193)	(1,706)	(58,826)	(540)	(12,624)
Fee and commission income	3,438	30,289	6,960	824	16,531	13,443
Fee and commission expense	(92)	-	(2,077)	(137)	-	(3,455)
Other operating income	-	4,849	321	-	4,551	407
Operating expenses	(1,612)	(1,701)	(51,613)	(1,597)	(35)	(47,682)
Net revenue/(expense)	(58,253)	39,194	(47,634)	(59,582)	20,518	(49,280)
Commitments	200,072	215,126	363,828	159,367	49,040	413,952

42. RELATED PARTY TRANSACTIONS (continued)

Transactions with key management personnel

A number of banking transactions are entered into with key management personnel (executive management, administrators and managers of the Group) in the normal course of business. These mainly include loans, current accounts and deposits. The volumes of these transactions as of year ends are presented in the below table:

	Group	
In RON thousands	2021	2020
Loans	6,788	9,270
Current accounts and deposits	16,163	17,681
Interest and similar income	292	121
Interest expenses and similar charges	(64)	(52)

In addition to wages, the Bank provides executive directors and executives with non-monetary benefits and participation in the UniCredit Holding's options scheme. The UniCredit Group's Scheme of Compliance fully complies with the Group's legal provisions and Compensation Policy.

43. COMMITMENTS AND CONTINGENCIES

i) Off-balance-sheet commitments

At any time, the Group has outstanding commitments to extend credit. These commitments take the form of approved loans and credit card limits and overdraft facilities. Outstanding loan commitments have a commitment period that does not extend beyond the normal underwriting and settlement period of one month to one year.

The Group provides financial guarantees and letters of credit to guarantee the performance of customers to third parties. These agreements have fixed limits and generally extend for a period of up to one year. Maturities are not concentrated in any period.

The contractual amounts of commitments and contingent liabilities are set out in the following table by category. The amounts reflected in the table for commitments assume that amounts are fully advanced. The amounts reflected in the table for guarantees and letters of credit represent the maximum accounting loss that would be recognised at the end of reporting period if counterparties failed completely to perform as contracted.

The breakdown for off balance sheet exposures by IFRS 9 stages is presented below

	Group			
In RON thousands	Stage 1 and Stage 2	Stage 3	Of which: POCI financial assets	31.12.2021
Loan commitments	12,947,244	100,189	-	13,047,433
committed	3,859,617	8,666	-	3,868,283
uncommitted	9,087,627	91,523	-	9,179,150
Letters of credit	238,684	464	-	239,148
Guarantees issued	4,622,991	118,294	-	4,741,285
Gross amount	17,808,919	218,947	-	18,027,866
Allowance for impairment - Loan commitments	(24,839)	(59,544)	-	(84,383)
Allowance for impairment - Letters of credit	(1,842)	(359)	-	(2,201)
Allowance for impairment - Guarantees issued	(34,897)	(75,165)	-	(110,062)
Total loss allowance	(61,578)	(135,068)	-	(196,646)
Carrying amount	17,747,341	83,879	-	17,831,220

43. COMMITMENTS AND CONTINGENCIES (continued)

i) Off-balance-sheet commitments (continued)

In RON thousands	Group Stage 1 and Stage 2	Stage 3	Of which: POCI financial assets	31.12.2020
Loan commitments	11,033,071	143,735	-	11,176,806
committed	2,383,535	53,523	-	2,437,058
uncommitted	8,649,536	90,212	-	8,739,748
Letters of credit	108,344	1,001	-	109,345
Guarantees issued	3,834,384	151,841	-	3,986,225
Gross amount	14,975,799	296,577	-	15,272,376
Allowance for impairment - Loan commitments	(14,079)	(53,557)	-	(67,636)
Allowance for impairment - Letters of credit	(963)	(743)	-	(1,706)
Allowance for impairment - Guarantees issued	(32,264)	(73,852)	-	(106,116)
Total loss allowance	(47,306)	(128,152)	-	(175,458)
Carrying amount	14,928,493	168,425	-	15,096,918

Bank							
In RON thousands	Stage 1 and Stage 2	Stage 3	Of which: POCI financial assets	31.12.2021			
Loan commitments	12,446,977	97,630	-	12,544,607			
committed	3,359,350	6,107	-	3,365,457			
uncommitted	9,087,627	91,523	-	9,179,150			
Letters of credit	238,684	464	-	239,148			
Guarantees issued	4,624,324	118,294	-	4,742,618			
Gross amount	17,309,985	216,388	-	17,526,373			
Allowance for impairment - Loan commitments	(22,141)	(58,917)	-	(81,058)			
Allowance for impairment - Letters of credit	(1,842)	(359)	-	(2,201)			
Allowance for impairment - Guarantees issued	(40,606)	(75,165)	-	(115,771)			
Total loss allowance	(64,589)	(134,441)	-	(199,030)			
Carrying amount	17,245,396	81,947	-	17,327,343			

Bank						
In RON thousands	Stage 1 and Stage 2	Stage 3	Of which: POCI financial assets	31.12.2020		
Loan commitments	10,475,443	126,747	-	10,602,190		
committed	1,825,907	36,536	-	1,862,443		
uncommitted	8,649,536	90,211	-	8,739,747		
Letters of credit	113,145	1,000	-	114,145		
Guarantees issued	3,834,756	151,843	-	3,986,599		
Gross amount	14,423,344	279,590	-	14,702,934		
Allowance for impairment - Loan commitments	(11,473)	(52,292)	-	(63,765)		
Allowance for impairment - Letters of credit	(964)	(743)	-	(1,707)		
Allowance for impairment - Guarantees issued	(36,839)	(73,852)	-	(110,691)		
Total loss allowance	(49,276)	(126,887)	-	(176,163)		
Carrying amount	14,374,068	152,703	-	14,526,771		

43. COMMITMENTS AND CONTINGENCIES (continued)

i) Off-balance-sheet commitments (continued)

The split into stages of the off-balance sheet exposure related to the commitments assumed within the financial leasing contracts offered is presented below:

	UCLC (Unicredit Leasing Corporation)							
In RON thousands	Stage 1 and Stage 2	Stage 3	Of which: POCI financial assets	31.12.2021				
Loan commitments	143,806	223	-	144,029				
committed	143,806	223	-	144,029				
Gross amount	143,806	223	-	144,029				
Allowance for impairment - Loan commitments	(928)	(22)	-	(950)				
Total loss allowance	(928)	(22)	-	(950)				
Carrying amount	142,878	201	-	143,079				

	UCLC (Unicredit Leasing Corporation)							
In RON thousands	Stage 1 and Stage 2	Stage 3	Of which: POCI financial assets	31.12.2020				
Loan commitments	90,900	1,804	-	92,704				
committed	90,900	1,804	-	92,704				
Gross amount	90,900	1,804	-	92,704				
Allowance for impairment - Loan commitments	(1,038)	(238)	-	(1,276)				
Total loss allowance	(1,038)	(238)	-	(1,276)				
Carrying amount	89,862	1,566	-	91,428				

The Bank acts as a security agent, payment agent and hedging agent for a series of loan contracts between UniCredit Bank SpA and other entities within UniCredit Group as lender and Romanian companies as borrowers. For each of these contracts there is a risk participation agreement by which the Bank is obliged to indemnify UniCredit SpA or the other entities within UniCredit Group. The total amount of such risk participation agreements in force as at 31 December 2021 is EUR 13,842,420 (31 December 2020: EUR 23,343,438).

As compensation for the financial guarantees assumed by the risk participation agreements and for providing security and payment agent services to UniCredit SpA, the Bank receives the commissions paid by the borrowers plus a portion of the interest margin collected from the borrowers. The Bank defers the commissions collected upfront from the risk participation agreements over the time period that remains until the maturity of the facilities.

The Bank concluded with UniCredit SpA a series of novation contracts through which loan contracts initially concluded by the Bank with Romanian companies were transferred to UniCredit SpA in exchange for full reimbursement of borrowers' exposure towards the Bank. According to these novation contracts, the Bank is still involved as quarantor and payment agent when the debtor performs its payments.

ii) Litigations

As at 31 December 2021, the Group was involved in several litigations (as a defendant) for which, based on legal advice, has assessed that a provision amounting to RON thousands 15,087 (31 December 2020: RON thousands 23,931) is necessary to be booked.

As at 31 December 2021, the Bank was involved in several litigations (as a defendant) for which, based upon legal advice, has assessed that a provision amounting to RON thousands 5,942 (31 December 2020: RON thousands 6,836) is necessary to be booked for these claims. In addition, in 2016, a general provision of RON thousands 3,850 was set, being maintained both 2020 and 2021 to ensure a conservative approach to the related provisions.

44. OPERATING SEGMENTS

The segment report format is based on the internal reporting structure of business segments, which reflects management responsibilities in the Bank (Please refer to Note 3y).

44. OPERATING SEGMENTS (continued)

Segment reporting on Group's income statements as of 31 December 2021:

31.12.2021	Group					
In RON thousands	CIB	PB	Leasing	Retail	Other	Total
Net interest income	588,121	6,610	123,025	517,437	141,056	1,376,249
Net fee and commission income	163,042	3,395	60,013	158,049	2,684	387,183
Net income from trading and other financial instruments which are not at fair value through profit or loss	279,620	3,770	-	60,468	978	344,836
FX Gains/ (Losses)	(7,760)	-	22,373	(36)	-	14,577
Dividend income	-	-	-	-	2,229	2,229
Other operating income	1,316	2,359	4,856	5,254	(4,334)	9,451
Operating income	1,024,339	16,134	210,267	741,172	142,613	2,134,525
Operating expenses	(379,981)	(17,296)	(82,441)	(541,687)	12,659	(1,008,746)
Net operating income	644,358	(1,162)	127,826	199,485	155,272	1,125,779
Net impairment losses on financial assets	(56,232)	(2,442)	(5,488)	(104,805)	1,988	(166,979)
Losses on modifications of financial assets	-	-	-	(123)	-	(123)
Net provision losses	-	-	8,898	15,844	(18,830)	5,912
Net impairment losses on non-financial assets	-	-	(403)	-	(11,371)	(11,774)
Profit before taxation	588,126	(3,604)	130,833	110,401	127,059	952,815
Income tax	(94,100)	577	(22,128)	(18,548)	(12,965)	(147,164)
Net profit for the year	494,026	(3,027)	108,705	91,853	114,094	805,651

44. OPERATING SEGMENTS (continued)

Segment reporting on Group's income statements as of 31 December 2020:

31.12.2020	Group					
In RON thousands	CIB	РВ	Leasing	Retail	Other	Total
Net interest income	565,521	9,786	118,421	511,872	103,066	1,308,666
Net fee and commission income	135,633	2,754	37,125	127,875	3,219	306,606
Net income from trading and other financial instruments which are not at fair value through profit or loss	273,776	3,824	-	59,595	24,415	361,610
FX Gains/ (Losses)	68,079	-	13,375	(137)	(77)	81,240
Dividend income	-	-	-	-	1,972	1,972
Other operating income	931	2,797	13,580	3,326	(1,915)	18,719
Operating income	1,043,940	19,161	182,501	702,531	130,680	2,078,813
Operating expenses	(319,800)	(15,099)	(57,149)	(521,198)	8,309	(904,937)
Net operating income	724,140	4,062	125,352	181,333	138,989	1,173,876
Net impairment losses on financial assets	(277,714)	322	(70,331)	(185,182)	21,987	(510,918)
Losses on modifications of financial assets	-	-	-	(2,673)	-	(2,673)
Net provision losses	-	-	16,369	(1,550)	5,091	19,910
Net impairment losses on non-financial assets	-	-	-	-	(5,527)	(5,527)
Profit before taxation	446,426	4,384	71,390	(8,072)	160,540	674,668
Income tax	(71,000)	(702)	(12,472)	(7,290)	(79,271)	(170,735)
Net profit for the year	375,426	3,682	58,918	(15,362)	81,269	503,933

44. OPERATING SEGMENTS (continued)

Segment reporting on Bank's income statements as of 31 December 2021:

31.12.2021			Bank		
In RON thousands	CIB	PB	Retail	Other	Total
Net interest income	588,121	6,610	338,513	140,625	1,073,869
Net fee and commission income	163,042	3,395	179,437	397	346,271
Net income from trading and other financial instruments which are not at fair value through profit or loss	279,620	3,770	60,046	978	344,414
FX Gains/ (Losses)	(7,760)	-	-	-	(7,760)
Dividend income	-	-	-	2,229	2,229
Other operating income	1,316	2,359	6,775	230	10,680
Operating income	1,024,339	16,134	584,771	144,459	1,769,703
Operating expenses	(379,981)	(17,296)	(493,554)	4,766	(886,065)
Net operating income	644,358	(1,162)	91,217	149,225	883,638
Net impairment losses on financial assets	(56,232)	(2,442)	(38,240)	(1,026)	(97,940)
Losses on modifications of financial assets	-	-	(123)	-	(123)
Net provision losses	-	-	-	(19,953)	(19,953)
Net impairment losses on non-financial assets	-	-	-	(11,371)	(11,371)
Profit before taxation	588,126	(3,604)	52,854	116,875	754,251
Income tax	(94,100)	577	(8,457)	(12,965)	(114,945)
Net profit for the year	494,026	(3,027)	44,397	103,910	639,306

44. OPERATING SEGMENTS (continued)

Segment reporting on Bank's income statements as of 31 December 2020:

31.12.2020			Bank		
In RON thousands	CIB	PB	Retail	Other	Total
Net interest income	565,521	9,786	310,506	103,018	988,831
Net fee and commission income	135,633	2,754	133,871	337	272,595
Net income from trading and other financial instruments which are not at fair value through profit or loss	273,776	3,824	53,067	24,338	355,005
FX Gains/ (Losses)	68,079	-	-	-	68,079
Dividend income	-	-	-	1,972	1,972
Other operating income	931	2,797	5,370	2,154	11,252
Operating income	1,043,940	19,161	502,814	131,819	1,697,734
Operating expenses	(319,800)	(15,099)	(472,116)	1,871	(805,144)
Net operating income	724,140	4,062	30,698	133,690	892,590
Net impairment losses on financial assets	(277,714)	322	(89,218)	149	(366,461)
Losses on modifications of financial assets	-	-	(2,673)	-	(2,673)
Net provision losses	-	-	-	27,343	27,343
Net impairment losses on non-financial assets	-	-	-	(5,527)	(5,527)
Profit before taxation	446,426	4,384	(61,193)	155,655	545,272
Income tax	(71,428)	(702)	9,791	(79,271)	(141,610)
Net profit for the year	374,998	3,682	(51,402)	76,384	403,662

44. OPERATING SEGMENTS (continued)

Segment reporting on Group's consolidated statement of financial position as of 31 December 2021:

31.12.2021	Group					
In RON thousands	CIB	PB	Leasing	Retail	Other	Total
Total assets	20,417,067	48,714	4,996,474	11,086,513	19,364,091	55,912,859
Total liabilities	22,078,753	2,146,943	4,461,885	15,783,708	4,896,823	49,368,112
Total equity	-	-	-	-	6,544,747	6,544,747
Total liabilities and equity	22,078,753	2,146,943	4,461,885	15,783,708	11,441,570	55,912,859

Segment reporting on Group's consolidated statement of financial position as of 31 December 2020:

31.12.2020	Group					
In RON thousands	CIB	РВ	Leasing	Retail	Other	Total
Total assets	17,888,013	58,474	5,073,671	10,199,566	18,748,816	51,968,540
Total liabilities	19,931,658	2,059,869	4,647,146	13,860,311	5,627,607	46,126,591
Total equity	-	-	-	-	5,841,949	5,841,949
Total liabilities and equity	19,931,658	2,059,869	4,647,146	13,860,311	11,469,556	51,968,540

44. OPERATING SEGMENTS (continued)

Segment reporting on Bank's separate statement of financial position as of 31 December 2021:

31.12.2021			Bank		
In RON thousands	CIB	PB	Retail	Other	Total
Total assets	20,417,067	48,714	9,103,262	20,606,456	50,175,499
Total liabilities	22,078,753	2,146,943	15,743,014	4,309,970	44,278,680
Total equity	-	-	-	5,896,819	5,896,819
Total liabilities and equity	22,078,753	2,146,943	15,743,014	10,206,789	50,175,499

Segment reporting on Bank's separate statement of financial position as of 31 December 2020:

31.12.2020			Bank		
In RON thousands	CIB	PB	Retail	Other	Total
Total assets	17,888,013	58,474	8,191,298	19,307,973	45,445,758
Total liabilities	19,931,658	2,059,869	13,797,052	4,296,461	40,085,040
Total equity	-	-	-	5,360,718	5,360,718
Total liabilities and equity	19,931,658	2,059,869	13,797,052	9,657,179	45,445,758

45. IFRS 16 - "LEASE" (GROUP AS LESSEE)

The Group acts as the lessee in operating lease agreements for motor vehicles and rental of spaces. Leases are denominated in EUR, USD and RON and are signed for a period between 1 and 15 years.

The tables below present the movement of the Right of Use as result of applying IFRS 16:

31.12.2021		Grou	р		Bank				
in RON thousands	Cars	Lands and buildings	Other equipment	Total	Cars	Lands and buildings	Other equipment	Total	
Balance at 1 January 2021	10,911	187,878	-	198,789	9,588	180,308	-	189,896	
New Contracts	5,731	9,941	387	16,059	3,549	9,941	387	13,877	
Contracts Modifications	37	18,040	-	18,077	37	18,073	-	18,110	
Depreciation during the period (-)	(4,813)	(59,415)	(25)	(64,253)	(3,686)	(55,302)	(25)	(59,013)	
Balance at 31 December 2021	11,866	156,444	362	168,672	9,488	153,020	362	162,870	

31.12.2020		Grou	ıp		Bank			
in RON thousands	Cars	Lands and buildings	Other equipment	Total	Cars	Lands and buildings	Other equipment	Total
Balance at 1 January 2020	14,916	159,320	-	174,236	12,763	147,683	-	160,446
New Contracts	83	13,060	-	13,143	-	13,060	-	13,060
Contracts Modifications	6	74,982	-	74,988	81	74,950	-	75,031
Depreciation during the period (-)	(4,094)	(59,484)	-	(63,578)	(3,256)	(55,385)	-	(58,641)
Balance at 31 December 2020	10,911	187,878	-	198,789	9,588	180,308	-	189,896

45. IFRS 16 - "LEASE" (GROUP AS LESSEE) (continued)

The table below presents the movement of the Lease Liability as result of applying IFRS 16:

31.12.2021		Grou	р			Ban	k	
in RON thousands	Cars	Lands and buildings	Other equipment	Total	Cars	Lands and buildings	Other equipment	Total
Balance at 1 January 2021	11,083	185,753	-	196,836	9,720	182,997	-	192,717
Interest Expense	129	743	-	872	8	651	-	659
Lease Payments – Principal	(5,130)	(59,361)	(32)	(64,523)	(3,816)	(58,581)	(32)	(62,429)
Lease Payments – Interest	(120)	(791)	-	(911)	(8)	(695)	-	(703)
New Contracts	5,735	9,941	387	16,063	3,549	9,941	387	13,877
Contracts Modifications	47	17,019	-	17,066	37	17,531	-	17,568
FX Impact	339	3,048	1	3,388	157	3,048	1	3,206
Balance at 31 December 2021	12,083	156,352	356	168,791	9,647	154,892	356	164,895

31.12.2020		Grou	р		Bank				
in RON thousands	Cars	Lands and buildings	Other equipment	Total	Cars	Lands and buildings	Other equipment	Total	
Balance at 1 January 2020	14,892	149,008	-	163,900	12,712	146,040	-	158,752	
Interest Expense	99	1,155	-	1,254	16	1,023	-	1,039	
Lease Payments – Principal	(4,126)	(53,316)	-	(57,442)	(3,287)	(53,713)	-	(57,000)	
Lease Payments – Interest	(100)	(1,236)	-	(1,336)	(17)	(1,104)	-	(1,121)	
New Contracts	79	13,037	-	13,116	-	13,037	-	13,037	
Contracts Modifications	24	74,360	-	74,384	81	74,969	-	75,050	
FX Impact	215	2,745	-	2,960	215	2,745	-	2,960	
Balance at 31 December 2020	11,083	185,753	-	196,836	9,720	182,997	-	192,717	

45. IFRS 16 - "LEASE" (GROUP AS LESSEE) (continued)

The table below presents the amounts recognized in the Income statement for IFRS 16 related positions and amounts for leases not included in IFRS 16 related positions (expenses relating to short-term leases and expenses relating to leases of low-value assets, excluding short-term leases of low-value assets).

31.12.2021		Gro	ир		Bank				
In RON thousands	Cars	Lands and buildings	Other equipment	Total	Cars	Lands and buildings	Other equipment	Total	
Expenses with depreciation related to the rights of use	(4,813)	(59,415)	(25)	(64,253)	(3,686)	(55,302)	(25)	(59,013)	
Expenses with interest on lease liabilities	(129)	(743)	-	(872)	(8)	(651)	-	(659)	
Expenses related to short-term leases not included in IFRS 16 related positions	(1,172)	(3,833)	-	(5,005)	(652)	(3,833)	-	(4,485)	
Expenses related to leases of low-value assets, excluding short-term lease of low-value assets, not included in IFRS 16 related positions	-	-	(742)	(742)	-	-	(742)	(742)	
Total	(6,114)	(63,991)	(767)	(70,872)	(4,346)	(59,786)	(767)	(64,899)	

31.12.2020		Gro	ир		Bank				
In RON thousands	Cars	Lands and buildings	Other equipment	Total	Cars	Lands and buildings	Other equipment	Total	
Expenses with depreciation related to the rights of use	(4,094)	(59,484)	-	(63,578)	(3,256)	(55,385)	-	(58,641)	
Expenses with interest on lease liabilities	(99)	(1,155)	-	(1,254)	(16)	(1,023)	-	(1,039)	
Expenses related to short-term leases not included in IFRS 16 related positions	(1,517)	(3,276)	-	(4,793)	(844)	(3,276)	-	(4,120)	
Expenses related to leases of low-value assets, excluding short-term lease of low-value assets, not included in IFRS 16 related positions	-	-	(1,400)	(1,400)	-	-	(1,400)	(1,400)	
Total	(5,710)	(63,915)	(1,400)	(71,025)	(4,116)	(59,684)	(1,400)	(65,200)	

45. IFRS 16 - "LEASE" (GROUP AS LESSEE) (continued)

Amounts recognised in Statement of Cash Flows for IFRS 16 related positions and for leases not included in IFRS 16 related positions

31.12.2021		Grou	р		Bank				
in RON thousands	Cars	Lands and buildings	Other equipment	Total	Cars	Lands and buildings	Other equipment	Total	
Lease Payments – Principal	5,130	59,361	32	64,523	3,816	58,581	32	62,429	
Lease Payments – Interest	120	791	-	911	8	695	-	703	
Payments for short-term leases not included in IFRS 16 related positions	1,172	3,833	-	5,005	652	3,833	-	4,485	
Payments for leases of low-value assets, excluding short-term lease of low-value assets, not included in IFRS 16 related positions	-	-	742	742	-	-	742	742	
Total cash outflow for leases	6,422	63,985	774	71,181	4,476	63,109	774	68,359	

31.12.2020		Gro	oup			Ba	ank	
in RON thousands	Cars	Lands and buildings	Other equipment	Total	Cars	Lands and buildings	Other equipment	Total
Lease Payments – Principal	4,126	53,316	-	57,442	3,287	53,713	-	57,000
Lease Payments – Interest	100	1,236	-	1,336	17	1,104	-	1,121
Payments for short-term leases not included in IFRS 16 related positions	1,517	3,276	-	4,793	844	3,276	-	4,120
Payments for leases of low-value assets, excluding short-term lease of low-value assets, not included in IFRS 16 related positions	-	-	1,400	1,400	-	-	1,400	1,400
Total cash outflow for leases	5,743	57,828	1,400	64,971	4,148	58,093	1,400	63,641

45. IFRS 16 - "LEASE" (GROUP AS LESSEE) (continued)

The table below presents the maturity analysis of the lease liability.

31.12.2021		Gro	ир		Bank			
mii RON	Cars	Lands and buildings	Other equipment	Total	Cars	Lands and buildings	Other equipment	Total
Up to 3 months	1,226	16,242	24	17,492	967	16,022	24	17,013
3 months to 1 year	3,548	38,102	73	41,723	2,794	37,441	73	40,308
1 to 2 years	4,412	39,235	97	43,744	3,676	38,656	97	42,429
2 to 3 years	2,549	34,187	97	36,833	1,988	34,186	97	36,271
3 to 4 years	346	16,382	65	16,793	221	16,382	65	16,668
4 to 5 years	-	6,098	-	6,098	-	6,098	-	6,098
Over 5 years	-	6,108	-	6,108	-	6,108	-	6,108
Total	12,081	156,354	356	168,791	9,646	154,893	356	164,895

31.12.2020		Gro	oup		Bank				
mii RON	Cars	Lands and buildings	Other equipment	Total	Cars	Lands and buildings	Other equipment	Total	
Up to 3 months	1,024	16,011	-	17,035	830	15,745	-	16,575	
3 months to 1 year	2,828	40,028	-	42,856	2,299	39,230	-	41,529	
1 to 2 years	3,243	48,470	-	51,713	2,763	47,391	-	50,154	
2 to 3 years	2,886	33,500	-	36,386	2,733	32,886	-	35,619	
3 to 4 years	1,101	28,396	-	29,497	1,095	28,396	-	29,491	
4 to 5 years	-	11,021	-	11,021	-	11,021	-	11,021	
Over 5 years	-	8,328	-	8,328	-	8,328	-	8,328	
Total	11,082	185,754	-	196,836	9,720	182,997	-	192,717	

46. COVID IMPACT

46.1 Covid-19 - Measures taken by ECB, EBA and NBR

During 2020 and in the first half of 2021, the Board of Directors of the European Central Bank (ECB) has decided a number of measures to ensure that its directly supervised banks can continue to fulfil their role in funding the real economy given the economic effects of the Covid-19.

As well, the European Banking Authority (EBA) issued several statements to explain a number of interpretative aspects on the functioning of the prudential framework in relation to the classification of loans in default, the identification of forborne exposures, and their accounting treatment. These clarifications help ensure consistency and comparability in risk metrics across the whole EU banking sector, which are crucial to monitor the effects of the current crisis.

These measures are detailed in the transparency report (Pillar 3 report), published on the Bank's website in the Financial Reports section.

46.2. Measures taken by the Romanian State and related accounting impact on the Group

COVID support

Although the pandemic situation improved significantly during 2021 and had a lower impact on economic activity, most of the support measures from 2020 were efficient and were continued in order to avoid the potentially negative consequences of a too early withdrawal of stimulus. Thus, the government support measures for employers (such as furlough support, facilities for employing young graduates or unemployed over 45 years old and several other measures) were kept in place in 2021, while the moratorium on loans was extended until March 2021. At the same time, the "IMM Invest" program was allocated RON 15bn in 2021 in loans to SMEs, while large companies (turnover > EUR 20mn) benefitted as well from government support programs. Moreover, the first NRRP transfers arrived at the turn of 2021, totaling around EUR 3.8bn. Next Generation EU (NGEU) grants and delayed transfers from the 2014-2020 EU budget are expected to support public investment in 2022 and beyond.

Government measures as per EGO 37/2020 regarding the postponement of loan repayments

On 30 March 2020 the Government adopted the Emergency Ordinance 37/2020 which requiring banks to provide moratorium to all customers impacted by Covid-19. Application Norms were entered into force on 6 April 2020 and it covers a maximum period of 9 months of payment postponement, upon request from customers, but not later than 31 December 2020. According to the last Government Emergency Ordinance (OUG 227/2020), the clients can postpone their reimbursements up to 31 March 2021. In order to access this facility, debtors must declare on their own responsibility that they have registered a decrease in income or cash collected by at least 25% in the last 3 months prior to requesting the suspension of payment obligations by reference to the similar period of 2019/2020.

The table below summarizes the impact from implementing the EGO 37/2020, as of 31 December 2021 and contains the total amounts due and postponed for repayment until 31 December 2021:

In RON thousands	Total suspended instalments 31.12.2021	Total suspended instalments 31.12.2020	Total suspended instalments 31.12.2021	Total suspended instalments 31.12.2020
	Group	Group	Bank	Bank
Households, out of which:	3,047	74,400	931	33,711
Consumer loans	2,151	41,069	35	380
Mortgages	896	33,331	896	33,331
Legal entities (*), out of which,	11,000	876,153	11,000	876,153
SME Loans	11,000	380,095	11,000	380,095
Other Loans	-	496,058	-	496,058
Total	14,047	950,553	11,931	909,864

(*) Includes also "bullet" reimbursable amounts, without repayment schedule, related to revolving facilities in the total amount of RON thousands 7,607 (31 December 2020 RON thousands 305,405).

IMM Invest Romania program

Through the IMM Invest Romania program, the SMEs affected by COVID-19 outbreak can cover their liquidity needs for current operations or investment needs by accessing financing solutions (both working capital or investment loans) from the banks under FNGCIMM guarantee scheme (on behalf of Ministry of Public Finance). For 2021, the total ceiling of guarantees that can be granted is worth 15 billion lei, of which 1 billion lei is allocated for the AGRO

46. COVID IMPACT (continued)

46.2. Measures taken by the Romanian State and related accounting impact on the Group (continued)

IMM INVEST program. The period until which registrations can be made is December 31, 2021. At the same time, the program was changed in order to include IMM Factor and AGRO IMM Invest.

The maximum loan exposure toward a single beneficiary is RON 10mn with a maximum tenor of 72 months for investment loans and RON 5mn with a maximum tenor of 36 months for working capital loans.

46.3 Financial impact of Covid-19 outbreak on the financial & prudential position of the Group

After a year 2020 with difficult market conditions in the context of the pandemic, in which the **Bank** had a very prudent risk approach, in 2021 the lending accelerated, both in the Companies segment and in the Individuals segment, through newly financed volumes higher than the similar period of last year. Operating income increased YoY, supported by commission income and net interest income supported by the increase of lending volumes. In 2021, the cost of credit risk improved due to the quality of the loan portfolio, significant recoveries and the resumption of payments from customers who benefited from their suspension in the context of the pandemic while the non-performing loans ratio decreased gradually.

Regarding **UCLC**, the negative impact of Covid-19 gradually decreased in 2021. The newly financed volumes signed are 27% above the previous year, while interest income was higher than the previous year, as were other types of operating income, contributing to a higher Gross Operating Profit than the previous year and the budgetary estimates.

In the context of Covid-19, **UCFIN** has taken a series of measures to protect its net assets and ensure the continuity of the lending activity in the future period. These measures (taken during 2020 and continued in 2021) implied new business calibration with credit risk policies assumed during the Covid-19 outbreak, leverage on UCB banking products (i.e. approving new customers only if their monthly income is cashed in the accounts opened with the UCB) and increased attention to debt collection area.

The Group has a limited estimate of the impact of Covid-19 on its future financial position due to significant uncertainties, but has analyzed several scenarios and considers that the assessment of the business continuity principle is appropriate and there is no risk in this regard over the next 12 months.

Liquidity & solvency position

During 2021 the Group continues regularly to assesses the impact of the Covid-19 outbreak in its business, risk profile and prudential and performance indicators. In this sense, the Group evaluates its performance based on stress testing scenarios on key performance and prudence indicators, strict monitoring of position and liquidity indicators (mainly liquidity coverage rate - "LCR" and liquidity quick ratio), monitoring the evolution of government interest rates due to the high level of market volatility and its impact on the capital base and monitoring the simulations of solvency indicators. The Group stress test results are comfortable; both in terms of solvency and in terms of liquidity UniCredit Romania Group expects to maintain a sound position as compared to regulatory minimum ratios.

Liquidity indicators, calculated according to Regulation 575/2013, are comfortably above the minimum regulatory requirements, as depicted in the tables below, and the Group estimates that it will remain above 100% also for the future:

Ratio	31 December 2020	31 March 2021	30 June 2021	30 September 2021	31 December 2021
	Group	Group	Group	Group	Group
LCR	181.32%	159.20%	154.68%	154.37%	156.60%
NSFR*	175.68%	165.40%	166.08%	159.55%	159.38%

Ratio	31 December 2020	31 March 2021	30 June 2021	30 September 2021	31 December 2021
	Bank	Bank	Bank	Bank	Bank
LCR	173.60%	157.58%	161.06%	150.73%	154.17%
NSFR*	190.04%	178.30%	179.38%	174.66%	171.27%

^{*} Net Stable Funding Ratio

46. COVID IMPACT (continued)

46.3 Financial impact of Covid-19 outbreak on the financial & prudential position of the Group (continued)

Solvency

During 2021 the Group it continued measures for capital preservation considering Covid-19 development such as:

- Strict monitoring of capital position;
- The planned distribution of dividends for the financial year ended 31 December 2020 did not take place, so the entire consolidated profit (RON 493 million) was kept in own funds;
- Periodic simulations at consolidated level by using stress testing methodologies regarding the increase of the exchange rate, the increase of the interest rate and the increase of the non-repayment probabilities.

47. SUBSEQUENT EVENTS

There is no significant subsequent event after the end of reporting period.

The consolidated and separate financial statements were approved by the Management Board on February 22, 2022 and were signed on its behalf by:

Mr. Catalin Rasvan Radu

Chief Executive Officer

Mr. Philipp Gamauf
Chief Financial Officer



UniCredit Bank S.A.

Management Board's report

Consolidated and Separate

for the financial year ended 31 December 2021

Content

1.	General presentation	3
2.	2021 Activity Overview	4
3.	Consolidated and separate financial statements of UniCredit Bank S.A. as at December 2021	
4.	Equity accounts and profit distribution	18
5.	Forecast related to the future macroeconomic environment	19
6.	Research and development activity	21
7.	Risk Management	21
8.	Corporate Governance	27
9.	Non-financial declaration	36
10.	Communication calendar for 2022	41
11.	Members of the Management Board of the Bank, UCFIN and UCLC during 2021.	41
12.	Conclusion	43

1. General presentation

UniCredit Group (the "Group") consists of UniCredit Bank S.A. (the "Bank") as parent company, and its subsidiaries, UniCredit Consumer Financing IFN S.A. ("UCFIN"), UniCredit Leasing Corporation IFN S.A ("UCLC") and Debo Leasing SRL ("DEBO") and UniCredit Insurance Broker S.R.L ("UCIB"). Further details are available in the Reporting entity note presented in the notes to the consolidated financial statements for the period ended 31 December 2021.

UniCredit Bank S.A. (the "Bank"), is having its current registered office is in Bucharest, 1F Expozitiei Boulevard, District 1, Romania. The Bank was established as a Romanian commercial bank, Banca Comerciala Ion Tiriac S.A. in 1991, which merged with HVB Bank Romania SA on 01.09.2006, resulting Banca Comerciala HVB Tiriac S.A. As a result of the merger by absorption of the former UniCredit Romania S.A. (the absorbed bank) by Banca Comerciala HVB Tiriac S.A. (the absorbing bank), the Bank is licensed by the National Bank of Romania to conduct banking activities.

The Bank provides retail and commercial banking services in Romanian Lei ("RON") and in foreign currency for private individuals and companies. These are including: current accounts opening, domestic and international payments, foreign exchange transactions, working capital finance, medium and long term credit facilities, retail loans, bank guarantees, letter of credits and documentary collections.

UniCredit Bank S.A. is directly controlled by UniCredit SpA (Italy), with registered office in Milano, Piazza Gae Aulenti, 3.

The Group is exercising direct and indirect control over the following subsidiaries:

- UniCredit Consumer Financing IFN S.A.("UCFIN"), having its current registered office at 23-25 Ghetarilor Street, 1st and 3rd floor, District 1, Bucharest, Romania, provides consumer finance loans to individuals. The Bank has a shareholding of 50.1% in UCFIN since January 2013.
- UniCredit Leasing Corporation IFN ("UCLC"), having its headquarters in Ghetarilor Street no. 23-25, 1st, 2nd and 4th floors, Sector 1, Bucharest, Romania, provides financial leasing services to corporate clients and individuals. UCLC, the former associate, has become the Bank's subsidiary since April 2014 when the Bank obtained indirect control of 99.95% (direct control: 99.90%). The Bank's indirect controlling interest as of 31 December 2020 is 99.98% (direct control: 99.96%), as a result of the merger of UniCredit Leasing Romania SA ("UCLRO") with UCLC, finalized in June 2015, the date when UCLRO was absorbed by UCLC.
- Debo Leasing S.R.L. ("DEBO"), having its current registered office in 23-25 Ghetarilor Street, 2nd floor, 1st district, Bucharest, Romania, is a real estate finance lease entity and became a subsidiary of the Bank beginning with April 2014. The Bank has an indirect controlling interest of 99.97% through UCLC. Debo Leasing S.R.L. is the new name of Debo Lesing IFN S.A. beginning with October 2018, when the company was erased from the General Register of Financial Non-Banking Institutions. Considering

that Debo's portfolio contracts expired in May 2021, the company was liquidated during December 2021.

 UniCredit Insurance Broker S.R.L. ("UCIB"), having its current registered office in 23-25 Ghetarilor Street, 2nd floor, 1st district, Bucharest, Romania, intermediates insurance policies related to leasing activities to legal entities and individuals, and became a subsidiary of the Bank beginning with 31 December 2020. The Bank has an indirect controlling interest of 99.98% through UCLC which owns 100% UCIB.

As of 31 December 2021 the Group carried out its activity in Romania through the Head Office located in Bucharest and its network of 147 branches (31 December 2020: 148) located in Bucharest and all over the country.


2. 2021 Activity Overview

The very good recovery pace of the economy during 2021 supported the recovery of the private consumption and, implicitly, of the financing activities, which, in turn, led to a very good evolution of the activity of UniCredit. Along this whole period, the solid position allowed the Group to continue in supporting its customers with diversified financing products, and also with measures for those customers who were affected by the Covid19 pandemic. UniCredit Bank S.A also sought to contribute to the recovery of the economy through special financing terms offered within the context of the various guarantee agreements it is part of, and by participating in the state aid schemes, in order to offer support to the companies affected by the consequences of the pandemic; for instance, credit facilities were offered using own funds and state guarantees to companies in many business sectors through the IMM Invest Programme and the AGRO IMM Invest Sub-programme. UniCredit's approach to digitalisation continued to be proactive in promoting innovative digital solutions to customers.

In the retail field, UniCredit Bank S.A continued to expand the range of products and services by adding new solutions and offers for savings, lending, insurance products, as well as new digital solutions addressing the specific needs of the Bank's individual customers.

The Mobile Banking application has become a key channel for interacting with the Bank and, as a result, a central digital tool offered by UniCredit Bank. A number of new features were launched in 2021 to facilitate 100% digital interaction, among which Google Pay payments (in addition to Apple Pay, which was already available); the "Add Money" feature that allows customers to transfer money from their accounts opened with other banks to UniCredit Bank, using a debit card or a credit card issued by those banks; card-less cash withdrawals from the Bank's ATMs (the mCash feature in Mobile Banking); the possibility to withdraw Euro from some of the Bank's ATMs using the card; the issuing of virtual debit cards and, last but not least, the ShopSmart cashback programme, which helps customers access discounts with more than 100 famous retailers when paying by UniCredit card.

One of the star products in 2021 was the mortgage loan, given the developments on the real estate market. UniCredit supported its customers in their important decision to buy



a new home, providing several solutions, such as the Green Mortgage Loan (a real estate financing product with a fixed interest rate for the first five years); participation in the Noua Casa guarantee programme; the campaign offering a gift on the occasion of buying a new home present - in amount of net 2,000 Lei offered to customers meeting the requirements of the campaign, or the promotional offer available as of September 1 for the mortgage loans with variable interest rates, offering one of the best interest margins on the market. In November 2021, UniCredit Bank launched the first Mortgage Center in Bucharest - a branch exclusively dedicated to mortgage loans and mortgage services. Mortgage Center has a dedicated team of banking specialists that have a vast experience with the complex flows related to purchasing real estate and mortgage services, and a very good knowledge of the related market. The opening of the branch dedicated to mortgage financing comes in addition to the services related to granting the mortgage loans offered by the bank in all its branches everywhere in the country. All these actions came as a consequence to the needs identified among the customers of having a one-stop-shop to manage their banking service needs and to solve their application benefiting from dedicated expertise, considering that mortgage products are more complex, and the lending process requires a higher level of expertise.

Furthermore, two new products were launched during the year for the Bank's customers, developed by Allianz-Tiriac under its strategic partnership with UniCredit:Premium Invest, the life insurance with an investment component, in Euro - (available as of February 2021), and Umbrella, the life insurance with a cost starting at 10 Lei per month - (available as of November 2021).

Concerning the commercial activity in the business segment, UniCredit Bank continued to offer special financing conditions in 2021 within the context of the various guarantee agreements that the Bank is operating; thus, customers could benefit from the advantages, in terms of costs and collaterals required, to help them better respond to the challenges brought by the pandemic context.

In the same time, the European Investment Fund extended the period for granting the financial support measures within the context of Covid-19 by 31st December 2021; these measures includeed the possibility to grant working capital loans to SMEs and mid-cap companies in the Central and East European region, with 80% EIF guarantees and simplified eligibility criteria. These new measures extended the applicability of the InnovFin guarantee to include large mid-caps, extending the eligibility base covering the already envisaged companies (SMEs or mid-cap companies). In addition, with a view for supporting the efforts of embracing digital technologies, the InnovFin guarantee was extended to cover financing for the digital transformation of companies. The transaction benefited from the support of Horizon 2020, the EU framework programme for research and innovation, and of the European Fund for Strategic Investments - the essence of the Investment Plan for Europe. These new measures allowed UniCredit to offer support for companies in Romania and 8 other countries in Central and Eastern Europe: Bosnia and Herzegovina, Bulgaria, Croatia, Czech Republic, Hungary, Serbia, Slovakia and Slovenia.



In addition, in 2021, UniCredit Bank S.A continued to:

- ➢ provide access for small and medium-sized companies for financing with 60% of the loan value guaranteed through the SME Initiative a guarantee instrument accessed by UniCredit Bank from the European Union. The transactions are supported by the European Union through the SME Initiative Programme, funded by the EU through the EAFRD and Horizon 2020, by the European Investment Fund, and by the European Investment Bank. Thus, eligible companies have access to financing guaranteed through a financial guaranteeing instrument, and can use bank financing under convenient terms for setting up new companies, expanding their current activity, strengthening their activity or implementing new projects, including by approaching new markets;
- ➤ offer farmers, agricultural holdings and agricultural cooperative companies, and groups of farmers working capital and investment financing products, with a Fund of Funds guarantee of 50%, amounts from the EAFRD, through the National Agriculture and Rural Development Programme, together with funds from the national budget;
- ▶ provide micro companies with a Lei financing programme to fund running expenses, amounting to maximum 25,000 Eur (Lei equivalent), with 80% of the credit amount guaranteed through EaSI (an instrument accessed by UniCredit Bank from the EU through the European Investment Fund, part of European Investment Bank Group);
- ➢ finance small and medium-sized company customers who have a turnover up to 3 million Euro by providing loans for their running expenses, with a reimbursement schedule and a 50% COSME Loan Guarantee Facility. COSME is a financial guarantee instrument offered by the EIF, supporting the growth of companies and the research and innovation process.

Furthermore, in 2021, UniCredit Bank S.A. started implementing the credit facility with a Cultural and Creative Sector guarantee scheme through the European Investment Fund, which is a financial guarantee instrument supporting convenient financing for SME customers operating in the eligible sectors. Within the context of the Covid19 pandemic, the EIF implemented some improvements in terms of the guaranteeing percentage for the standard products: 90% in the case of transactions carried out during the Covid19 support period (up to 31.12.2021), compared to 70% for the transactions performed outside the Covid-19 support period.

One significant line of development in the Bank's activity is the participation in the local risk sharing schemes provided by the Romanian state to offer support to the companies impacted by the consequences of the pandemic. Thus, in 2021, through the IMM Invest Programme and the AGRO IMM Invest Sub-programme, credit facilities using own funds and state guarantees were granted to companies operating in several business sectors such as production, constructions, agriculture, food industry, IT, transports and others. Furthermore, the Bank funded the SME and large enterprise customers through the EximBank Guarantee, which is a state aid granted under the provisions of the EC Communication on the Temporary framework for state aid measures to support the economy within the context of the current Covid19 pandemic. The guarantee percentage is 50% or 90%, depending on the type of the loan. One example in this sense is the financial package structured by UniCredit Bank and EximBank to ensure the necessary cash for the current activity of Pigna Romania Impex, a leader on the Central

Fine-tuning the skills of tomorrow: through RenewAcad, UniCredit Bank Romania helped over a thousand miners to retrain as specialists in wind energy and electricity distribution – thereby supporting the transition.

Our Clients Wind Power Energy Romania

Curious to know more? Check out the entire story (and others) on annualreport.unicredit.eu/en





and Eastern European market of school notebooks and office supply production. Specifically, in May 2021, the company received a 5-million Lei loan from UniCredit Bank, 90% of which guaranteed by EximBank, within the Covid-19 state aid scheme for large companies.

In the corporate segment, UniCredit Bank S.A., through its Corporate Finance Advisory team, proved its capacity to serve the customers and by being a leader on the Romanian M&A market, providing advisory services for Brasil Foods regarding the sale of its subsidiary Banvit Foods SRL to Aaylex System Group SA, one of the largest vertically integrated producers of poultry in Romania. Furthermore, UniCredit Group, through the CEE Corporate Finance Advisory team and with the support of the local team at UniCredit Bank S.A., provided advice to Credit Agricole SA regarding the sale of its Romanian branch to VISTA Bank.

UniCredit Bank S.A. obtained an important award in 2021 in recognition of the banking services it offers. Thus, for the third consecutive year, the Euromoney Cash Management Survey 2021 acknowledged UniCredit as the best cash management service provider in eight countries, including Romania. Moreover, the Group maintained its market leader position on the Central and Eastern European market, and improved its ranking compared to 2020 and its leader position in nine countries, including Romania. The results came from a multiannual investment strategy envisaging investments in service digitalisation, the e-commerce platform of UniCredit and the epayment platform, in line with the strategic goals of the Group to optimise digital instruments, following the industry trends, while remaining open and responsive to the changing needs of its customers. Other honouring awards that reinforce our powerful position on the banking services market came from Euromoney - within the 2021 Excellence Awards, where UniCredit was acknowledged as the "Best bank for consulting services in Central and Eastern Europe", and also within 2021 Euromoney's Trade Finance Survey, where, for Romania, UniCredit obtained recognition in the "Market Leader" and "All Services" categories.

Regarding UniCredit Consumer Financing IFN S.A. activity, the company focused in 2021 on digitalisation, cross sell, efficiency improvement, aiming to increase electronic signature usage rates, increase automated processes and the cross-sell rate on other products. As a result, the dynamic price process was launched (monthly change of interest rates depending on the customer collecting or not their salary in UniCredit), and the POS channel strategy was reviewed to ensure expansion of the network and increase profitability. Furthermore, cross sell processes (cross selling of cards and loans), as well as campaigns were launched. Concerning loyalty schemes for our customers, a new module of special offers on UniCredit Consumer Financing credit cards (Shop Smart) was launched. In preparing for 2022, the focus will be on increasing the number of strategic partners and sale channels (brokers, contact center), simplifing digital flows and adding new digital features, with a view to improving customer experience.

In 2021, **UniCredit Leasing Corporation IFN S.A.** maintained its leading position on the financial leasing market, and digitalization continued to be an essential direction for the company. Thus, UniCredit Leasing Corporation IFN SA became the first leasing company



in Romania to offer its corporate clients the possibility to obtain a qualified electronic signature, the enrollment for qualified electronic certificates valid for 3 months being facilitated by the company without additional costs for the clients. These qualified certificates allow the clients to quickly sign the contractual documentation using a qualified electronic signature issued by an authorized provider in Romania, with the clients having the opportunity to choose how they want to interact with the company, in the branch or remotely, through alternative channels. Thus, UniCredit Leasing customers benefit from time and cost advantages and a modern and context-appropriate way to interact.

In 2021, the main performance indicators of UniCredit Bank Group evolved as follows:

- Total assets increased by 7.59%, up to RON thousands 55,912,859;
- Net profit: increased by 59.87%, mainly due to the decrease in credit risk provisions and higher operating income;
- Customer loan portfolio (including lease receivables) increased by 15.21% compared to 2020.

UniCradit Dank Crau	n had a calid	financial	position in 2021.
UniCredit Bank Grou	p nau a sonu	IIIIaiiciai	0051110111112021.

Indicator (04)	Gro	oup	Bank		
Indicator (%)	2021	2020	2021	2020	
ROE	13.30	9.29	11.36	7.89	
ROA	1.49	0.97	1.34	0.90	
Solvency ratio ¹	20.37	22.16	23.08	26.44	
Cost/Income ratio	47.26	43.53	50.07	47.42	
Loans to deposits	88.61	86.27	72.50	65.81	
Loan portfolio provision coverage	6.07	6.78	5.53	6.53	

As of 31 December 2021, total assets of the UniCredit Bank Group are RON 55,912,859 thousands (Bank: RON 50,175,499 thousands). The net profit for 2021 is RON 805,651 thousands (Bank: RON 639,306 thousands), out of which non-controlling interest amounts to RON 26,120 thousands.

During 2021, the members of the Management Board acted in accordance with statutory laws and regulations in force and ruling UniCredit Bank Group and Bank's regulations. The Supervisory Board and Management Board members also acted according to their responsibilities as defined in the Constitutive Act of the Bank and within the limits of their competences assigned by the General Shareholders Meeting. The Management Board has acted under the supervision and control of the Supervisory Board.

The activity of the Management Board as the main decision making corporate body in the Bank has been consistently and efficiently supported by staff of the Bank, in accordance with their responsibilities and competences operating in compliance with their authorities and set of responsibilities.

-

¹ KPI's include non-controlling interests



The Management Board has coordinated the Bank's activity and has taken all necessary measures for the proper management of it, in compliance with the Constitutive Act of UniCredit Bank.

The Bank's main subsidiaries are non-banking financial institutions which are governed in a two tiered system by Management Board and Supervisory Board. The members of the Management Board acted in accordance with statutory laws and regulations in force and ruling UniCredit Bank Group and Bank's regulations. The Supervisory Board and Management Board members also acted according to their responsibilities as defined in the Constitutive Act of the Bank and within the limits of their competences assigned by the General Shareholders Meeting. The Management Board has acted under the supervision and control of the Supervisory Board.

3. Consolidated and separate financial statements of UniCredit Bank S.A. as at 31 December 2021

3.1. Legal framework

The separate financial statements of UniCredit Bank S.A and the consolidated financial statements of the UniCredit Bank Group have been prepared in accordance with International Financial Reporting Standards ("IFRS") as endorsed by the European Union and with the provisions of Order 27/2010 issued by National Bank of Romania, for approval of accounting regulations in accordance with International Financial Reporting Standards as endorsed by European Union, with subsequent changes.

The duties stipulated by law, related to the organization and management of the accounting activity, including the accounting principles (prudence, permanence of methods, continuity, independence, intangibility, non-compensation, separate evaluation of assets and liabilities', materiality, substance over form) have been followed. The provisions of the Accounting Law no. 82/1991, with subsequent changes, the accounting regulations and the methods stipulated by regulations in force, were abided by the Bank.

The annual consolidated and separate financial statements provide a true and fair view on the assets and liabilities. The economic and financial position of UniCredit Bank Group is audited by the external auditor, Deloitte Audit SRL.

3.2. The Consolidated Statement of financial position

The IFRS Consolidated Statement of financial position of UniCredit Bank SA as of 31.12.2021 is presented below:

		Group			Bank	
In RON thousands	2021	2020	2021/ 2020 (%)	2021	2020	2021/ 2020 (%)
Assets:						
Cash and cash equivalents	11,269,108	12,236,808	-7.9%	11,269,028	12,229,614	-7.9%
Financial assets at fair value through profit or loss	259,355	555,337	-53.3%	259,355	555,337	-53.3%
Derivatives assets designated as hedging instruments	12,249	-	100%	12,249	-	100%
Loans and advances to customers at amortized cost	29,395,410	25,229,315	16.5%	27,427,573	22,286,540	23.1%
Net lease receivables	3,722,302	3,515,814	5.9%	-	-	-
Loans and advances to banks at amortized cost	493,611	212,130	>100.0%	493,611	212,130	>100.0%
Other financial assets at amortized cost	209,484	138,777	51.0%	192,123	113,032	70.0%
Financial assets at fair value through other comprehensive income	1,677,415	3,020,373	-44.5%	1,675,069	3,018,027	-44.5%
Debt instruments at amortized cost	7,950,629	6,148,138	29.3%	7,950,629	6,148,138	29.3%
Investment in subsidiaries	-	-	-	143,116	143,116	-
Property, plant and equipment	194,583	215,505	-9.7%	186,624	205,101	-9.0%
Right of use assets	168,672	198,789	-15.2%	162,870	189,896	-14.2%
Intangible assets	300,752	245,934	22.3%	284,598	231,976	22.7%
Current tax assets	568	858	-33.8%	-	-	-
Deferred tax assets	142,887	119,797	19.3%	59,683	41,246	44.7%
Other assets	115,834	130,965	-11.6%	58,971	71,605	-17.6%
Total assets	55,912,859	51,968,540	7.6%	50,175,499	45,445,758	10.4%

	Group			Bank		
In RON thousands	2021	2020	2021/ 2020 (%)	2021	2020	2021/ 2020 (%)
Liabilities:						
Financial liabilities at fair value through profit or loss	32,129	73,017	-56.0%	32,129	73,017	-56.0%
Derivatives liabilities designated as hedging instruments	66,812	81,216	-17.7%	66,812	81,216	-17.7%
Deposits from banks	666,990	595,076	12.1%	666,990	595,076	12.1%
Loans from banks and other financial institutions at amortized cost	4,170,873	5,564,667	-25.0%	570,921	778,203	-26.6%
Deposits from customers	39,815,528	35,772,365	11.3%	40,069,143	36,259,081	10.5%
Debt securities issued	2,491,879	1,922,036	29.6%	1,014,391	470,747	>100.0%
Other financial liabilities at amortized cost	500,899	518,044	-3.3%	434,967	453,359	-4.1%
Subordinated liabilities	944,183	929,593	1.6%	835,325	822,466	1.6%
Lease liabilities	168,791	196,836	-14.2%	164,895	192,717	-14.4%
Current tax liabilities	41,468	6,801	>100.0%	35,135	969	>100.0%
Provisions	220,124	223,576	-1.5%	216,201	193,874	11.5%
Other non-financial liabilities	248,436	243,364	2.1%	171,771	164,315	4.5%
Total liabilities	49,368,112	46,126,591	7.0%	44,278,680	40,085,040	10.5%

		Group			Bank	
In RON thousands	2021	2020	2021/ 2020 (%)	2021	2020	2021/ 2020 (%)
Equity						
Share capital	1,177,748	1,177,748	0.0%	1,177,748	1,177,748	0.0%
Share premium account	621,680	621,680	0.0%	621,680	621,680	0.0%
Cash flow hedging reserve	(33,407)	(46,441)	-28.1%	(33,407)	(46,441)	-28.1%
Reserve on financial assets at fair value through other comprehensive income	(10,389)	107,908	>100.0%	(10,389)	107,908	>100.0%
Revaluation reserve on property, plant and equipment	14,122	12,722	11.00%	14,122	12,722	11.00%
Other reserves	365,616	325,516	12.3%	365,616	325,516	12.3%
Retained earnings	4,262,398	3,521,959	21.0%	3,761,449	3,161,585	19.0%
Total equity for parent company	6,397,768	5,721,092	11.8%	5,896,819	5,360,718	10.0%
Non-controlling interest	146,979	120,857	21.61%	-	-	-
Total equity	6,544,747	5,841,949	12.0%	5,896,819	5,360,718	10.0%
Total liabilities and equity	55,912,859	51,968,540	7.6%	50,175,499	45,445,758	10.4%

A more detailed explanation on several captions of the Statement of Financial Position is presented below.

3.3. Assets

Cash and due from Central Banks - The balance of current accounts with the National Bank of Romania represents the minimum reserve maintained in accordance with the National Bank of Romania requirements. As at 31 December 2021, the minimum reserve level was at the level of as 8% (31 December 2020: 8%) for liabilities to customers in RON and 5% for liabilities to customers in foreign currency (31 December 2020: 8%), both with residual maturity less than 2 years from the end of reporting period and for liabilities with the residual maturity longer than 2 years with reimbursement, transfer and anticipated withdrawals clause or 0% for all the other liabilities included in the calculation.

Loans and advances to customers and net lease receivables are in amount of RON 33,117,712 thousands for the Group (Bank: RON 27,427,573 thousands), corresponding to 59.23% of total assets (Bank: 54.66%).

The outstanding loans balance as at 31.12.2021 is distributed as follows:

	Gro	oup	Bank		
	2021	2020	2021	2020	
Corporate	53.5%	50.1%	66.6%	63.0%	
SME	19.9%	21.1%	8.8%	9.2%	
Private Individual	26.4%	28.5%	24.4%	27.6%	
Private Banking	0.1%	0.2%	0.2%	0.3%	

Term loans granted to customers are classified according to the remaining maturity into the following time buckets:

		Up to 1 Year	1 Year to 5 Years	Over 5 Years
Croup	2021	42.4%	34.5%	23.2%
Group	2020	45.7%	30.2%	24.1%
Dank	2021	43.1%	32.3%	24.6%
Bank	2020	45.9%	26.9%	27.2%

Loans are collateralized mainly by mortgages, assignments of receivables, pledges, corporate guarantees from parent company and letters of guarantee.

The high level risk structure of the loan portfolio (including individuals and companies) at the end of 2021 and 2020 is as follows:

	Gr	oup	Bank		
	2021	2020	2021	2020	
Neither past due nor impaired	88.8%	92.8%	94.6%	93.3%	
Past due but not impaired	9.4%	4.5%	3.9%	4.2%	
Other impaired loans	0.8%	1.2%	0.7%	1.0%	
Individually significant impaired loans	0.9%	1.5%	0.8%	1.5%	

Other assets of RON 115,834 thousands decreased by 8% compared with December 2020 (Group level).

In RON thousands	Group		Ва	nk
III KON tilousalius	2021	2020	2021	2020
Sundry debtors	63,478	44,089	49,531	23,605
Prepaid Expenses	44,501	40,637	23,879	15,094
Inventories	22,312	15,003	1,264	1,498
Other	8,923	39,375	7,677	39,547
Less impairment for sundry debtors	(23,380)	(8,139)	(23,380)	(8,139)
Total other non-financial assets	115,834	130,965	58,971	71,605

3.4. Liabilities

Deposits and loans from banks balance is RON 4,837,863 thousands (Bank RON 1,237,911 thousands), representing 8.7% of total liabilities and equity.

In RON thousands	Group		Ва	nk
III RON triousarius	2021	2020	2021	2020
Deposits				
Term deposits	246,498	242,942	246,498	242,942
Sight deposits	420,492	352,134	420,492	352,134
Total deposits	666,990	595,076	666,990	595,076
Loans				
Commercial Banks	2,735,047	4,202,693	18,957	81,405
Multilateral development banks	1,261,441	1,274,474	551,964	696,798
International financial institutions	174,385	87,500	-	-
Total borrowings	4,170,873	5,564,667	570,921	778,203
Total	4,837,863	6,159,743	1,237,911	1,373,279

The balance of **deposits from customers** is totaling RON 39,815,528 thousands at Group level (Bank RON 40,069,143 thousands), representing 71% of total liabilities and equity. At the end of 2021 almost 80% of deposits are payable on demand.

In RON thousands	Gro	oup	Bank		
III RON triousarius	2021	2020	2021	2020	
Term deposits	7,124,232	8,215,363	7,139,262	8,215,363	
Payable on demand	31,692,731	26,658,000	31,930,448	27,146,663	
Collateral deposits	998,460	898,740	999,328	896,793	
Certificates of deposits	105	262	105	262	
Total	39,815,528	35,772,365	40,069,143	36,259,081	

Other non-financial liabil	lities halance is RON 24	18.436 thousands include:
Outer Hon-Illiancial liabil	HUES DAIAHLE IS KUN 24	+0.430 HIUUSAHUS IHCIUUE.

In RON thousands	Gro	oup	Bank		
III RON tribusarius	2021	2020	2021	2020	
Deferred income	120,687	118,958	86,416	81,735	
Payable to state budget	49,685	46,655	24,662	23,495	
Payable to employees	64,364	61,108	58,517	53,985	
Other	13,700	16,643	2,176	5,100	
Total other non-financial liabilities	248,436	243,364	171,771	164,315	

Provisions of RON 220,124 thousands are split by type as presented below:

In RON thousands	Group		Bank		
III RON tribusarius	2021	2020	2021	2020	
Provision for financial guarantees	110,298	106,322	116,006	110,894	
Provision for legal disputes	15,087	23,931	9,792	10,686	
Provision for off-balance commitments	87,536	70,613	83,261	65,472	
Other provisions	7,203	22,710	7,142	6,822	
Total	220,124	223,576	216,201	193,874	

Subordinated loans of RON 944,183 thousands represent the outstanding balance of subordinated loans borrowed from UniCredit SPA (88.5%) and UniCredit Bank Austria AG (11.5%).

In RON thousands	Group		Bank		
III RON tilousalius	2021	2020	2021	2020	
UniCredit SPA	835,325	822,466	835,325	822,466	
UniCredit Bank Austria AG	108,858	107,127	-	-	
Total	944,183	929,593	835,325	822,466	

3.5. Off-balance-sheet exposures

The outstanding off-balance-sheet gross exposure at Group level at the end of 2021 totaling RON 20,415,390 thousands is presented below, 89% representing exposures to non-banking customers and 45% revocable commitments (Bank: RON 19,769,868 thousands, of which 46% revocable commitments).

In RON thousands	Gro	oup	Bank		
III RON triousarius	2021 2020		2021	2020	
Off balance sheet exposures to nonbanking customers	18,171,895	15,365,081	17,526,373	14,702,934	
Off balance sheet exposures to banks	2,243,495	1,838,130	2,243,495	1,838,130	
Total	20,415,390	17,203,211	19,769,868	16,541,063	
Uncommitted exposures	45%	51%	46%	53%	

3.6. Consolidated Profit and loss account

2021 Consolidated and Separate IFRS Income Statement of UniCredit Bank is presented below:

		Group			Bank	
In RON thousands	2021	2020	2021/ 2020 (%)	2021	2020	2021/ 2020 (%)
Interest income	1,693,527	1,759,217	-3.7%	1,266,445	1,291,400	-1.9%
Interest expense	(317,278)	(450,551)	-29.6%	(192,576)	(302,569)	-36.4%
Net interest income	1,376,249	1,308,666	5.2%	1,073,869	988,831	8.6%
Fee and commission income	574,290	452,808	26.8%	519,788	410,571	26.6%
Fee and commission expense	(187,107)	(146,202)	28.0%	(173,517)	(137,976)	25.8%
Net fee and commission income	387,183	306,606	26.3%	346,271	272,595	27.0%
Net income from instruments at fair value through profit and loss	315,322	305,186	3.3%	315,335	305,188	3.3%
Net gain/(loss) from foreign exchange	14,577	81,240	-82.1%	(7,760)	68,079	-111.4%
Fair value adjustments in hedge accounting	(651)	(2,504)	-74.0%	(651)	(2,504)	-74.0%
Net gain/(loss) from derecognition of financial assets measured at amortised cost*	1,286	11,606	-88.9%	851	4,999	-83.0%
Net gain/(loss) from derecognition of financial assets measured at FVTOCI*	28,879	47,322	-39.0%	28,879	47,322	-39.0%
Dividend income	2,229	1,972	13.0%	2,229	1,972	13.0%
Other operating income	9,451	18,719	-49.5%	10,680	11,252	-5.1%
Operating income	2,134,525	2,078,813	2.68%	1,769,703	1,697,734	4.2%
Personnel expenses	(467,557)	(428,668)	9.1%	(412,116)	(376,092)	9.6%
Depreciation and impairment of tangible assets	(100,520)	(98,735)	1.8%	(92,663)	(90,868)	2.0%
Amortisation and impairment of intangible assets	(58,813)	(51,970)	13.2%	(53,946)	(47,482)	13.6%
Other administrative costs	(343,527)	(303,855)	13.1%	(316,629)	(279,729)	13.2%
Other operating costs	(38,329)	(21,709)	76.6%	(10,711)	(10,973)	-2.4%
Operating expenses	(1,008,746)	(904,937)	11.47%	(886,065)	(805,144)	10.1%

	Group			Bank		
In RON thousands	2021	2020	2021/ 2020 (%)	2021	2020	2021/ 2020 (%)
Net operating income	1,125,779	1,173,876	-4.1%	883,638	892,590	-1.0%
Net impairment losses on financial assets*	(166,979)	(510,918)	-67.3%	(97,940)	(366,461)	-73.3%
Losses on modification of financial assets*	(123)	(2,673)	-95.4%	(123)	(2,673)	-95.4%
Net impairment losses on non-financial assets	(11,449)	(5,527)	>100.0%	(11,449)	(5,527)	>100.0%
Net provision gains/ (losses)	5,912	19,910	-70.3%	(19,953)	27,343	<100.0%
Net gains/(loss) from other investment activities	(325)	-	100.0%	78	-	100.0%
Profit before tax	952,815	674,668	41.2%	754,251	545,272	38.3%
Income tax expense	(147,164)	(170,735)	-13.8%	(114,945)	(141,610)	-18.8%
Net profit for the year	805,651	503,933	59.9%	639,306	403,662	58.4%
Attributable to:						
Equity holders of the parent company	779,531	492,974	58.1%	639,306	403,662	58.4%
Non-controlling interests	26,120	10,959	>100.0%	-	-	-
Net profit for the year	805,651	503,933	59.87%	639,306	403,662	58.38%

4. Equity accounts and profit distribution

4.1. Equity accounts of the Bank as of 31 December 2021

As of 31 December 2021, the Bank's equity is in amount of RON 5,896,819 thousands and the composition is presented below:

In RON thousands	Bank
Paid-in capital	455,219
Hyperinflation effect – IAS 29	722,529
Subscribed Share capital	1,177,748
Share premium	621,680
Cash flow hedge reserve	(33,407)
Reserve on financial assets at fair value through other comprehensive income	(10,389)
Revaluation reserve on property and equipment	14,122
Other reserves	365,616
- Statutory general banking risks	115,785
- Statutory legal reserve	91,044
- Effect of hyperinflation – IAS 29	19,064
- Actuary profit/loss	(833)
- Other reserves	140,556
Retained earnings	3,122,143
Net profit for the period	639,306
Total equity of the Bank	5,896,819

At 31 December 2021 the paid-in capital of the Bank was RON 455,219,478.30, split into 48,948,331 shares at RON 9.3 per value each. The structure of the Bank's shareholders as at 31 December 2021 is the following:

Shareholder	Shares' number	Value (RON)	%
UniCredit S,p,A,	48,277,621	448,981,875.30	98.6298
Romanian Individuals	626,053	5,822,292.90	1.2790
Romanian Legal Entities	21,606	200,935.80	0.0441
Foreign Individuals	15,711	146,112.30	0.0321
Foreign Legal Entities	7,340	68,262.00	0.0150
TOTAL	48,948,331	455,219,478.30	100.0000

4.2. Profit distribution

The net profit of the Bank for the financial year ended at 31 December 2021, in amount of RON 639,306,413.70 will be distributed according to the law. The Supervisory Board proposes to the General Meeting of Shareholders the distribution of 2021 net profit as follows:

Bank	2021
Reserve related to the reinvested profit of the year 2021*	32,452,104
Dividend distribution	583,928,747
Reinvestment of the remaining net profit	22,925,562
Total	639,306,414

^{*} According to article 22 of Law 227/2015, the amounts are exempt from the payment of corporate income tax.

5. Forecast related to the future macroeconomic environment

The Romanian economy grew by 6.4% in 2021, fully recovering the contraction of 3.9% in 2020 caused by the Covid-19 pandemic. Although economic activity continued to be shaped by the coexistence with the virus, private consumption provided a strong boost to growth, supported by the release of pent-up demand with the easing of restrictions, falling savings rates, a 7% increase in the average wage and a rebound in consumer lending. At the same time, public investment remained strong, although private investment in exporting sectors, especially car manufacturing, was delayed due to the persistence of supply-chain bottlenecks. Among the sectors that performed well in 2021, we can mention the retail sector which benefitted from the strong consumption, the IT sector which grew double-digit and agriculture, which had a very good performance, supported by good weather conditions.

In 2022 the Group expects the economy to advance by 3.7% supported by private consumption. Public investment could fall short of the planned 7% of GDP due to smaller-than-planned outlays from the budget. The Group expects building projects to grow at a slower pace amid tightening financial conditions, with logistics and industrial buildings performing best. Private consumption could slow once pent-up demand is exhausted, probably in 1H22. Thereafter, labor-market conditions will be unfavorable for a fast rise in real income and pensions will increase less than living costs in 2022.

The budget deficit was around 8.3% of GDP in 2021, tempering from 9.2% in 2020 (both according to ESA standards), helped by a recovery of some of the forgone revenues during the pandemic, a lower need for anti-pandemic support and the recovery of economic activity. The level was in line with official forecasts and commitments. Thus, the public debt ended the year around 50% of GDP and could peak below 55% if Romania will respect its fiscal commitments in the following years. This level of public debt is lower than the post-COVID median for BBB-rated countries, preserving Romania's investment grade rating.

The annual inflation rate had a pronounced ascending path in 2021, as several supply-side shocks materialized at the global level, coupled with the liberalization of the electricity market for Romanian household consumers. The most important global pressures came from international oil, commodity and energy prices and high transport prices, along with shortages of raw materials and intermediate goods. In this context, the inflation rate reached 8.2% at the end of the year, sharply up from 2.1% at the end of 2020 and the Group expects a return within the 1.5%-3.5% target range only at the end of 2023. Food-price inflation accelerated to 6.7%yoy at the end of 2021 and is likely to rise at a rapid pace at least in 1H22 due to pricey fuels and energy. Commodity traders report that wholesale prices were 2-2.5 times higher in 2021 than in 2020, despite the better harvest.

After one last key rate cut in January 2021 to 1.25% as support during the crisis generated by the COVID-19 pandemic, the NBR joined the global trend to fight against the rapidly rising inflation and started to tighten monetary policy, at first through tight liquidity management as of June and subsequently by hiking the key rate as of October and adjusting the facility corridor. Thus, at the end of 2021, the NBR hiked the key rate

by 0.5 percentage points (pp) to 1.75% and increased the facility corridor around the key rate by 0.25pp to ± 0.75 pp, thus delivering an increase of the credit facility rate by 0.75pp. The Group expects additional monetary tightening during 2022 in line with the global trends, up to a policy rate of 3% which would bring Romania in line with its regional peers and would compensate for the slower fiscal adjustment in 2022. A corridor of ± 1 pp is likely to be associated to the key rate of 3%. In this context, an upward trajectory is anticipated for the interbank interest rates (ROBOR), the NBR managing liquidity to keep ROBOR rates close to the Lombard rate (which we see peaking at 4%).

The EUR-RON exchange fluctuated inside the 4.9-5.0 interval in 2021 with constant RON depreciation pressures due to unfavorable capital flows, political tensions and fiscal worries. The Group expects the EUR-RON to move to a 5.00-5.10 range in 2022, as Romania's outstanding imbalances and risks, mainly related to the current account and the fiscal policy, argue for a continuance of the gradual depreciation of the national currency.

One short-term effect of growth that relies on consumption is a wider current account deficit, as a high share of consumption is satisfied from imports. At the same time, exports were impaired by the lower price competitiveness and the persistent global supply bottlenecks. The external shortfall was already visible in 2020 and opened further in 2021, being only partly covered by EU funds and FDI. The current account deficit reached EUR 16.6 billion in 2021, the equivalent of 6.9% of GDP. For 2022, the Group estimates a current account deficit of around EUR 17.2 billion.

Loans had a surprisingly strong dynamic during 2021 for both companies and individuals, benefiting from strong demand facilitated by the high consumption, along with the SME Invest program and other support programs for large companies. Thus, the yearly growth pace of non-governmental loans accelerated to 13.5% at the end of 2021 from 5.5% at the end of 2020 mainly due to the strong increase by 18% in local currency lending. Thus, the share of RON-denominated loans increased to 71.7% in December 2021 from 69.5% in December 2020. On the deposits' side, the total savings of the residents increased by 13.4%yoy, as both the private individuals and companies registered significant increases. Although deposits continued to grow at a fast pace, it was slower than the one of loans, reflecting the improved sentiment and lower need for saving in light of the better pandemic situation.

The moratorium was available at the banking system level until March 2021 and along with the individual solutions found by banks for customers it was successful in preventing a rise in the NPL ratio, in spite of the expectations at the beginning of the pandemic crisis. This was also valid once the clients resumed the ordinary repayment schedules, with the NPL ratio down to 3.52% in December 2021 from 3.83% in December 2020.

6. Research and development activity

The research and development activity of UniCredit Bank Group, including the know-how received from UniCredit Spa Group, was mainly directed to improvement of efficiency and productivity of:

- Products and services offered to customers;
- Risks management systems;
- Internal control systems;
- Financial accounting systems;
- Management information system;
- IT systems;
- Human resources management programs;
- Decision making systems.

7. Risk Management

The UniCredit Bank Group developed a solid risk culture at all Bank's levels, business lines and subsidiaries. UniCredit Bank established a comprehensive and independent risk management function under direct supervision of the management body, having personnel with relevant experience, adequate to the Bank's risk appetite, and able to play a significant role in the processes of identification, measurement and assessment of risks.

Within the risk management processes, the Internal Capital Adequacy Assessment Process ("ICAAP") has an important role being focused on the development and maintenance of sound internal procedures and systems which allow the evaluation of the bank capital adequacy, respectively, ensuring the balance between the assumed risks and the available capital. ICAAP is an integral part of management and decision-making processes.

The risk management framework is clearly and transparently transposed in internal norms, procedures, manuals and codes of conduct, distinctively mentioning the standards applicable for all employees and those applicable only to specific categories of employees.

The strategic objectives on significant risk management are achieved through the following:

- Definition and setting of basic principles and respective limits regarding risk management;
- An organizational structure specialized and with focus on risk management;
- Specific strategies and techniques for risk measuring and monitoring.

Based on the internal analysis performed with the Holding guidance, UniCredit Bank S.A. identified the following significant risks:

- 1. Credit risk
- 2. Market risk and Interest Rate Risk in the Banking Book (IRRBB)
- 3. Liquidity risk
- 4. Operational risk
- 5. Reputational risk
- 6. Business risk
- 7. Real estate risk
- 8. Strategic risk
- 9. Risk of excessive leverage.
- 10. Inter-concentration risk

Other risks considered to have major impact on the bank patrimony are the risks associated with outsourcing activities.

The final responsibility for risks assessment belongs exclusively to the Bank, that critically assesses its risks without relying solely on external valuations.

The strategy and the significant risk management policies, established at the Bank level, are reviewed periodically.

Unicredit Bank S.A. has implemented a well-defined and documented reporting framework, including regular and transparent reporting mechanisms, so that the management body and all relevant units within the institution benefit on time by accurate and concise reports, through risk management advisory committees, established by the Bank.

The reports to be submitted to the management body and to the relevant units, and other relevant information related to the identification, measurement or evaluation and monitoring of risks are summarized in the implemented reporting framework.

Unicredit Bank S.A. defines periodically the risk appetite, respectively the level of risk that UniCredit Bank S.A. is prepared to accept in pursuit of its strategic objectives and business plan, taking into account the interest of its customers (e.g. depositors, policyholders) and shareholders as well as capital and other requirements.

The Management body reviews and approves the risk appetite on a yearly basis to ensure its consistency with the UniCredit Group's Strategy, business environment and stakeholder requirements, as defined in the budget process.

Unicredit Bank S.A. regularly monitors the actual risk profile and examines it in relation to the credit institution's strategic objectives and tolerance / risk appetite for assessing the effectiveness of the risk management framework. Evaluation and monitoring of the risk profile is done through indicators established within risk appetite.

7.1. Credit risk

UniCredit Bank Group is exposed to credit risk representing the risk of negative impact on revenues generated by debtors not fulfilling the contractual obligations of loans granted on short, medium or long run.

UniCredit Bank Group manages this risk through a set of comprehensive measures, both at transaction and debtor, and at global level, related to:

- Identifying, measurement and adequately management both of credit risk in general, and sub-categories of credit risk in particular;
- Adequate credit risk management by applying risk mitigation techniques and by optimizing risk-weighted assets;
- Periodically monitoring of credit products in order to identify high-risk products and take specific measures to reduce the risk;
- Monitoring, based on its polices and processes of the counterparties risk profiles to which the Bank grants credits, and any other factor that can trigger the default, including the foreign currency risk for unhedged borrowers.
- Set up of the flow of expected credit loss (ECL) under IFRS9 (credit risk provisions) in UniCredit Bank in accordance with the legislation in force on international financial reporting standards and in conjunction with the provisions contained in the policies of UniCredit Bank Group;
- Capital allocation for credit risk unexpected losses in accordance with the regulatory and UniCredit Bank Group regulations;
- Regular monitoring of the credit risk profile of the Bank in order to ensure framing the specific indicators for measuring credit risk within the limits established in risk appetite framework.

7.2. Market risk and Interest risk

UniCredit Bank S.A faces interest rate risk that could be a result of exposure to unfavorable fluctuations on the market. The change of the interest rates on the market directly influences the income and expenses related to the financial assets and liabilities bearing variable interests, as well as the effective value of those bearing fixed interest rate.

For the financial receivables and financial liabilities in RON, UniCredit Bank S.A. aims to correlate the current interest rates on the market and to obtain a positive interest margin.

For the financial assets and liabilities denominated in other currencies than RON, Unicredit Bank S.A. and its subsidiaries aim to maintain a positive net position. Most of the interest-earning assets and interest-bearing liabilities in foreign currencies have variable interest rates which could be exchanged at the Bank initiative or that are related to a reference variable interest rate on the inter-banking market.

Unicredit Bank S.A. monitors the exposure to interest rate risk by using a system of indicators and associated limits: duration gap, basis point value, VaR component for the

interest rate risk in the banking book, net interest income sensitivity and economic value sensitivity. The two indicators: net interest income sensitivity and economic value sensitivity are included in the Bank's risk appetite.

7.3. Liquidity risk

The liquidity risk is the probability of the bank falling short of its due payments resulting from its contractual relations with clients and third parties. Under normal conditions of market functioning, the liquidity risk may materialize also through the need for the bank to pay a premium over market rates to be able to access liquidity. Among the main potential generators of liquidity risk, the Bank distinguishes between liquidity mismatch risk/refinancing risk; liquidity contingency risk; market liquidity risk.

Management of liquidity risk

In line with the UniCredit Bank Group's liquidity framework, the main goal of the overall liquidity management is to keep the liquidity exposure at such a level that UniCredit Bank S.A is able to honor its payment obligations on an on-going basis, but also during a crisis without jeopardizing its franchise value or its brand's name.

Hence, two main operating models for the liquidity management are defined: going concern liquidity management and the contingent liquidity management.

From a liquidity risk governance perspective, the Bank has two layers of governance bodies: managing bodies acting as strategic decision taking functions and operational units acting as operative liquidity management functions, i.e. Finance, Financial Risk, and Markets – Treasury respectively.

In accordance with the strategic goal of self-sufficient funding, the Bank's liquidity and funding strategy is centered on:

- encouraging sticky client deposits;
- development of strategic funding through own bonds issues;

The liquidity cost/benefit allocation is an important part of the liquidity management framework. Liquidity is a scarce resource and accordingly a proper management of costs and benefits is essential in order to support sound and sustainable business models. Therefore, the Bank has put in place a proper mechanism for internal funds transfer pricing.

Exposure to liquidity risk

Key indicators used by UniCredit Bank S.A. for measuring liquidity risk are:

- the daily short-term liquidity report, through which cash inflows and outflows mainly coming from inter-bank transactions are monitored;
- the structural liquidity ratios/gaps, used to assess the proportion of medium-long term assets sustained with stable funding;
- regulatory indicators: UniCredit Bank S.A has to comply with the limits imposed by National Bank of Romania, such as the liquidity indicator calculated according to NBR Regulation no. 25/2011 and the, Liquidity coverage ratio; calculated according

with to the provisions of Regulation (EU) 575/2013, as amended by Regulation (EU) no. 61/2015.

 other key indicators for the management of liquidity and funding needs used to assess, the concentration of funding and the way in which loans to customers are sustained by commercial funds

UniCredit Bank S.A. sets the limit and triggers levels for the main indicators used to measure the liquidity risk and in case a breach is observed or anticipated, specific requested actions are taken for correcting the structure of the asset and liability mix of UniCredit Bank S.A.

Regular stress testing assessments are performed in order to evaluate the liquidity position of UniCredit Bank S.A. In case of a deteriorating position, liquidity stress tests are one of the main metrics in order to support management's decisions before and also during stress situations. In particular, liquidity stress test results are useful in order assess the "right" sizing and composition of a liquidity buffer on a regular basis. As such, liquidity stress testing serves as an essential tool of assessment of the liquidity risk in an on-going basis, rather than in a crisis situation only.

7.4. Operational risk

Operational risk means the risk of loss resulting either from the use pf inadequate or failed internal processes, people and systems or from external events. Operational risk includes legal risk, but excludes strategic and reputational risk.

Legal risk is the risk of losses as a result of fines, penalties and sanctions for which the credit institution is liable due to failure to apply or deficiently applying legal or contractual provisions, as well as due to the fact that contractual rights and obligations of the bank and / or counterparty are not appropriately provided.

The operational risk management framework within UniCredit Bank S.A. is well structured and involves relevant factors in promoting a culture favorable to communication, management and control of operational risk. The framework is supported by the existence of an independent function dedicated to operational risk, by a structure of relevant committees and by a system of reporting operational risk to the Management of the Bank.

The operational risk management system is integrated into the internal processes defined for the management of significant risks. The main tools used for identification, assessment, monitoring, mitigation, reporting of operational risk, are: loss data collection and analysis, risk indicators monitoring, scenario analysis, Permanent Workgroup analyses, evaluations of processes and activities from the perspective of operational risk, mitigation actions definition (independently or as part of the previously mentioned tools), management and Group reporting. Moreover, products, projects and internal regulations are analyzed before approval and feedback is provided by all relevant areas including Legal, Compliance, Operational and Reputational Risk.

7.5. Compliance risk

Within a complex legal framework, UniCredit Bank Group is subject also to compliance risk, defined as the actual or future risk to impact the profits and capital, which may lead to fines, claims and/or cancellation of contracts or which may affect the reputation of a credit institution, as a result of breaching or non-compliance with its own rules and standards, agreements, recommended practices or ethical standards.

In order to meet the legal requirements compliance function, supported Management Board to manage the conformity risk. It also gives support to identify, evaluate, monitor and report the compliance risk associated to different activities, including consultancy regarding compliance with legal internal and UniCredit SPA requirements.

7.6. Reputational Risk

Reputational risk is the current or prospective risk to earnings and capital arising from adverse perception of the image of the Bank on the part of customers, counterparties, shareholders/investors, regulators or employees (stakeholders). In particular, it is the risk arising from negative perception on the part of customers, counterparties, shareholders, investors, debt-holders, market analysts, other relevant parties (such as civil society - NGOs, media, etc) or regulators that can adversely affect the ability to maintain existing, or establish new, business relationships and continued access to sources of funding. Reputational risk triggered by business relationships with clients / partners or transactions connected with reputational risk sensitive sectors.

UniCredit Bank S.A has implemented a series of policies, processes, methods, specific indicators and systems for controlling the reputational risk, in order to evaluate, monitor, reduce and report periodically to relevant bodies.

For reputational risk transactions in the lending activity identified under the scope of specific reputational risk policies or which by their nature involves reputational risk (weapons/defense industry, nuclear energy, water infrastructure (dam), mining, coal fired power, etc.), the working flow established in specific procedure is followed, also including reputational risk opinion issued by Operational & Reputational Risk Dept., local approval by the competent approval level for reputational risk according to regulations in force, obtaining non-binding opinion (NBO) from Group (if the case).

7.7. Business Risk

Business risk is defined as adverse, unexpected changes in business volume and/or margins that are not due to credit, market and operational risks. It can lead to serious losses in earnings, thereby diminishing the market value of a company.

Business risk can result above all from a serious deterioration in the market environment, changes in the competitive situation or customer behavior, but may also result from changes in the legal framework.

7.8. Real Estate Risk

Real Estate Risk is defined as potential losses due to fluctuations in the market value of the real estate investment portfolio held by the Group's/ UniCredit Bank's.

7.9 Strategic Risk

The strategic risk is the risk of suffering potential losses due to decisions or radical changes in the business environment, improper implementation of decisions, lack of responsiveness to changes in the business environment, with negative impact on the risk profile and consequently on capital, earnings as well as the overall direction and scope of a bank on the long run.

7.10 Risk of Excessive Leverage

Risk of excessive leverage represents the risk resulting from the Bank's vulnerability due to leverage or contingent leverage that may require unintended corrective measures to its business plan, including distressed selling of assets which might result in losses or in valuation adjustments to its remaining assets.

7.11 Inter-concentration Risk

Within the Bank, the following approaches relating to concentration risk are applicable

- *Intra-concentration risk* is considered in the risk management processes for each significant risk
- The risk of inter-concentration is considered both in the risk management processes for individual risks and integrated when performing stress testing and evaluation of capital adequacy

8. Corporate Governance

UniCredit Bank Group is responsible for the existence of a rigorous management framework designed to include at least the following aspects:

- organizational structure and organization;
- business model and related strategy;
- the Bank's management, respectively: attributions and responsibilities, its composition and functioning, including the establishment, composition, procedures and responsibilities of the committees of the Bank's management in its supervisory function;
- the culture regarding the risks and the conduct in carrying out the activity;
- internal control and related mechanisms, respectively: the risk management framework and internal control functions, the policy of approving new products and significant changes to existing products, processes and systems;
- managing the continuity of the activity;
- transparency requirements.

UniCredit Bank S.A. has a comprehensive range of internal regulations regarding management of the business.

8.1. UniCredit Bank's corporate governance

Corporate governance statement

UniCredit Bank S.A., as a two tier governed bank, operates in a corporate governance framework that respects all the legal and regulatory requirements of the Romanian legal framework, UniCredit Bank Group rules, and the best international practices in the field.

Corporate governance of the bank is the set of rules and processes that establish the relationship between shareholders, management, clients, employees, suppliers and other parties involved in defining the bank's objectives, how they are met, and monitoring the performance of the bank. This highlights the efficiency of management systems, namely the role of the Supervisory Board and the Management Board, the responsibilities and remuneration of the members of these structures, the credibility of the financial statements and the efficiency of the control functions.

The governance principles are defined in the:

- Constitutive Act;
- Internal functioning and organization regulation of the bank;
- The Bank's management framework (CAR);
- Management Board regulation (Annex to CAR);
- Supervisory Board regulation (Annex to CAR);
- Regulations of the Committees subordinated to the Supervisory Board (Annexes to CAR);
- Regulations of the Committees subordinated the Management Board.

The sections below include details of the main features of internal control, risk management systems in relation to the financial reporting process, the manner in which the general meeting of shareholders or associates takes place and its key attributions, the rights of shareholders or associates and the structure and how to operate the administrative, management and supervisory bodies and their committees.

8.1.1. General Shareholders' Meeting ('GSM')

The General Shareholders' Meeting is constituted as the **supreme authority** of the Bank.

The rights, responsibilities and working methods of the GSM are established in the Constitutive Act of the Bank and they are carried out in compliance with the applicable Romanian laws and regulations.

The detailed tasks and responsibilities are set forth in the Bank's Constitutive Act.

The General Shareholders' Meeting could delegate a part of its competences to Supervisory Board and Management Board in the cases mentioned in the Constitutive Act and in compliance with the applicable laws.

The roles and responsibilities are detailed in the specific regulation/rule of procedure.

The **General Meetings of the Shareholders** shall be convened at least once a year, within maximum 5 months since the financial year end in accordance with the legal requirements, and at any time it is needed to make decisions in its area of responsibility, in accordance with the provisions of law or the Constitutive Act.

Extraordinary General Meeting of Shareholders shall be convened whenever decisions in its responsibilities must be adopted.

The Ordinary General Meeting of Shareholders shall:

- discuss, approve or modify the annual financial statements, based upon the reports
 of the Management Board, Supervisory Board and financial auditor, and shall
 approve the dividends;
- appoint and revoke the Supervisory Board members;
- appoint and revoke the financial auditor;
- establish the minimum duration of the financial audit contract following the proposal of the Supervisory Board;
- approve the remuneration of the Bank's Supervisory Board' members;
- express its opinion about the Management Board's activity;
- approve the budget of income and expenses, and the program of activity for the next financial year as established by the Management Board and after preapproval by the Supervisory Board.

The conduct of General Meetings Shareholders is in accordance with legal requirements of the applicable laws regarding capital market, with a special attention to meet the rights and obligations of the shareholders.

8.1.2. Supervisory Board

The Supervisory Board is the statutory body of the Bank responsible for supervision and control of the Bank, in supervising the exercise of powers by the Management Board and the conduct of the Bank's business activities.

The Supervisory Board shall supervise the financial and business activities of the Bank and shall control the observance of the provisions of the Constitutive Act and of any relevant legal provisions by the Bank's management bodies. The Supervisory Board shall further review the annual financial statements including the proposal for the distribution of profits, and the annual report prior to submitting them to the Ordinary General Meeting of Shareholders for approval.

The competences of the Supervisory Board are established by the Constitutive Act and the Romanian laws and regulations in force.

The Supervisory Board acted in 2021 through the Audit Committee, Remuneration Committee, Risk Administration Committee, Nomination Committee.

8.1.3. Management Board

The Management Board is the statutory body responsible for current management of the Bank.

The Management Board is the statutory body of the Bank which is responsible for the management and execution of all activities of the Bank, including monitoring and control of the business objectives of the Bank. The Management Board takes decisions on any matters of the Bank, unless such decisions are reserved to other bodies according to legal regulations or this Constitutive Act.

The Management Board manages and coordinates collectively the Bank's activity in accordance with the competences assigned by the Constitutive Act and the Rules of Procedure of the Management Board.

The members of the Management Board are appointed and/or revoked by the Supervisory Board.

The mechanism of the functioning of Management Board's meetings is described in the Rules of Procedure regarding the preparation and holding of the Management Board's meetings.

Both Supervisory Board and Management Board operate through specialized committees, whose role is to assist the management structure in specific areas.

8.1.4. Committees subordinated to Supervisory Board

Committees subordinated to Supervisory Board are:

- Audit Committee
- Remuneration Committee
- Nomination Committee
- Risk Administration Committee

8.1.4.1. Audit Committee

The Audit Committee is directly subordinated to the Supervisory Board.

The Audit Committee is a consulting body of the Supervisory Board, with specialized attributions.

The Audit Committee will be composed of 3 elected non-executive members of the Supervisory Board. The members of the Audit Committee and the Chairman will be elected by the Supervisory Board.

The roles, responsibilities and functioning mechanisms of the Audit Committee are detailed in the Audit Committee Regulation/rule of procedure.

8.1.4.2. Remuneration Committee

The Remuneration Committee is directly subordinated to the Supervisory Board.

The Remuneration Committee is set up to:

- determine the compensation (fixed and variable part) to be paid to each of the Bank's Management Board members, as well as Heads of Audit, Compliance and Risk Management;
- approve the terms and conditions of the management contracts to be concluded between the Bank and the members of the Management Board;
- approve the goals of the Management Body and Head of Audit, Compliance and Risk Management.

The remuneration Committee is formed of 3 (three) members selected from the Supervisory Board members. The Chairman of the Remuneration Committee is appointed by the Supervisory Board. The Remuneration Committee members shall be appointed for the period of three years, reappointments being allowed.

The roles and responsibilities and functioning mechanisms of the Remuneration Committee are detailed in the Remuneration Committee Rules of Procedure.

8.1.4.3. Nomination Committee

The Nomination Committee is a permanent committee established by the Supervisory Board having as main duties:

- to identify and recommend to the Supervisory/Management Board, for approval, candidates to occupy the vacant seats within the management body;
- to assess the balance of knowledge, skills, diversity and experience within the management body;
- to assess on a regular basis, but at least once a year, the structure, size, composition
 and performance of the management body and to make recommendations to the
 management body with respect to any changes;
- to assess on a regular basis, but at least once a year, the knowledge, skills and experience of each member of the management body and of the management body as a whole and report to the management body accordingly;
- to decide with respect to a target concerning the representation of the male or female gender, poorly represented in the structure of the management body and draw up a policy concerning the means for increasing the number of these individuals in the structure of the management body in order to achieve the target concerned.

The nomination committee consists of minimum 3 (three) and maximum 5 (five) members selected from amongst the Supervisory Board members. The roles and responsibilities and functioning mechanisms of the Committee are detailed in the specific regulation.

8.1.4.4. Risk Management Committee

Risk Management Committee is directly subordinated to the Supervisory Board. Risk Management Committee is a permanent committee of UniCredit Bank having a consultative and support function to the Management Body.

The RMC shall be composed of minimum 3 (three) and maximum 5 (five) members among of the SB's members.

The roles, responsibilities and functioning mechanisms of the Committee are detailed in the specific regulation/rule of procedure.

8.1.5. Committees subordinated to Management Board

Committees subordinated to Management Board are:

- Risk Management Operative Committee;
- Transactional Committee, with two sessions: (i) Credit Subcommittee and (ii) Special Credit Subcommittee;
- Financial Risk Committee;
- Projects & Expenses Committee, with two sessions: (i) Project Subcommittee and (ii) Cost Subcommittee;
- Occupational Safety and Health Committee;
- Crisis Committee and working teams;
- Non-Financial Risk Committee, with two sessions: (i) ICT, Security and Cyber Risk and Subcommittee (ii) Reputational Risk. Subcommittee;

The organization, composition, functioning and attributions of these committees are described in the Organization and Functioning Regulation and in specific documents (rules of procedure).

Activities of the most important committees subordinated to the Management Board are bellow.

8.1.5.1 Risk Management Operative Committee

Risk Management Operative Committee has a consultative role, its mission being to analyze the aspects regarding the risks (including risk of conduct and risk of fraud), other than those subject to the responsibilities of other committees and to issue consultative decisions, opinions and recommendations to the Management Board in connection with the analysed aspects, including in connection with the outsourcing process of some activities of the Bank and the management of the non-performing exposures' portfolio.

8.1.5.2 Transactional Committee, with two sessions: (i) Credit Subcommittee and (ii) Special Credit Subcommittee

Transactional Committee has a decision-making role and is the main approval authority in relation to individual credit exposures / credit lending transactions, based on the delegated powers based on the delegated authorities of the Directorate, within the limits established by it, in with respect to all segments of their bank customers, its main mission being organized in order to analyse, approve, recommend, approve and / or reject applications for loan applications and related Memoirs for changes to previously approved transactions, including attributions related to:

Validation of clients' transfer to Restructuring and Workout Departments;

- Arbitration in cases of disagreements between different departments/ organizational structures related with the transfer of a customer to / from Restructuring / Workout Department (according to specific procedures);
- Validation of clients' transfer from Restructuring or Workout classification to Performing classification;
- Approval of credit risk provisions and write-offs for restructuring and workout clients/exposures.

Transactional Committee meets in two sessions:

- Credit Sub-Committee (for performing exposures)
- Special Credit Sub-Committee (for non performing exposures).

and is structured on several levels of decision, regulated in the Rules of Procedure of the Committee.

8.1.5.3 Financial Risk Committee

The Financial Risk Committee has a consultative or decision-making role, depending on the aspects that form the object of its analysis and based on the competence delegated by the Management Board, its mission being to:

- ensure the adequate administration of the bank balance sheet, in a proactive manner
- to monitor the financial risk position in order to optimize the bank's profit within the approved risk limits
- advise strategies, policies, methodologies for market risk, counterparty credit risk, liquidity risk, FX and banking book interest rate risks, fund transfer pricing, minimum margins in the customer business and setting limits accordingly
- advise the Funding Plan and Contingency Funding Plan and evaluate the impact of transactions significantly affecting the overall financial risk portfolio profile
- approve market risk limits, liquidity and interest rates, as well as new Treasury products (subject to the approval of the Management Board)
- approve the internal transfer prices, including methodological aspects, as well as the external prices of the products
- any other aspects related to Financial Risk, Treasury or Strategic Finance

8.1.5.4 Projects & Expenses Committee, with two sessions: (i) Project Subcommittee and (ii) Cost Subcommittee

Project & Expenses Committee has a consultative or decision-making role, depending on the subjects submitted for analysis according to its responsibilities and based on the competence delegated by the MB, regarding to the all projects at the Bank's level and related costs, as well as the non-HR costs (OPEX) and capital expenditure (CAPEX) of the Bank and of the UniCredit Subsidiaries.

Project & Expense Committee meets within two sessions:

 Project Sub-Committee Session (involved in issues related to the management of the bank's portfolio of projects, including the initiation and monitoring of project implementation. This CPC session will also approve project costs, according to the delegated approval powers) and;

 Cost Sub-Committee (having a decision-making role, approving OPEX costs and capital expenditures (CAPEX), according to the delegated approval powers, other than those related to projects, while ensuring operational monitoring, estimation and optimization of OPEX and CAPEX costs, both for the Bank but and for its subsidiaries).

8.1.5.5. Crisis Committee and working teams

The Crisis Committee has a decision-making role, based on the competence delegated by the MB, both the Crisis Committee and the related work teams being established by decision of the MB, their mission being to coordinate and ensure operational support in crisis situations. adopt the necessary operational decisions.

8.1.5.6 Non-Financial Risk Committee, with two sessions: (i) ICT, Security and Cyber Risk and Subcommittee (ii) Reputational Risk. Subcommittee

NFRC has an advisory role, with the possibility to issue opinions, as appropriate, on major incidents affecting ICT and information security services, as well as on the reputational risks associated with lending or non-lending cases / initiatives / transactions.

NFRC meets within two sessions:

- NFRC ICT, Security, Cyber Risk Sub-Committee involved in the analysis of major incidents affecting ICT services in the reference area, as well as those with potential major impact, in order to identify and take corrective action to effectively resolve ongoing incidents and to prevent new incidents and, and to monitor information security management in all areas defined by internal regulations and group policies),
- NFRC Reputational Risk Sub-Committee having the role of analyzing and issuing of opinions in relation to the reputational risk associated with credit cases / initiatives / transactions, as well as for non-credit activities and it is involved with priority, before any other committee / other official decision. For the lending activity, the opinion issued within this sub-committee is followed by the decision on reputational risk, the analysis of the lending opportunity and the final lending decision, according to the established decision-making powers. For transactions other than lending, the opinion of this sub-committee is requested before the analysis and approval of the respective transaction.

8.1.6 Internal Control

The UniCredit Bank's internal control is based on:

- the existence of the Internal Control framework
- the existence of the independent internal control function.

In the internal control functions, which must be independent, are included:

- risk management function, being composed by risk control function on each business line;
- compliance function and

internal audit function.

The internal control framework is adapted at individual level to the specifics of the activity, to the complexity and to the related risks, taking into account the organization of the UCB Group.

Internal control afferent framework represent the framework that ensure the development effective and efficient operations, prudent development of the activity, identification, measurement and mitigation of risks, credibility of financial and non-financial information reported internally and externally, sound administrative and accounting procedures, compliance with the applicable legal framework, including supervisory requirements, as well as the credit institution's internal policies, processes, rules and decisions.

The internal control framework covers all structures of the Bank as a whole, including the activities of all operational units, support and control functions.

Internal control functions submit periodically to the Bank's management, official reports on the major deficiencies identified. This reports include, for any new major deficiency identified, the relevant risks involved, an impact assessment, recommendations and remedial measures to be taken.

8.2. Corporate Governance UniCredit Bank's subsidiaries (UCFIN and UCLC)

UniCredit Bank S.A., as a parent credit institution, takes into account and balances the interests of all its subsidiaries and analyses the way in which those interests concur to the common objective and interests of the whole UniCredit Bank Group, on long term.

8.2.1. UniCredit Consumer Financing IFN SA

Committees subordinated to Supervisory Board are:

- Audit Committee;
- Risk Management Committee.

Committees subordinated to Management Board are:

- Permanent Working Group for Operational Risk Management;
- Inventory Committee;
- Credit Committee:
- Disciplinary Committee;
- Prioritization (Project) Committee;
- Labor Security and Health Committee;
- Business Continuity & Crisis Management Crisis Committee;
- Price and Product Committee;
- Managerial Committee for Unacceptable Behavior Reporting;
- Professional Evaluation Committee.

8.2.2. UniCredit Leasing Corporation

Committees subordinated to Supervisory Board are:

- Audit Committee;
- Risk Management Committee.

Committees subordinated to Management Board are:

- Credit Committee;
- Special Credit Committee;
- Security and Health Committee;
- Business Continuity & Crisis Management Crisis Committee;
- Disciplinary Committee;
- Anti-Fraud Committee;
- Permanent Working Group for Operational Risk Management;
- Reputational Risk Committee;
- Remarketing and Asset Management Committee;
- Unacceptable Conduct Reporting Management Committee.

9. Non-financial declaration

In this chapter the Group presents information on the development, performance and position of the UniCredit Bank Group and its impact on aspects related to environment protection, social and personnel, human rights, the fight against corruption and bribery.

9.1. Short description of business strategy

In its activity, the Bank continues to actively target the following areas:

- Profitability: revenues, net profit and ROAC (Return on Allocated Capital), through an adequate mix of business actions;
- Customers: net active customer growth and customer experience;
- Cost discipline: continuous attention to efficiency, simplification and digitization; being even more disciplined with respect to cost management is crucial for the sustainability of our current business model;
- Risk discipline: constant focus on risk management and mitigation of high risk exposures;
- Maintain strong capital position and improve funding self-sufficiency, by achievement of a well-diversified commercial base;
- Compliance and compliance culture, as a prerequisite to maintain high reputation;
- Our People, on which the Bank keeps investing, also by ensuring continuous trainings and career growth opportunities.

9.2. Protection of the environment

The UniCredit Bank Group is compliant with the applicable legal framework regarding the environmental protection and is concerned to decrease the impact of its operational activities on environment.

9.3. Social and HR activity

Learning & Development

Throughout 2021, various actions were implemented in line with HR strategy:

- Off-site Management Boards: performed online
- Seniority Gifts: We gladly celebrated loyalty of 440 colleagues that reached 5, 10, 15, 20 and 25 years in the Group;
- 4U Concept: fairs, discounts, blood donation campaigns, sports & Our Kids, Our future a traditional concept that bring work-life to life through multiple initiatives:
- In addition to the 4U concept and the initiatives presented, this year Unicredit Bank continued to focus on helping colleagues manage the new hybrid reality of remote work;
- WeMatter Program with the purpose of bringing topics related to wellbeing g& emotional support. There were 7 live webinars which have gathered approximately 1.500 participants:
- Boost Your Future: in 2021 we continued with the third edition of the Boost Your Future program for 90 colleagues identified as "talents";
- Middle Management Program: maximizing the role of our managers in implementing the bank's strategy and increasing management skills by developing the managerial skills;
- Sales Branch Managers Program (Retail & Corporate): program launched in November for Retail and Corporate Branch Managers (approx. 160 colleagues) with the direct involvement of Regional Retail and Corporate Managers (20 colleagues) to define the concept and align it the current business strategy.
- Customer experience for Retail Network: Supporting employees in our branches to create memorable experiences for all customers in daily interactions, increasing customer relationship skills. Pilot program launched in September for Universal Tellers & Relationship Managers (approx. 120 colleagues).
- Trainers Community: Trainers in the community delivered courses on Time Management, Rediscover the Value of Feedback, Emotional Intelligence, Public Speaking and First Time Manager to approximately 280 colleagues. In addition, this year we focused on expanding the actual number of internal trainers and developing a new course "Public Speaking";
- Growth Program for the Retail Network: periodically refreshing technical skills for colleagues in the retail network, focusing on product and service updates,



procedural changes, key KYC and anti-fraud issues and using of technical applications;

- Onboarding program for the Retail Network: updating the program in terms of the technical topics included in the agenda and the delivery method (we encourage participants to work from home during the sessions);
- Retail Branch Manager Onboarding: A structured integration process that consists in a week of interactions with headquarters experts to ensure the full technical and business integration of the new Retail Branch Managers;
- Financial education: 7 webinars on Financial Education open for participation to all colleagues. The actual number of participants was about 600 colleagues;
- Other specific trainings for colleagues in the Retail and Corporate network: Customer Care, Inside Sales, Risk Academy, Esign, Customer Profiling, Influencing without authority, MIFID etc;
- Performance management process where we continued with: the calibration sessions to the management in all LEs. It was our way to make sure that we have a common approach when evaluating all colleagues;
- Bonus allocation methodology: clear and consistent principles, unified across all legal entities;
- Salary review process: based on predefined criteria we run a full review of the salaries. In June 2021 35% of population got a salary increase;
- Closer to the academic environment. In 2021, UCB continued to improve relationship with universities and student associations across the country.

Integrity and Corporate Social Responsibility

Along the 20 years of activity in supporting communities, UniCredit Bank S.A. supported some of the most important financial and entrepreneurship educational projects, social initiatives and cultural development events at national level. The Bank carries out projects that set a bridge between the business environment and the communities, meeting the company's strategic needs and the needs of the community at the same time.

In 2021, UniCredit Bank S.A. continued all its traditional projects and stayed with its partners when times were difficult for them, and it specifically engaged in steps to relaunch the economy by supporting entrepreneurs in various projects. Furthermore, the bank acted quickly and responsibly from the onset of the crisis, and encouraged all its subsidiaries to join the measures taken at Group level.. All this time, people's health was the main focus, and all decisions were made with this priority in mind, whether it was about colleagues, customers, partners or the general population.

Entrepreneurial & Digital Education

UniCredit Bank and its employees have supported communities and its projects developed in 2021 in the field of education such as World Vision - excellence scholarships for access to online school for 20 pupils in disadvantaged areas, so that they can complete high school and continue into higher education; Teach for Romania - the La Fata Locului podcast and the



Leadership Digital Academy, which trains future teachers; Future Artistic Requirements - educational platform for pupils and students who want to discover new media art as their future profession; Societatea Omului Sanatos - the Habits series of conferences for physical and emotional health; Future Talks - conferences on what the future we are living in looks like; Techsylvania - online conference on IT, fintech and digital; Decat o Revista - online educational programmes, DoR Live; EIDOS Talks - a series of online talks about journalism professional deontology, its role in the society and democracy; Recorder - the content platform that brings to light some of the sore points of the country we live in; Brand Minds - the global conference which adapted to online master-classes during the pandemic; Brio Olimpiada Digitala Matematica – digital classes and testing for scolars in the field of mathematics.

Also starting in 2021, UniCredit Bank S.A. joined the Horeca Business Accelerator programme, a community of businesspeople discussing and configuring new food & drinks concepts and technologies for the hospitality industry. Approximately 120 businesspeople enrolled in the second cohort of the HoReCa Business Accelerator (2021 edition). Only nine of them were accepted in the programme and received more than 100 hours of workshops and mentoring provided by some of the most famous Romanian hospitality industry businesspeople and by top specialists in the related industries.

Cultural & Creative Communities Development

UniCredit Group has a long tradition in supporting cultural and creative communities, and holds the belief that culture is a way to promote social and economic progress and encourage dialogue on innovation, social cohesion and belonging. At a local level, the Bank was involved in supporting some of the most significant cultural events in Romania, such as: Sibiu International Theatre Festival FITS, for 18 years (where the Bank is involved in supporting the location where the famous FAUST plays - Fabrica de Cultura UniCredit); Romanian Design Week - the greatest multidisciplinary platform dedicated to creative industries supporting entrepreneurship in product design, and Diploma - the festival of the alumni of creative universities in Romania, for 9 years; RADAR New Media Art; Amural Visual Festival Brasov; Mushuroi Creative Hub & Entrepreneurial Rezidencies Cluj-Napoca; Faber Timisoara Building Community & Entrereuneurial Residencies; Jazz TM Timișoara Fesival; Plai Festival; Cochilia Plaja Culturala Constanta; Romanian Creative Week & Creative Collective in lasi; World Press Photo Bucuresti, Cluj-Napoca, Timisoara; educational programmes at MARe Museum for Contemporary Art for children; Atelierele Mal Maison – residencies for artists and art galleries; Arcen Nocturnele de Poezie; Roditor entrepreneurial platform & Weekend Sessions Gradina Botanica; Teatrul Grivita 53; Sonoro Interferente scholarships; VeniceArchitecture & Art Biennial – Romanial Pavilion.

Health & Sports & Social Care

For UniCredit Bank S.A, 2021 was a continuation in supporting the projects that are vital for the communities where it operates, such as: INSMC children hospital, Elias, and Ploiesti City Hospital for acquiring medical equipment the building of the modular hospital in Bicaz, The Annual platform of Asociatia Zi de Bine with monthly social projects in the country, Merci



Charity Boutique mobile clinic for disadvantaged areas, Asociatia Invingem Autismul supporting children with autism Oameni in Alb free therapy for doctors programme Fundatia Regina Maria educational project for disadvantaged children and building of the social clinic, Brutaria Sociala Concordia d. Also in 2021 UniCredit Bank became the official partner of The Romanian Rowing Federation and The Romanian Fencing Federation, two of the of the most successful sports federations and Romania that had amazing achievements in the last Olimpic Games and also amazing results in the International Sports Competitions.

Social Impact Banking

The Social Impact Banking (SIB) programme, which is UniCredit's commitment to building a fair, more inclusive society continued in 2021, aiming to identify, finance and promote people and businesses that have a positive social impact. This approach seeks to generate economic benefits, as well as wider benefits in the society. Through SIB, projects and organisations which in general are excluded from accessing banking products and services can receive financing, as well as the financial and business expertise provided by UniCredit through educational programmes dedicated to micro businesspeople, social businesses, vulnerable or disadvantaged groups, including young people, elders and other categories at risk of social exclusion. The engagement of UniCredit employees is a significant component in carrying out the actions under the SIB, and support building valuable networks in the communities, by bringing people together to share positive experience and increase awareness of the projects.

9.4. Diversity on company boards

Size: the number of members of the Management body must be adequate to the Bank's/its subsidiaries' size and organizational complexity in order to ensure effective oversight of all their operations as concerns management and control.

Educational and professional background: the competent bodies within the Bank and its subsidiaries assess the adequacy and suitability of their Management body members based on criteria provided by local applicable legislation and also based on internal/group rules of procedure, where applicable.

In terms of professional qualifications, the members of the governing bodies must have a good reputation and knowledge, abilities and experience adequate to the operational complexity and size of the Bank/its subsidiary and they must devote sufficient time and resources to discharging their duties and must act the company's interest and consistently with the objectives of sound and prudent management.

The Management body's members are selected according to technical competence, adequate seniority, with the observance of the representativeness and independence requirements, to be able to ensure a constructive dialog within the body of the management body to which they belong; the composition of the Management body reflects in its entirety a wide range of professional experience.

Age: Management body of the Bank and of its subsidiaries contains a balanced gender mix of people with various ages, from people in their 40s to people in their 60s.

Code of conduct: Management body of the Bank/its subsidiaries promotes high professional and ethical standard. The Management body's members are required by

internal relevant policies to avoid conflicts of interests and to abstain from participating in the taking of a decision related to which they are in a situation of conflict of interests.

Gender balance: for the purpose of increasing the number of women on the management body and with the aim of reaching at least one third of the members of the boards, the Bank and its subsidiaries adopted the promotion of women in the management body as best practice within their companies, in line with the best practice within the Group.

10. Communication calendar for 2022

The Bank prepares every year a financial communication schedule, for information of their shareholders; this schedule will be published also on Bucharest Stock Market site.

The schedule for 2022 is the following:

Annual General Shareholders' Meeting (GSM) for 2021 local financial results approval	06.04.2022
Presentation of the separate and consolidated financial results for the 2021 year, on the official website of the Bank	06.04.2022
Presentation of the half-yearly report and the consolidated financial results for the first half of 2022, on the official website of the Bank	12.08.2022

11. Members of the Management Board of the Bank, UCFIN and UCLC during 2021

Members of the Management Board of the Bank, the parent company:

- Catalin Rasvan Radu, citizen, born , Executive President (CEO), Chairman of the Management Board, starting 17.04.2008;
- 2. **Tzvetanka Gueorguieva Mintcheva,** citizen, born , Executive First Vice-President (Deputy CEO), member of the Management Board, staring 19.06.2020 until 30.06.2021;
- 3. **Philipp Gamauf**, citizen, born , Executive Vice-President, member of the Management Board, starting 03.01.2018;
- 4. **Nicola Longo Dente**, citizen, born , Executive Vice-President, member of the Management Board starting 27.11.2018;
- 5. **Andrei Bratu**, citizen, born , Executive Vice-President, member of the Management Board, starting with 01.01.2019;
- 6. **Carlo Driussi**, citizen, born , Executive Vice-President, member of the Management Board starting 24.05.2019;
- 7. **Antoaneta Curteanu**, citizen, born , Executive Vice-President, member of the Management Board starting 25.11.2019.
- 8. **Diana Ciubotariu**, citizen, born , Executive Vice-President, member of the Management Board starting 03.03.2021.

- 9. **Dragos Birlog**, citizen, born , Executive Vice-President, member of the Management Board starting 15.06.2021.
- 10. **Feza Tan**, citizen, born , Executive First Vice-President, (Deputy CEO), member of the Management Board, staring 26.11.2021.

Members of the Management Board of UCFIN, the subsidiary:

- 1. **Sorin Dragulin**, citizen, President of the Management Board, starting 01.05.2021;
- 2. **Ana Maria Duţu**, citizen, member of the Management Board, starting 01.07.2018;
- 3. **Eugenia Bolboros**, Citizen, member of the Management Board, starting 01.05.2019
- 4. **Ani Cirstea**, citizen, member of the Management Board, starting 15.03.2020;
- 5. **Daniel Ghiulea**, citizen, member of the Management Board, starting 01.06.2018.

Members of the Management Board of UCLC, the subsidiary:

- 1. **Daniela Bodirca**, citizen, President of Management Board, starting 01.01.2019;
- 2. **Claudia Mocanu**, citizen, Vice-President of the Management Board, starting 01.03.2020;
- 3. **Razvan-Florin Vedel**, citizen, Vice-President of the Management Board, starting 01.06.2021;
- 4. **Loredana-Elena Nedelcu-Popescu**, citizen, Vice-President of the Management Board, starting 16.03.2020;
- 5. **Daniela Panaitescu**, citizen, Vice-President of the Management Board, starting 01.12.2016.

In their activity, the Management Board members acted in compliance with specific economic legislation in force, norms and regulations issued by National Bank of Romania, Group rules and internal rules and regulations of UniCredit Bank SA.

The Management Board members' activity had as primary goal the effective and efficient management of the Bank's patrimony in full compliance with the law and statutory regulations.

In conclusion, the main focus of the Management Board members was on:

- Strong financial standing of the UniCredit Bank Group, including solid capital base and liquidity;
- Prudent risk management, including credit, market and operational risks;
- Strict and effective internal control of activity and operations, carried out in accordance with the legal provisions in force;

- Value added of all types of businesses, geographies and operations;
- Completion of the targets set in the budget;
- Business sustainability;
- Corporate social responsibility;
- Increase the productivity and efficiently functioning organizational structure of the Bank, focused on rendering qualitative and competitive banking services and products to the clients of the Bank;
- Increased efficiency of logistical organization and infrastructure;
- Higher automation and systems development, through improvement of banking software performances, risk management and specialized applications in order to satisfy the bank's operating needs, acting accounting and legal requirements, and enhance decision making process;
- Continuous development and professional training of the bank's employees.

12. Conclusion

Although the market conditions and the local and international economic environment continued to be challenging, in 2021 UniCredit Bank Group proved to be one of the Unicredit Group's growth engines in Eastern Europe, having remarkable results.

The future development objectives will continue to focus on a more rapid growth of operations in retail, alongside with the strengthening of corporate activity. The Group continues to focus on delivering of value-added services, on risk management, profitability, productivity and strengthening of market position through higher service quality, enriching the range of products and services, as well as strict compliance with the acting laws and by-laws. Last but not least, the Group remains consistent with its mission of being close to its clients and supporting them in accomplishing the things that matter to them.

Catalin Rasvan Radu Executive President

